

Cucumber Report

Sep 29, 2023, 9:54:29 AM

Start : Sep 29, 9:54:28.559 AM

End : Sep 29, 9:54:28.822 AM

Duration : 0.263 s

Features

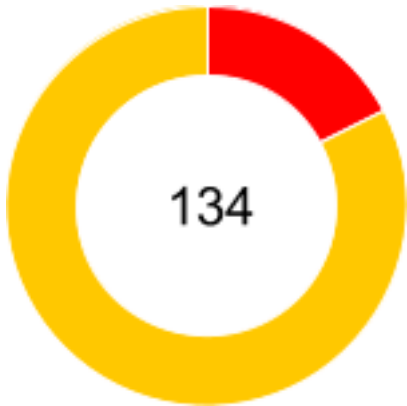
Scenarios

Steps

PASSED - 0
FAILED - 8
SKIPPED - 0

PASSED - 0
FAILED - 23
SKIPPED - 0

PASSED - 0
FAILED - 23
SKIPPED - 111

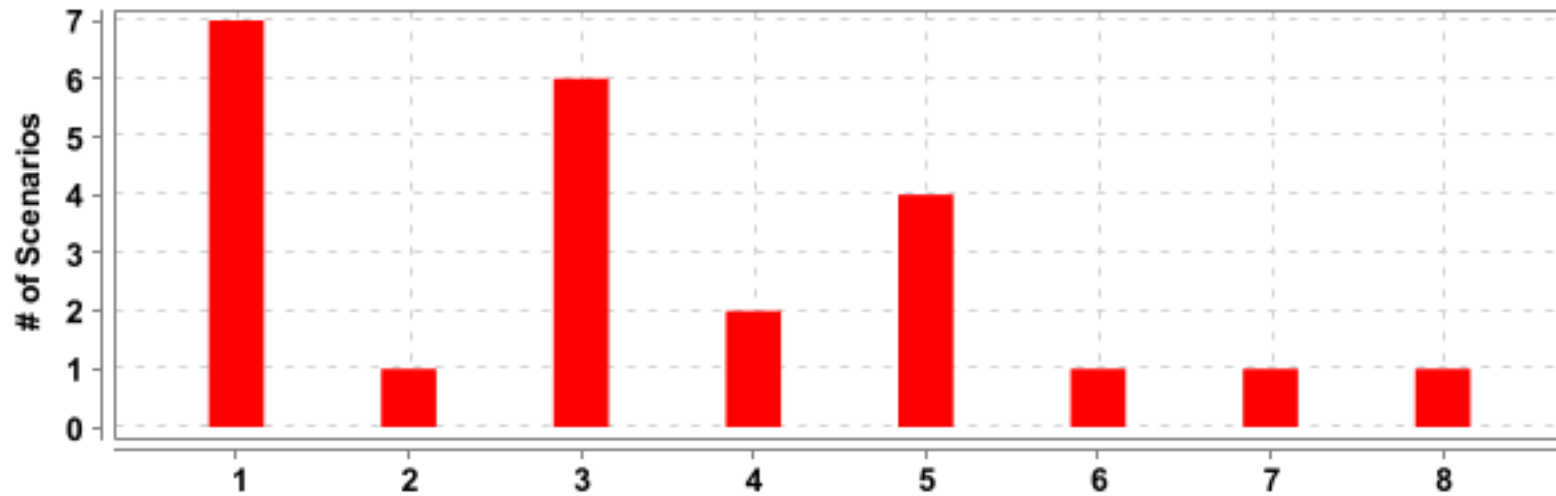


Feature		Scenario				Step			
Name	Duration	T	P	F	S	T	P	F	S
<u>Account Information</u>	0.083 s	7	0	7	0	32	0	7	25
<u>login</u>	0.001 s	1	0	1	0	2	0	1	1
<u>Marketplace verification</u>	0.054 s	6	0	6	0	39	0	6	33
<u>Checking up the Mesaaging feature</u>	0.013 s	2	0	2	0	9	0	2	7
<u>To validate the payments feature in application</u>	0.041 s	4	0	4	0	34	0	4	30
<u>Register form</u>	0.003 s	1	0	1	0	3	0	1	2
<u>check user functionalities</u>	0.006 s	1	0	1	0	6	0	1	5
<u>Validate Vouchers functionality</u>	0.002 s	1	0	1	0	9	0	1	8

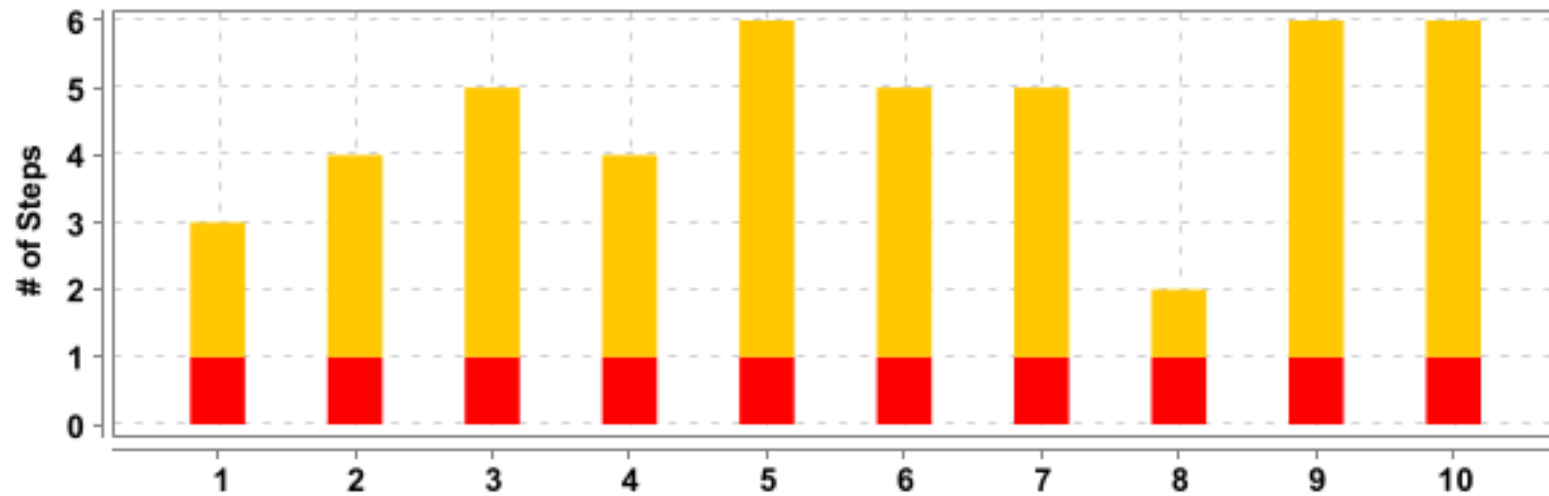
#	Feature Name	Scenario Name
1	<u>Account Information</u>	<u>Verify Successful Account Summary Display</u>
2		<u>Verify Display of Account Balance</u>
3		<u>Display of Payments History</u>
4		<u>Printing of Payments History</u>
5		<u>Searching Payments Using the Filters</u>
6		<u>Viewing the Particular Transaction from History</u>
7		<u>Printing the Particular Payment Details</u>
8	<u>login</u>	<u>validate</u>
9	<u>Marketplace verification</u>	<u>schedule advertisement</u>
10		<u>select address per advertisement</u>
11		<u>Custom search filters</u>
12		<u>category browsing</u>
13		<u>orderBy advertisement categories</u>

#	Feature Name	Scenario Name
14	<u>Marketplace verification</u>	<u>custom advertisement fields</u>
15	<u>Checking up the Mesaaging feature</u>	<u>Sending rich text message to user</u>
16		<u>Message history (inbox, sent, trash)</u>
17	<u>To validate the payments feature in application</u>	<u>User to user payments</u>
18		<u>To check the Scheduled Payments in application</u>
19		<u>Validating recurring payments functionality of application</u>
20		<u>Validating payment requests functionality of application</u>
21	<u>Register form</u>	<u>Registration form</u>
22	<u>check user functionalities</u>	<u>Update Profile</u>
23	<u>Validate Vouchers functionality</u>	<u>Buy and print voucher</u>

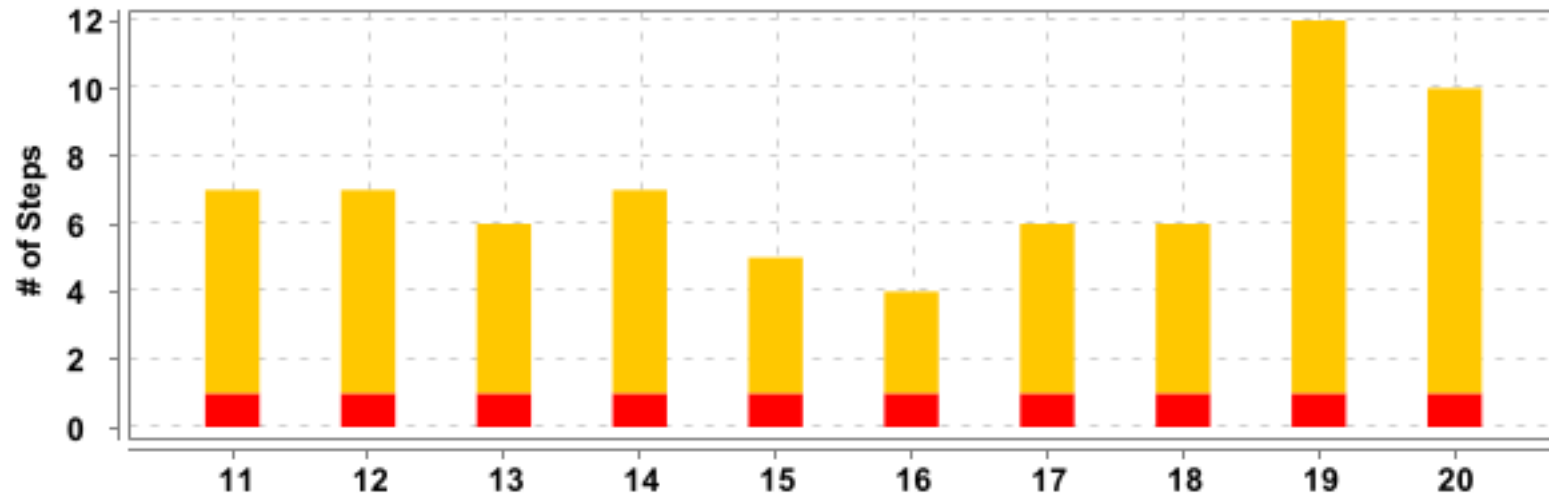
TAG	Scenario				Feature			
Name	T	P	F	S	T	P	F	S
@AccountSummary	1	0	1	0	1	0	1	0
@CurrentBalance	1	0	1	0	1	0	1	0
@PaymentHistory	1	0	1	0	1	0	1	0
@Print	1	0	1	0	1	0	1	0
@SearchPayment	1	0	1	0	1	0	1	0
@ViewPeticularPayment	1	0	1	0	1	0	1	0
@PrintPaymentDetails	1	0	1	0	1	0	1	0
@s1	2	0	2	0	2	0	2	0
@s2	2	0	2	0	2	0	2	0
@s3	1	0	1	0	1	0	1	0
@s4	1	0	1	0	1	0	1	0
@s5	1	0	1	0	1	0	1	0
@s6	1	0	1	0	1	0	1	0
@SendingMessageToUser	1	0	1	0	1	0	1	0
@MessageHistory	1	0	1	0	1	0	1	0



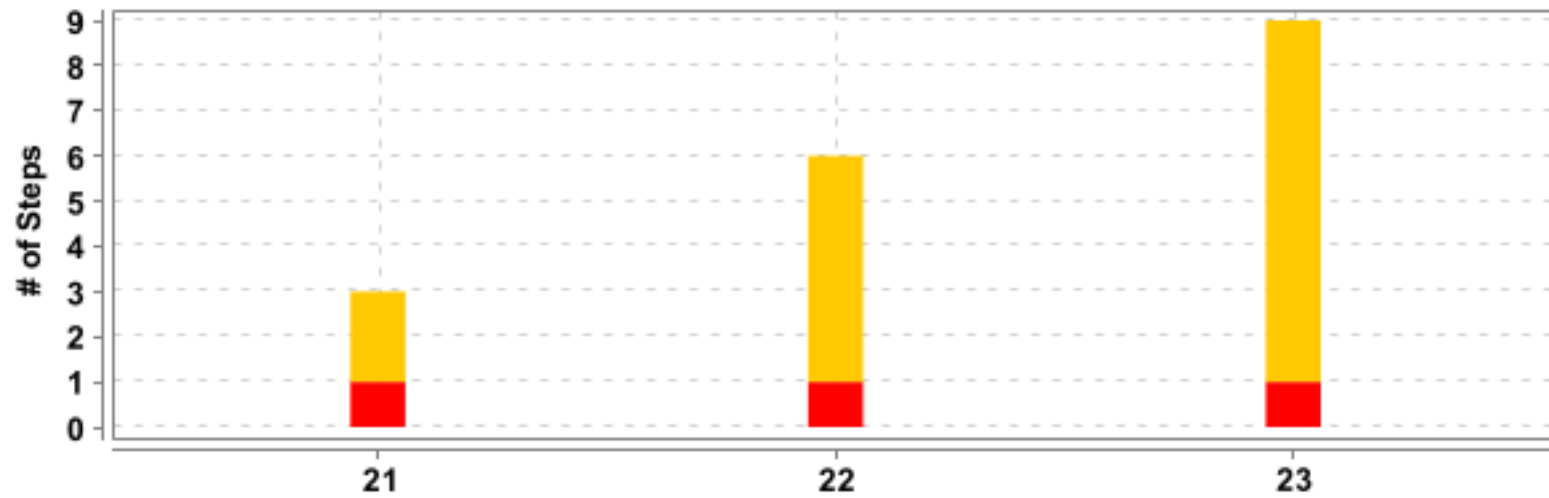
#	Feature Name	T	P	F	S	Duration
1	<u>Account Information</u>	7	0	7	0	0.083 s
2	<u>login</u>	1	0	1	0	0.001 s
3	<u>Marketplace verification</u>	6	0	6	0	0.054 s
4	<u>Checking up the Mesaaging feature</u>	2	0	2	0	0.013 s
5	<u>To validate the payments feature in application</u>	4	0	4	0	0.041 s
6	<u>Register form</u>	1	0	1	0	0.003 s
7	<u>check user functionalities</u>	1	0	1	0	0.006 s
8	<u>Validate Vouchers functionality</u>	1	0	1	0	0.002 s



#	Feature Name	Scenario Name	T	P	F	S	Duration
1	<u>Account Information</u>	<u>Verify Successful Account Summary Display</u>	3	0	1	2	0.014 s
2		<u>Verify Display of Account Balance</u>	4	0	1	3	0.002 s
3		<u>Display of Payments History</u>	5	0	1	4	0.004 s
4		<u>Printing of Payments History</u>	4	0	1	3	0.002 s
5		<u>Searching Payments Using the Filters</u>	6	0	1	5	0.003 s
6		<u>Viewing the Peticular Transaction from History</u>	5	0	1	4	0.003 s
7		<u>Printing the Peticular Payment Details</u>	5	0	1	4	0.003 s
8	<u>login</u>	<u>validate</u>	2	0	1	1	0.001 s
9	<u>Marketplace verification</u>	<u>schedule advertisement</u>	6	0	1	5	0.002 s
10		<u>select address per advertisement</u>	6	0	1	5	0.003 s


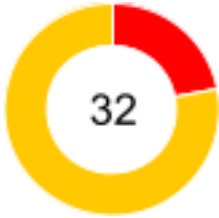


#	Feature Name	Scenario Name	T	P	F	S	Duration
11	<u>Marketplace verification</u>	<u>Custom search filters</u>	7	0	1	6	0.003 s
12		<u>category browsing</u>	7	0	1	6	0.005 s
13		<u>orderBy advertisement categories</u>	6	0	1	5	0.004 s
14		<u>custom advertisement fields</u>	7	0	1	6	0.002 s
15	<u>Checking up the Mesaaging feature</u>	<u>Sending rich text message to user</u>	5	0	1	4	0.003 s
16		<u>Message history (inbox, sent, trash)</u>	4	0	1	3	0.003 s
17	<u>To validate the payments feature in application</u>	<u>User to user payments</u>	6	0	1	5	0.002 s
18		<u>To check the Scheduled Payments in application</u>	6	0	1	5	0.005 s
19		<u>Validating recurring payments functionality of application</u>	12	0	1	11	0.006 s
20		<u>Validating payment requests functionality of application</u>	10	0	1	9	0.003 s

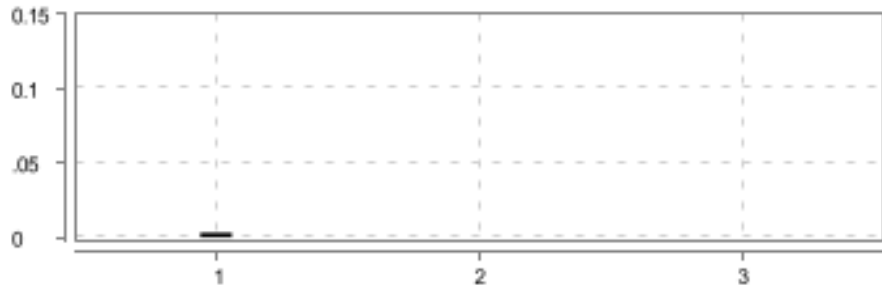
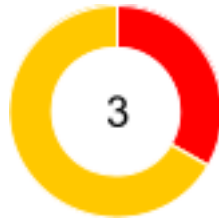


#	Feature Name	Scenario Name	T	P	F	S	Duration
21	<u>Register form</u>	<u>Registration form</u>	3	0	1	2	0.003 s
22	<u>check user functionalities</u>	<u>Update Profile</u>	6	0	1	5	0.002 s
23	<u>Validate Vouchers functionality</u>	<u>Buy and print voucher</u>	9	0	1	8	0.002 s

Account Information

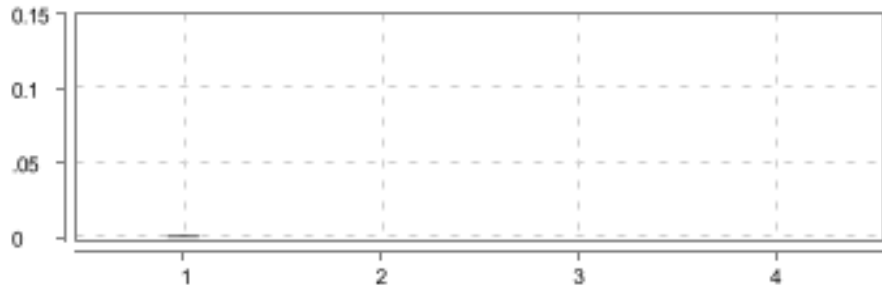

FAILED	DURATION - 0.083 s	Scenarios		Steps	
/ 9:54:28.559 AM // 9:54:28.642 AM /		Total - 7		Total - 32	
		Pass - 0		Pass - 0	
		Fail - 7		Fail - 7	
		Skip - 0		Skip - 25	

Verify Successful Account Summary Display

<div>FAILED</div> <div>DURATION - 0.014 s</div>			<div>Steps</div> <div>Total - 3</div> <div>Pass - 0</div> <div>Fail - 1</div> <div>Skip - 2</div>	
<div>/ 9:54:28.562 AM // 9:54:28.576 AM /</div>				
<div>Account Information</div>				
<div>@AccountSummary</div>				

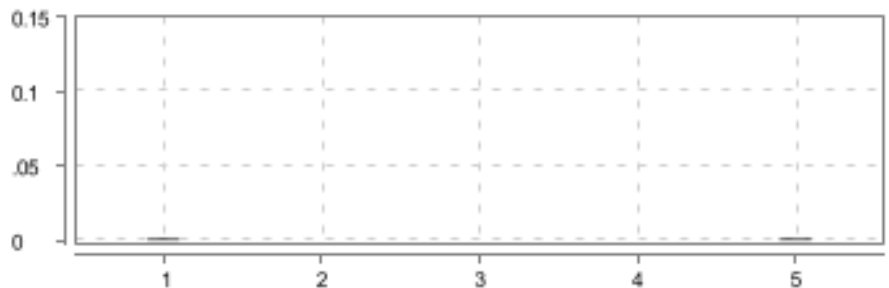

#	Step / Hook Details	Status	Duration
1	Given visit the site "https://demo.cyclos.org/ui/login"	FAILED	0.003 s
	Step undefined		
2	When Enter username and password and click on submit	SKIPPED	0.000 s
3	Then Validates user lands on his own Account	SKIPPED	0.000 s

Verify Display of Account Balance

<div>FAILED</div> <div>DURATION - 0.002 s</div>			Steps	
<div>/ 9:54:28.587 AM // 9:54:28.589 AM /</div>			Total - 4	
<div>Account Information</div>			Pass - 0	
<div>@CurrentBalance</div>			Fail - 1	
			Skip - 3	

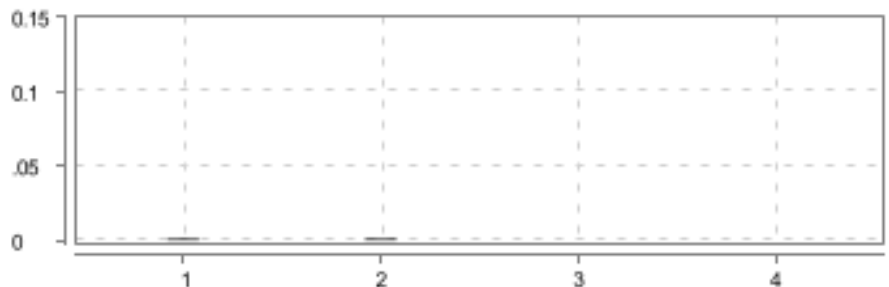

#	Step / Hook Details	Status	Duration
1	Given visit the site "https://demo.cyclos.org/ui/login"	FAILED	0.001 s
	Step undefined		
2	When Enter username and password and click on submit	SKIPPED	0.000 s
3	Then User is on the Home Page	SKIPPED	0.000 s
4	And Validates the Account Balance	SKIPPED	0.000 s

Display of Payments History

FAILED	DURATION - 0.004 s		Steps Total - 5 Pass - 0 Fail - 1 Skip - 4	
/ 9:54:28.598 AM // 9:54:28.602 AM /				
Account Information				
@PaymentHistory				

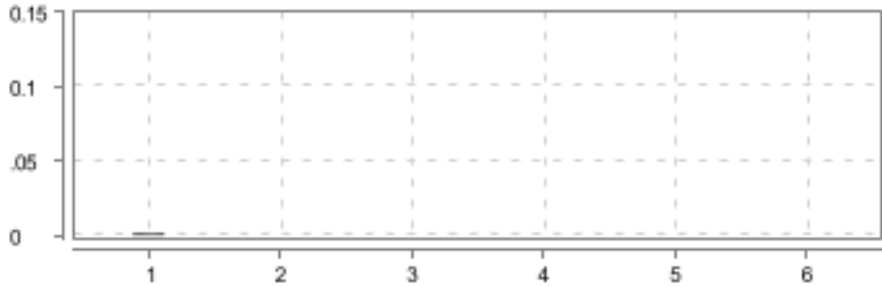

#	Step / Hook Details	Status	Duration
1	Given visit the site "https://demo.cyclos.org/ui/login"	FAILED	0.001 s
	Step undefined		
2	When Enter username and password and click on submit	SKIPPED	0.000 s
3	Then User Navigates to Banking option	SKIPPED	0.000 s
4	And Clicks on Banking option	SKIPPED	0.000 s
5	Then Validates they are accurate and match the trasanction history	SKIPPED	0.001 s

Printing of Payments History

FAILED	DURATION - 0.002 s		Steps Total - 4 Pass - 0 Fail - 1 Skip - 3	
/ 9:54:28.609 AM // 9:54:28.611 AM /				
Account Information				
@Print				

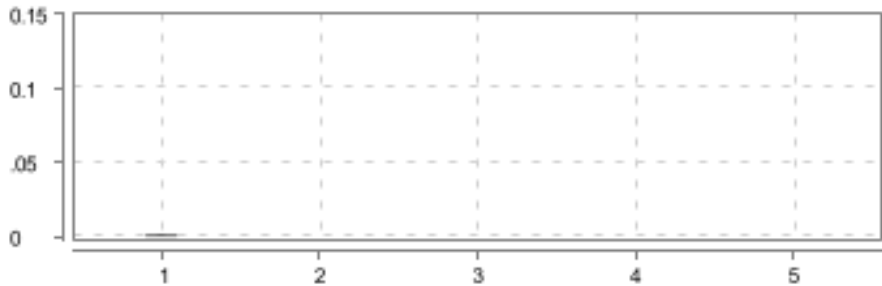

#	Step / Hook Details	Status	Duration
1	Given visit the site "https://demo.cyclos.org/ui/login"	FAILED	0.001 s
	Step undefined		
2	When Enter username and password and click on submit	SKIPPED	0.001 s
3	Then Clicks on the Banking option	SKIPPED	0.000 s
4	And Clicks on the Print option	SKIPPED	0.000 s

Searching Payments Using the Filters

FAILED	DURATION - 0.003 s		Steps Total - 6 Pass - 0 Fail - 1 Skip - 5	
/ 9:54:28.618 AM // 9:54:28.621 AM /				
Account Information				
@SearchPayment				

#	Step / Hook Details	Status	Duration
1	Given visit the site "https://demo.cyclos.org/ui/login"	FAILED	0.001 s
	Step undefined		
2	When Enter username and password and click on submit	SKIPPED	0.000 s
3	Then Clicking on the Banking option	SKIPPED	0.000 s
4	And Clkicks on the show filter option	SKIPPED	0.000 s
5	Then Searches using users date description option	SKIPPED	0.000 s
6	And Validates search reasults are accurate	SKIPPED	0.000 s

Viewing the Perticular Transaction from History

FAILED	DURATION - 0.003 s		Steps Total - 5 Pass - 0 Fail - 1 Skip - 4	
/ 9:54:28.629 AM // 9:54:28.632 AM /				
Account Information				
@ViewPerticularPayment				

#	Step / Hook Details	Status	Duration
1	Given visit the site "https://demo.cyclos.org/ui/login"	FAILED	0.001 s
	Step undefined		
2	When Enter username and password and click on submit	SKIPPED	0.000 s
3	Then User clicks on the Banking option	SKIPPED	0.000 s
4	And User clicks on any perticular Transaction	SKIPPED	0.000 s
5	Then Validates the Transaction	SKIPPED	0.000 s

Printing the Perticular Payment Details



FAILED	DURATION - 0.003 s		Steps Total - 5 Pass - 0 Fail - 1 Skip - 4	
/ 9:54:28.639 AM // 9:54:28.642 AM /				
Account Information				
@PrintPaymentDetails				

#	Step / Hook Details	Status	Duration
1	Given visit the site "https://demo.cyclos.org/ui/login"	FAILED	0.001 s
	Step undefined		
2	When Enter username and password and click on submit	SKIPPED	0.000 s
3	Then User clicks to the Banking option	SKIPPED	0.000 s
4	And Clicks on any perticular Trasaction	SKIPPED	0.000 s
5	Then Clicks onto that perticular Print option	SKIPPED	0.001 s

login


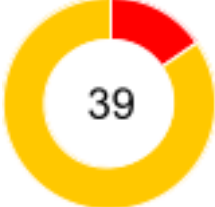
FAILED	DURATION - 0.001 s	Scenarios Total - 1 Pass - 0 Fail - 1 Skip - 0		Steps Total - 2 Pass - 0 Fail - 1 Skip - 1	
/ 9:54:28.647 AM // 9:54:28.648 AM /					

validate

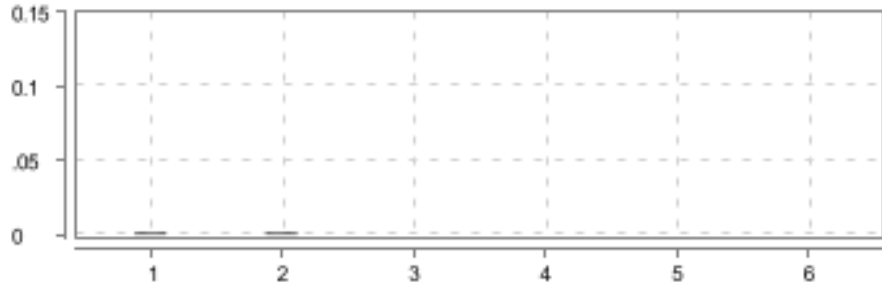
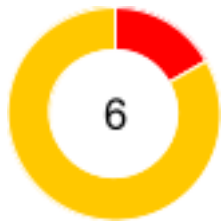
<div>FAILED</div> <div>DURATION - 0.001 s</div>			<div>Steps</div> <div>Total - 2</div> <div>Pass - 0</div> <div>Fail - 1</div> <div>Skip - 1</div>	
/ 9:54:28.647 AM // 9:54:28.648 AM /				
login				

#	Step / Hook Details	Status	Duration
1	Given visit the site "https://demo.cyclos.org/ui/login"	FAILED	0.001 s
	Step undefined		
2	When Enter username and password and click on submit	SKIPPED	0.000 s

Marketplace verification

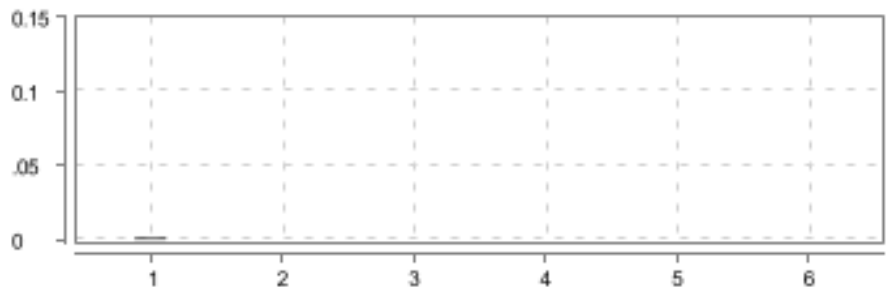
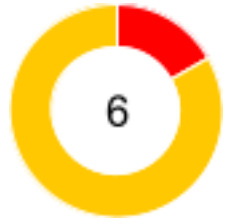
<div>FAILED</div> <div>DURATION - 0.054 s</div>		<div>Scenarios</div> <div>Total - 6</div> <div>Pass - 0</div> <div>Fail - 6</div> <div>Skip - 0</div>	<div></div> <div>6</div>	<div>Steps</div> <div>Total - 39</div> <div>Pass - 0</div> <div>Fail - 6</div> <div>Skip - 33</div>	<div></div> <div>39</div>
/ 9:54:28.657 AM // 9:54:28.711 AM /					

schedule advertisement

FAILED		DURATION - 0.002 s			Steps Total - 6 Pass - 0 Fail - 1 Skip - 5			
/ 9:54:28.658 AM // 9:54:28.660 AM /								
Marketplace verification								
@s1								

#	Step / Hook Details	Status	Duration
1	Given visit the site "https://demo.cyclos.org/ui/login"	FAILED	0.001 s
	Step undefined		
2	When Enter username and password and click on submit	SKIPPED	0.001 s
3	Given click on Marketplace	SKIPPED	0.000 s
4	When go to my advertisement	SKIPPED	0.000 s
5	And click on new advertisement	SKIPPED	0.000 s
6	Then create advertisement	SKIPPED	0.000 s

select address per advertisement

FAILED	DURATION - 0.003 s		Steps Total - 6 Pass - 0 Fail - 1 Skip - 5	
/ 9:54:28.667 AM // 9:54:28.670 AM /				
Marketplace verification				
@s2				

#	Step / Hook Details	Status	Duration
1	Given visit the site "https://demo.cyclos.org/ui/login"	FAILED	0.001 s
	Step undefined		
2	When Enter username and password and click on submit	SKIPPED	0.000 s
3	Given click on Marketplace	SKIPPED	0.000 s
4	When go to business dir	SKIPPED	0.000 s
5	And click on advertisemen	SKIPPED	0.000 s
6	Then Assert Address	SKIPPED	0.000 s

Custom search filters

FAILED	DURATION - 0.003 s		Steps Total - 7 Pass - 0 Fail - 1 Skip - 6	
/ 9:54:28.676 AM // 9:54:28.679 AM /				
Marketplace verification				
@s3				

#	Step / Hook Details	Status	Duration
1	Given visit the site "https://demo.cyclos.org/ui/login"	FAILED	0.000 s
	Step undefined		
2	When Enter username and password and click on submit	SKIPPED	0.000 s
3	Given click on Marketplace	SKIPPED	0.000 s
4	When click on Advertisement	SKIPPED	0.000 s
5	And click on show more filters	SKIPPED	0.000 s
6	And add filters	SKIPPED	0.000 s
7	Then click on show advertisement	SKIPPED	0.001 s

category browsing

FAILED	DURATION - 0.005 s		Steps Total - 7 Pass - 0 Fail - 1 Skip - 6	
/ 9:54:28.686 AM // 9:54:28.691 AM /				
Marketplace verification				
@s4				

#	Step / Hook Details	Status	Duration
1	Given visit the site "https://demo.cyclos.org/ui/login"	FAILED	0.001 s
	Step undefined		
2	When Enter username and password and click on submit	SKIPPED	0.000 s
3	Given click on Marketplace	SKIPPED	0.000 s
4	Given go to advertisements	SKIPPED	0.000 s

#	Step / Hook Details	Status	Duration
5	When search for food	SKIPPED	0.000 s
6	And click on food	SKIPPED	0.000 s
7	Then Assert food	SKIPPED	0.000 s

orderBy advertisement categories

<div>FAILED</div> <div>DURATION - 0.004 s</div>		<div></div>	<div>Steps</div> <div>Total - 6</div> <div>Pass - 0</div> <div>Fail - 1</div> <div>Skip - 5</div>	<div></div>
/ 9:54:28.698 AM // 9:54:28.702 AM /				
Marketplace verification				
@s5				



#	Step / Hook Details	Status	Duration
1	Given visit the site "https://demo.cyclos.org/ui/login"	FAILED	0.001 s
	Step undefined		
2	When Enter username and password and click on submit	SKIPPED	0.000 s
3	Given click on Marketplace	SKIPPED	0.000 s
4	Given go to business directory	SKIPPED	0.000 s
5	When click on orderBy	SKIPPED	0.000 s
6	Then click on it	SKIPPED	0.000 s

custom advertisement fields

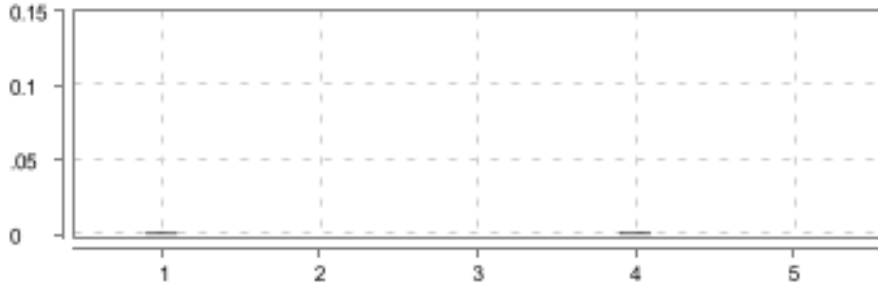
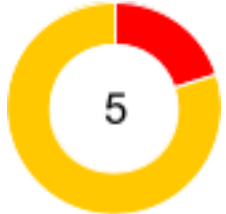
<div>FAILED</div> <div>DURATION - 0.002 s</div>			<div>Steps</div> <div>Total - 7</div> <div>Pass - 0</div> <div>Fail - 1</div> <div>Skip - 6</div>	
/ 9:54:28.709 AM // 9:54:28.711 AM /				
Marketplace verification				
@s6				

#	Step / Hook Details	Status	Duration
1	Given visit the site "https://demo.cyclos.org/ui/login"	FAILED	0.001 s
	Step undefined		
2	When Enter username and password and click on submit	SKIPPED	0.000 s
3	Given click on Marketplace	SKIPPED	0.000 s
4	Given go to advertisement interests	SKIPPED	0.000 s
5	When click on add new	SKIPPED	0.000 s
6	And fill the valid data	SKIPPED	0.000 s
7	Then click on add	SKIPPED	0.000 s

Checking up the Mesaaging feature

FAILED	DURATION - 0.013 s	Scenarios Total - 2 Pass - 0 Fail - 2 Skip - 0		Steps Total - 9 Pass - 0 Fail - 2 Skip - 7	
/ 9:54:28.720 AM // 9:54:28.733 AM /					

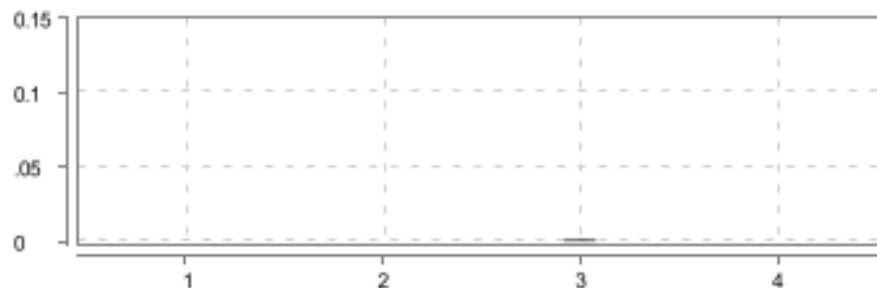
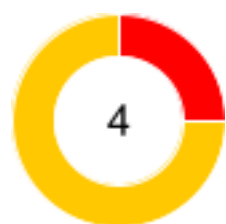
Sending rich text message to user

FAILED	DURATION - 0.003 s		Steps Total - 5 Pass - 0 Fail - 1 Skip - 4	
/ 9:54:28.720 AM // 9:54:28.723 AM /				
Checking up the Mesaaging feature				
@SendingMessageToUser				

#	Step / Hook Details	Status	Duration
1	Given visit the site "https://demo.cyclos.org/ui/login"	FAILED	0.001 s
	Step undefined		
2	When Enter username and password and click on submit	SKIPPED	0.000 s
3	Then Clicks on the messages	SKIPPED	0.000 s
4	And User clicks on new message	SKIPPED	0.001 s

#	Step / Hook Details	Status	Duration
5	Then Sends the rich text message	SKIPPED	0.000 s

Message history (inbox, sent, trash)

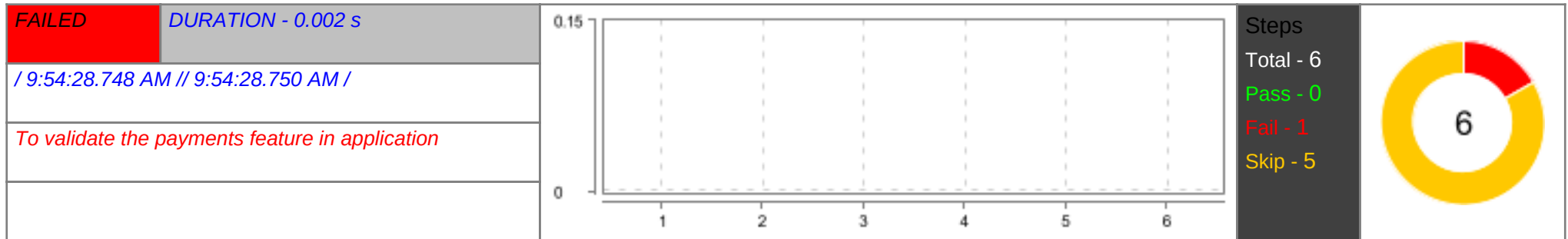
FAILED	DURATION - 0.003 s		<div>Steps</div> <div>Total - 4</div> <div>Pass - 0</div> <div>Fail - 1</div> <div>Skip - 3</div> <div></div>
/ 9:54:28.730 AM // 9:54:28.733 AM /			
Checking up the Mesaaging feature			
@MessageHistory			

#	Step / Hook Details	Status	Duration
1	Given visit the site "https://demo.cyclos.org/ui/login"	FAILED	0.000 s
	Step undefined		
2	When Enter username and password and click on submit	SKIPPED	0.000 s
3	Then User clicks on the messages	SKIPPED	0.001 s
4	And Navigates Inbox Sent Trash	SKIPPED	0.000 s

To validate the payments feature in application

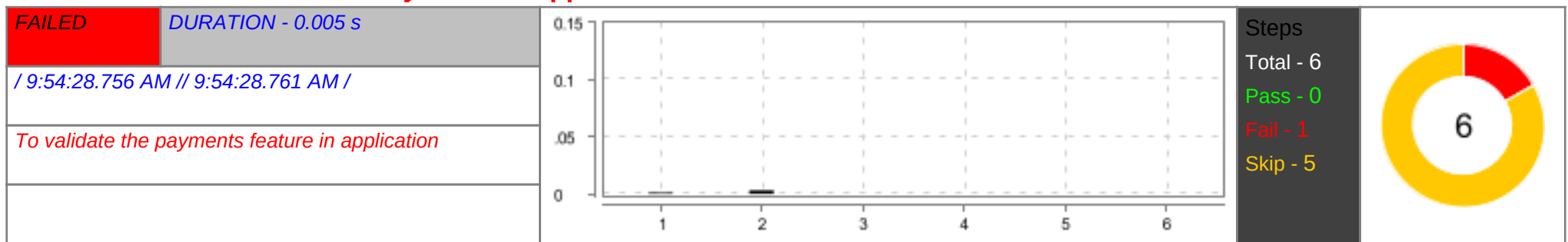
<div>FAILED</div> <div>DURATION - 0.041 s</div>		<div>Scenarios</div> <div>Total - 4</div> <div>Pass - 0</div> <div>Fail - 4</div> <div>Skip - 0</div>	<div><div></div></div>	<div>Steps</div> <div>Total - 34</div> <div>Pass - 0</div> <div>Fail - 4</div> <div>Skip - 30</div>	<div><div></div></div>
/ 9:54:28.748 AM // 9:54:28.789 AM /					

User to user payments



#	Step / Hook Details	Status	Duration
1	Given visit the site "https://demo.cyclos.org/ui/login"	FAILED	0.000 s
	Step undefined		
2	When Enter username and password and click on submit	SKIPPED	0.000 s
3	And Click on Pay to user	SKIPPED	0.000 s
4	And Enter "abc", "abcd" and "10" and click on next	SKIPPED	0.000 s
5	And Click on confirm button	SKIPPED	0.000 s
6	Then Asssert the message of successfully processed payment	SKIPPED	0.000 s

To check the Scheduled Payments in application



#	Step / Hook Details	Status	Duration
1	Given visit the site "https://demo.cyclos.org/ui/login"	FAILED	0.001 s
	Step undefined		
2	When Enter username and password and click on submit	SKIPPED	0.003 s
3	And click on banking and click on scheduled payments	SKIPPED	0.000 s
4	And Select Status as scheduled	SKIPPED	0.000 s
5	And Click on first transacation from the result which appear	SKIPPED	0.000 s

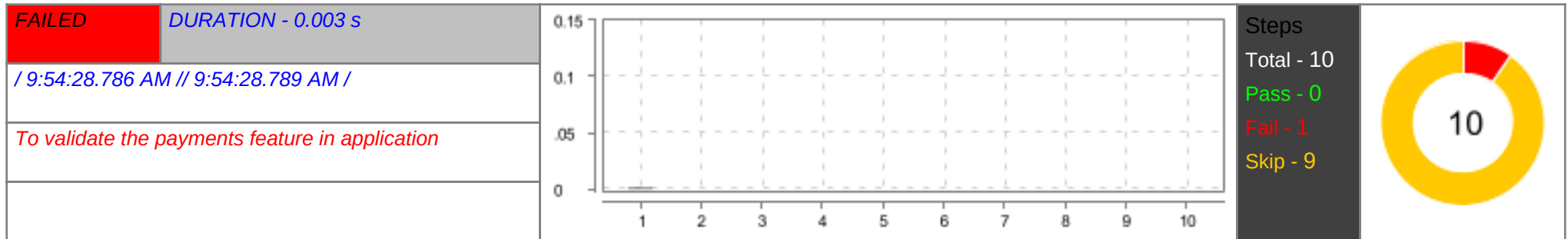
#	Step / Hook Details	Status	Duration
6	Then assert the message of Scheduled payment details	SKIPPED	0.000 s

Validating recurring payments functionality of application

FAILED DURATION - 0.006 s / 9:54:28.772 AM // 9:54:28.778 AM / To validate the payments feature in application		Steps Total - 12 Pass - 0 Fail - 1 Skip - 11	
--	--	--	--

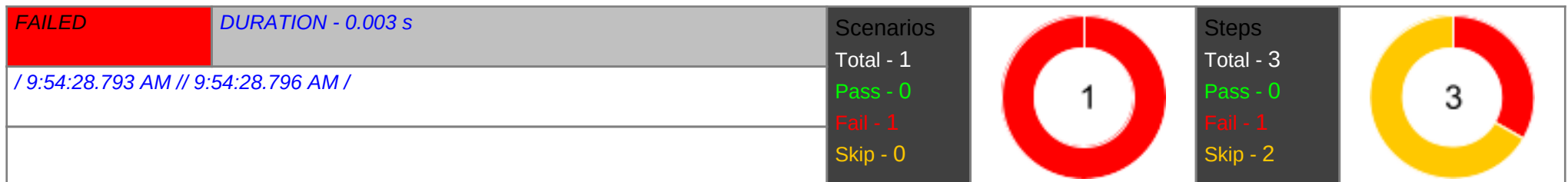
#	Step / Hook Details	Status	Duration
1	Given visit the site "https://demo.cyclos.org/ui/login"	FAILED	0.000 s
	Step undefined		
2	When Enter username and password and click on submit	SKIPPED	0.000 s
3	And Click on Pay to user button	SKIPPED	0.000 s
4	And Enter to user "mister x" then enter description "recurring payment"	SKIPPED	0.000 s
5	And Enter amount "10"	SKIPPED	0.000 s
6	And Select Scheduling as recurring paymets and click future date	SKIPPED	0.000 s
7	And Enter First occurrence date "10/03/2023"	SKIPPED	0.000 s
8	And Select manually cancelled	SKIPPED	0.000 s
9	And Enter process every "1" and select appropriate month,week or day	SKIPPED	0.000 s
10	And click on next	SKIPPED	0.001 s
11	And click on confirmBTN	SKIPPED	0.000 s
12	Then Assert the message	SKIPPED	0.000 s

Validating payment requests functionality of application

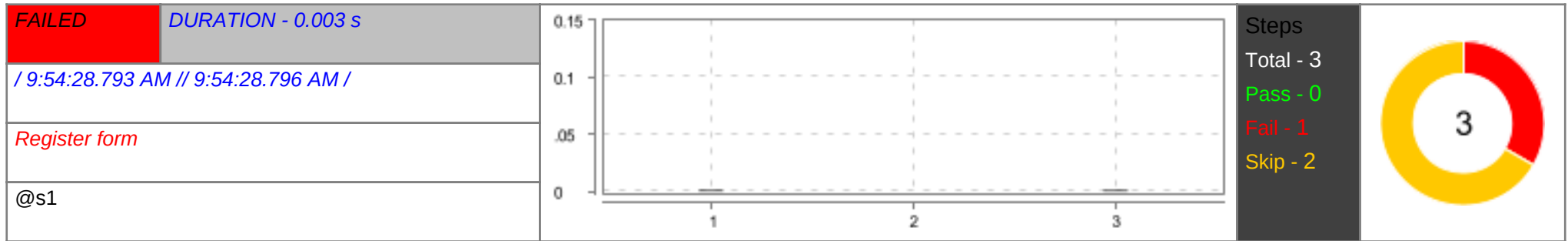


#	Step / Hook Details	Status	Duration
1	Given visit the site "https://demo.cyclos.org/ui/login"	FAILED	0.001 s
	Step undefined		
2	When Enter username and password and click on submit	SKIPPED	0.000 s
3	And click on banking tab and click on payment requests option	SKIPPED	0.000 s
4	And click on send a new request	SKIPPED	0.000 s
5	And Enter receiver Akash and description New_payment_Request	SKIPPED	0.000 s
6	And Enter amount "10" and expiration date "10/03/2023"	SKIPPED	0.000 s
7	And Select scheduling as monthly installments	SKIPPED	0.000 s
8	And Enter no of installments "2" and check the first installment is immediate box	SKIPPED	0.000 s
9	And Click on confirm	SKIPPED	0.000 s
10	Then Click confirm on popup	SKIPPED	0.000 s

Register form

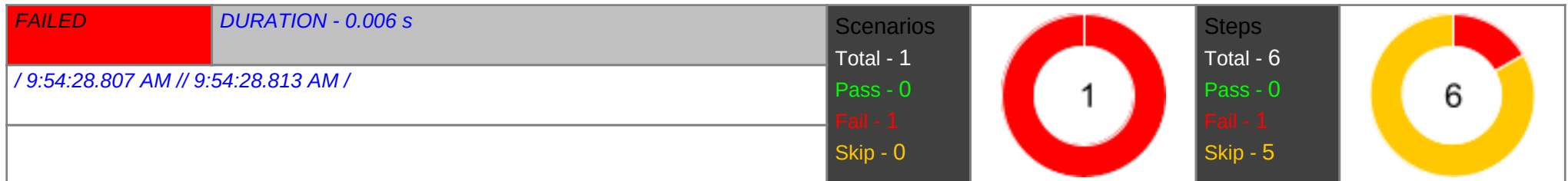


Registration form

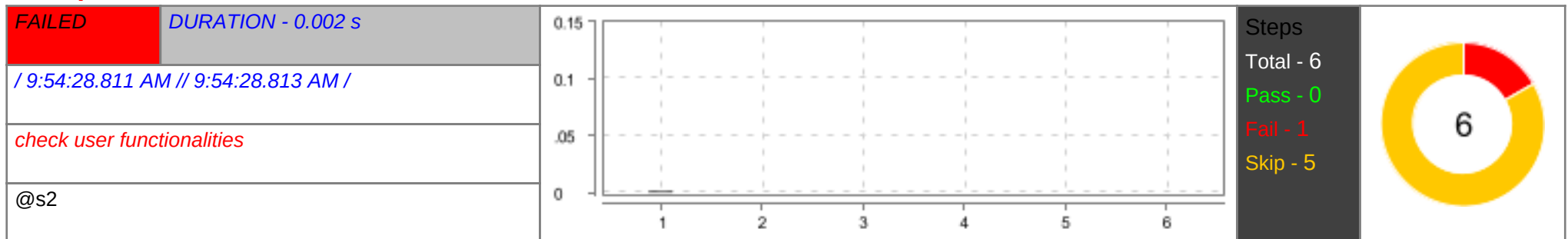


#	Step / Hook Details	Status	Duration
1	Given visit this site "https://license.cyclos.org/app/guest/register"	FAILED	0.001 s
	Step undefined		
2	When provide valid data in each field	SKIPPED	0.000 s
3	Then Assert the Finish registration	SKIPPED	0.001 s

check user functionalities





Update Profile

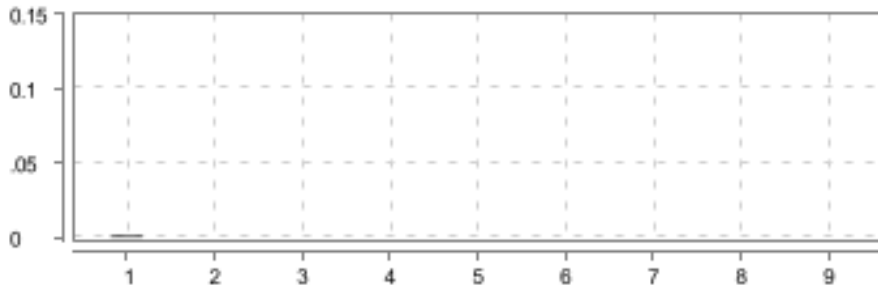



#	Step / Hook Details	Status	Duration
1	Given visit the site "https://demo.cyclos.org/ui/login"	FAILED	0.001 s
	Step undefined		
2	When Enter username and password and click on submit	SKIPPED	0.000 s
3	And click on profile	SKIPPED	0.000 s
4	And click on edit button in my profile	SKIPPED	0.000 s
5	And enter the "UpdateDataSheet" and 0	SKIPPED	0.000 s
6	Then click on save	SKIPPED	0.000 s

Validate Vouchers functionality

FAILED	DURATION - 0.002 s	Scenarios		Steps	
/ 9:54:28.820 AM // 9:54:28.822 AM /		Total - 1		Total - 9	
		Pass - 0		Pass - 0	
		Fail - 1		Fail - 1	
		Skip - 0		Skip - 8	

Buy and print voucher

FAILED	DURATION - 0.002 s		Steps	
/ 9:54:28.820 AM // 9:54:28.822 AM /			Total - 9	
Validate Vouchers functionality			Pass - 0	
			Fail - 1	
			Skip - 8	

#	Step / Hook Details	Status	Duration
1	Given visit the site "https://demo.cyclos.org/ui/login"	FAILED	0.001 s
	Step undefined		
2	When Enter username and password and click on submit	SKIPPED	0.000 s
3	And Click on marketplace	SKIPPED	0.000 s
4	And Click on My Vouchers	SKIPPED	0.000 s
5	And Click on buy voucher	SKIPPED	0.000 s

#	Step / Hook Details	Status	Duration
6	And Select Gift Voucher	SKIPPED	0.000 s
7	And Enter no. of vouchers "1", enter amount "10", select Usage and click on next	SKIPPED	0.000 s
8	And Click on confirmm	SKIPPED	0.000 s
9	Then Click on print option	SKIPPED	0.000 s