

Pre measure

Total Customers : 793

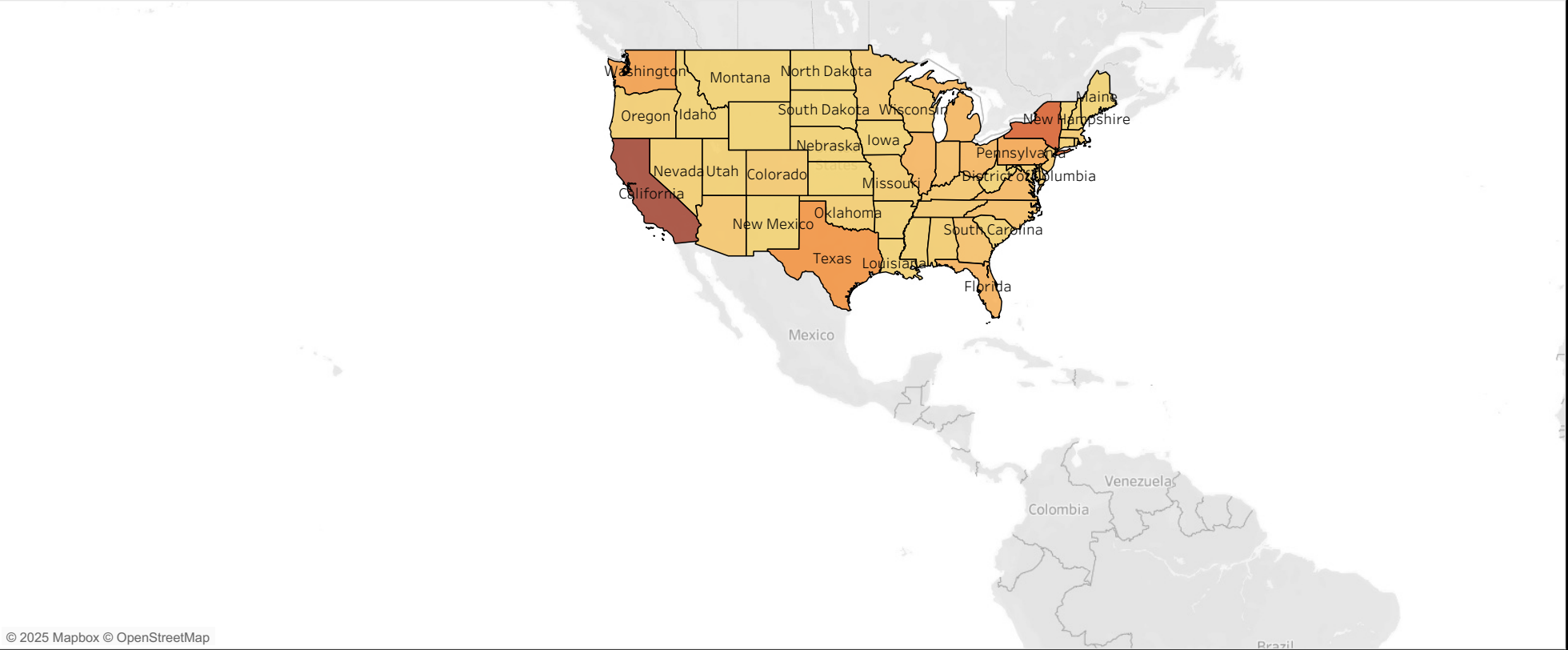
Products : 1,862


Orders : 5,009

Avg Sales : \$230

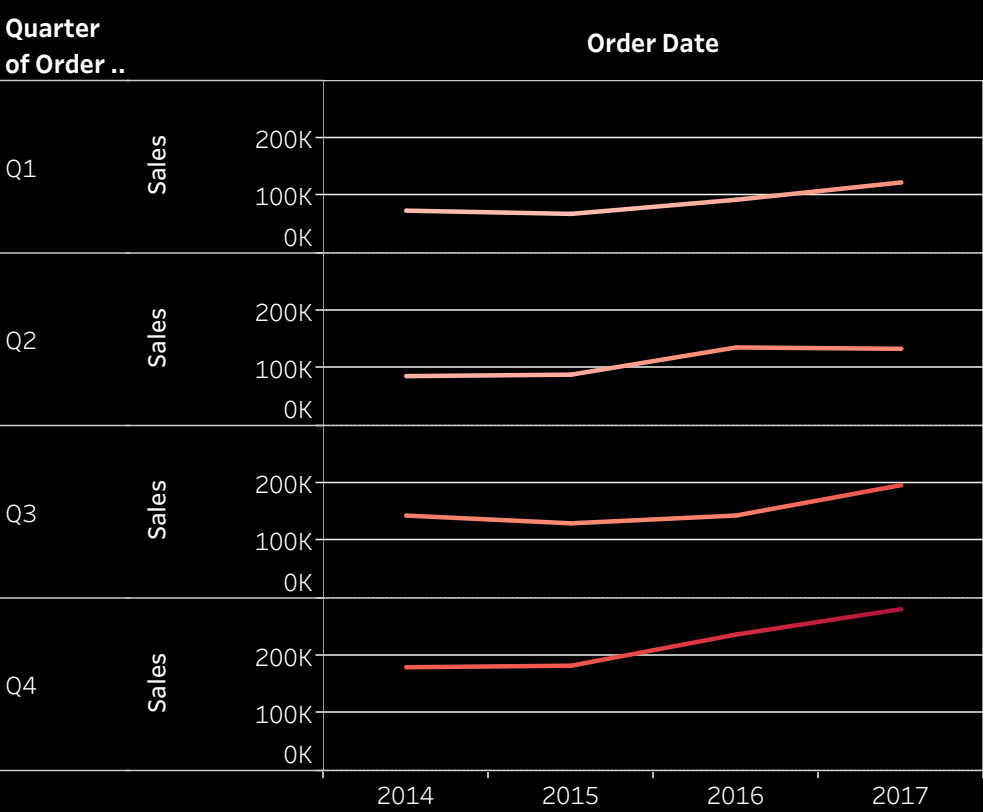
Sales : \$2,297,201

State wise Sales

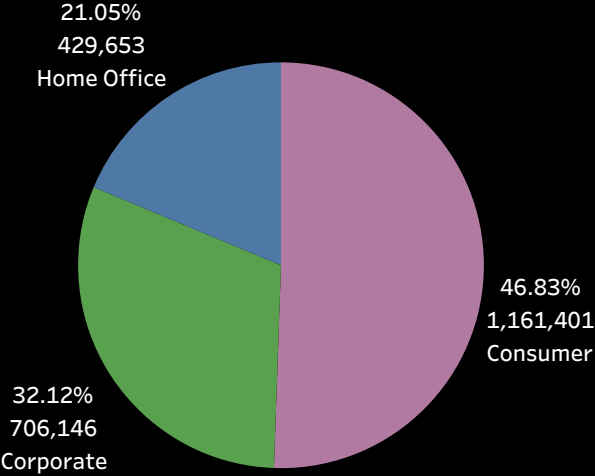




Quarterly sales from 2014 to 1017



Segment wise - Pie chart



Sales
2,297,201

- Segment
- Consumer
 - Corporate
 - Home Office

Sub category sales, profits, returns

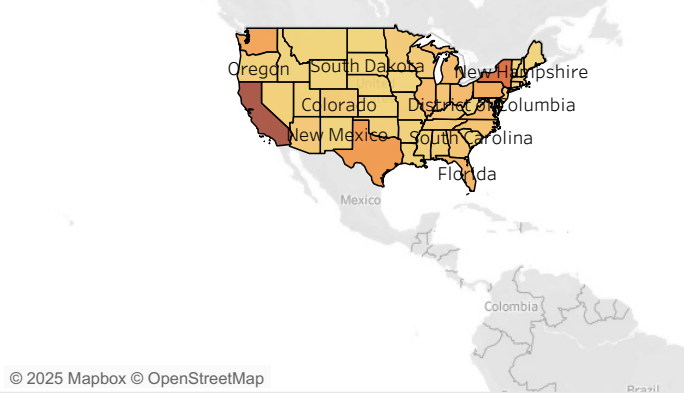
Sub-Category	Sales	Profit	Min. Sales	Max. Sales	Count of Retu..
Accessories	167,380	41,937	1	3,347	52
Appliances	107,532	18,138	0	2,625	40
Art	27,119	6,528	1	1,113	46
Binders	203,413	30,222	1	9,893	108
Bookcases	114,880	-3,473	35	4,405	15
Chairs	328,449	26,590	27	4,416	47
Copiers	149,528	55,618	300	17,500	5
Envelopes	16,476	6,964	2	605	13
Fasteners	3,024	950	1	93	19
Furnishings	91,705	13,059	2	1,336	67
Labels	12,486	5,546	2	786	20
Machines	189,239	3,385	12	22,638	13
Paper	78,479	34,054	3	734	99
Phones	330,007	44,516	3	4,549	71
Storage	223,844	21,279	4	2,934	53
Supplies	46,674	-1,189	2	8,188	16
Tables	206,966	-17,725	24	4,298	30

Super store sales

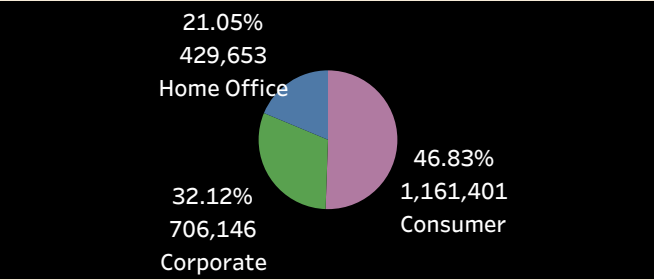
Pre measure

Total Customers : 793
Products : 1,862
Orders : 5,009
Avg Sales : \$230
Sales : \$2,297,201

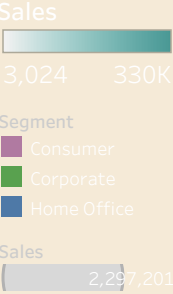
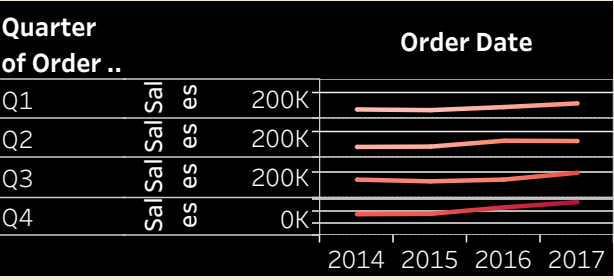
State wise Sales



Segment wise - Pie chart



Quarterly sales from 2014 to 1017



Sub category sales, profits, returns

Sub-Category	Sales	Profit	Min. Sa
Accessories	167,380	41,937	
Appliances	107,532	18,138	
Art	27,119	6,528	
Binders	203,413	30,222	
Bookcases	114,880	-3,473	3
Chairs	328,449	26,590	2
Copiers	149,528	55,618	3
Envelopes	16,476	6,964	
Fasteners	3,024	950	
Furnishings	91,705	13,059	

Category wise sales

Category	Sub-Category
Furniture	Bookcases
	Chairs
	Furnishings
	Tables
Office Supplies	Appliances
	Art
	Binders
	Envelopes
	Fasteners
	Labels
	Paper
	Storage
	Supplies
	Technology
Technology	Accessories
	Copiers
	Machines
	Phones