

CREDIT CARD TRANSACTION REPORT

Revenue
55M

Total Transaction Amount
45M

Total Transaction Count
656K

week_start_date

All

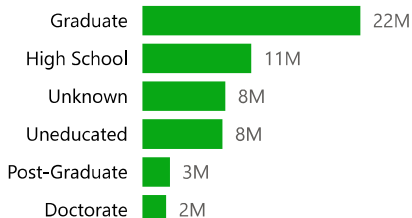
Silver Blue Gold Platinum

Med Low High

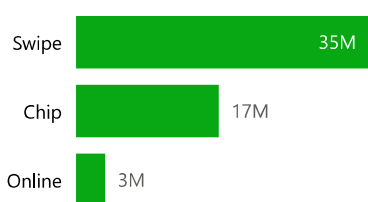
F M

Q4 Q3 Q2 Q1

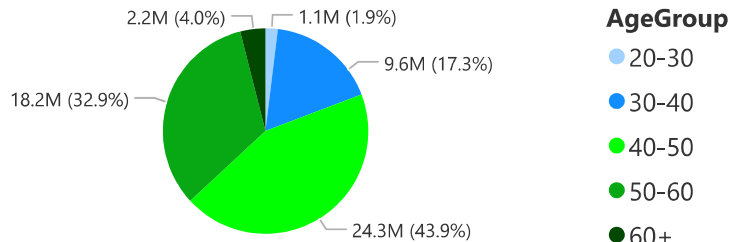
Revenue by Education



Revenue by Use Chip

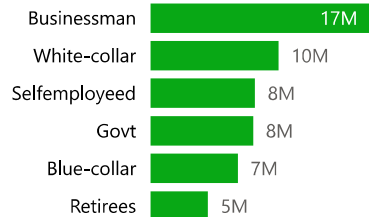


Sum of Revenue by AgeGroup

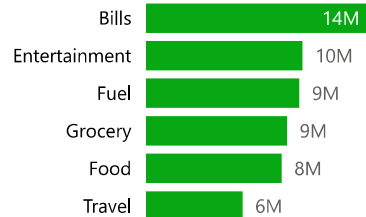


card_category	Sum of Revenue	Sum of total_trans_amt
Blue	46139398	36957875
Gold	2454072	2024078
Platinum	1135608	953314
Silver	5586332	4586746
Total	55315410	44522013


Revenue by Customer Job



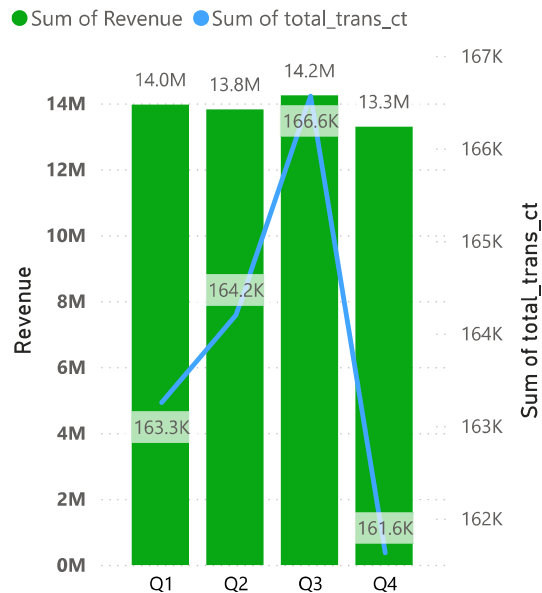
Revenue by Expenditure Type



Revenue by Card Type



Revenue and Total Transaction Count



CREDIT CARD CUSTOMER REPORT

Revenue
55M

Total Income
576M

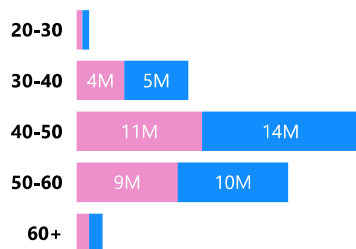
CSS
3.19

week_start_date

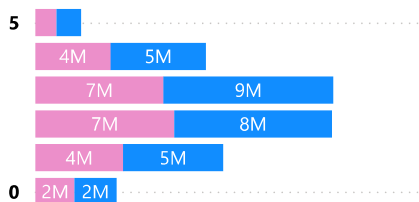
All



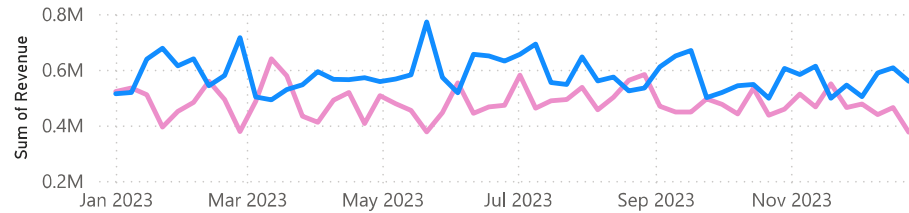
Revenue by AgeGroup



Revenue by Dependent

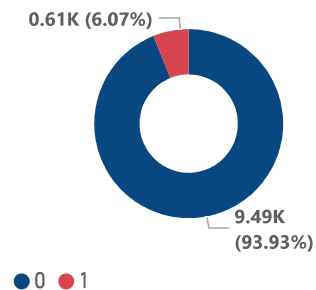


Revenue by Week (Gender Wise)

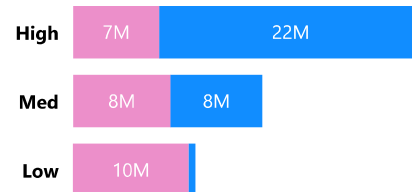


customer_job	Sum of Revenue	Sum of income
Blue-collar	6904279	72262158
Businessman	17387832	186959919
Govt	8111701	88773989
Retirees	4535184	48675030
Selfemployeed	8261758	75313288
White-collar	10114656	103930055
Total	55315410	575914439

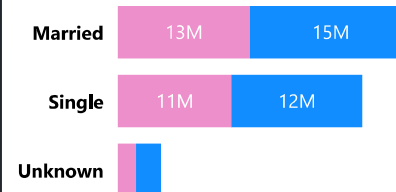
Delinquent Account



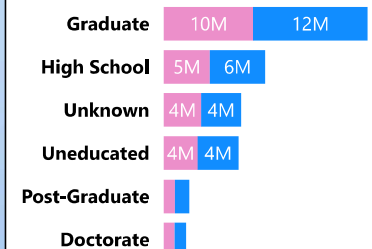
Revenue by Income



Revenue by Marital Status



Revenue by Education



Top 5 States

