

# Super Store Sales Dashboard

Total quantity

22K

Total Profit

175.26K

Total Sale

1.57M

Avg Delivery Time

3.93

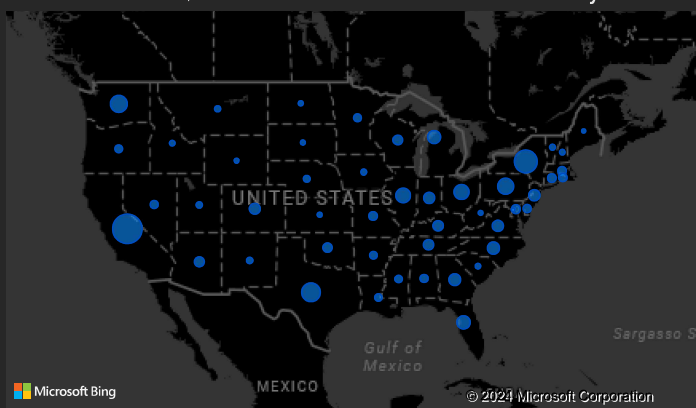
Central

East

South

West

Sum of Sales, Sum of Profit and Sum of Profit by State



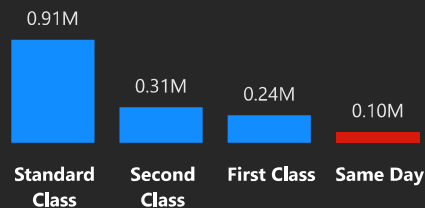
### Sales by Category



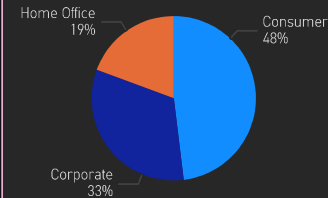
### Sales by SubCategory



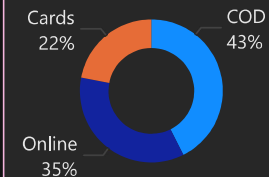
### Sales by Category



### Sum of Sales by Segment

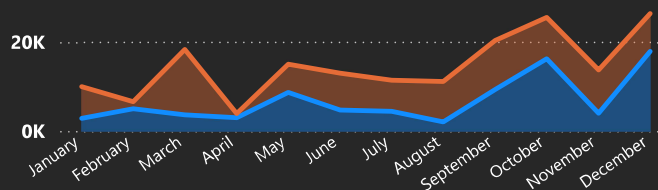


### Sum of Sales by Payment Mode



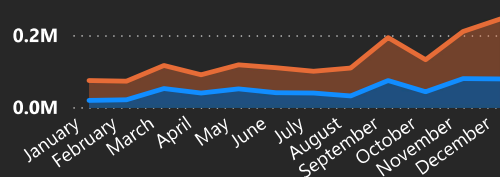
### Monthly Profit by YoY

Year ● 2019 ● 2020



### Monthly Sales by YoY

Year ● 2019 ● 2020



### Forecasting: Sum of Sales by Order Date

