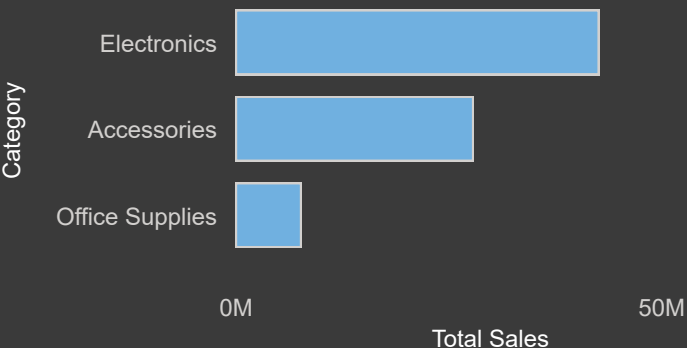
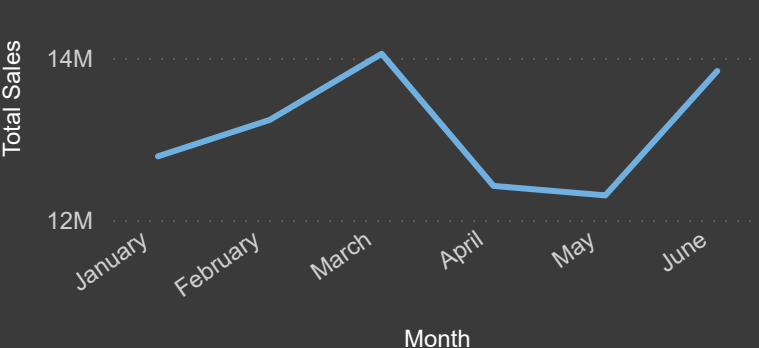


Retail Sales Insights Dashboard – 2025


Total Sales by Category



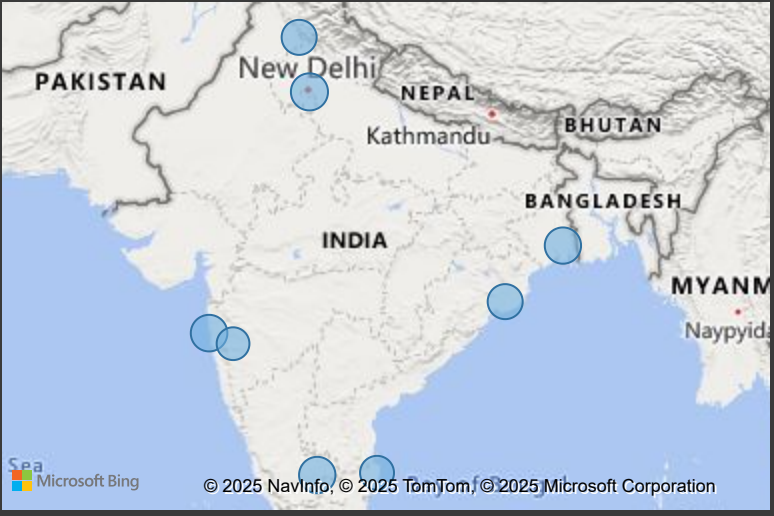
Total Sales by Month



Region



Total Sales by City



79M

Total Sales

Product	Total Sales	Total Profit	Sum of Quantity
Smartphone	12777567	19,45,325.62	454
Monitor	11081067	17,19,499.96	381
Mouse	9883559	15,74,944.18	410
Laptop	9328870	14,67,681.50	364
Tablet	9596758	14,07,424.14	372
Speaker	9234090	13,53,589.61	395
Keyboard	8921834	13,46,042.44	376
Printer	7824038	11,56,079.61	310
Total	78647783	1,19,70,587.06	3062

0.15

Profit Margin %

78.65K

Average Order Value

11.97M

Total Profit

Created by: Harshit Shrivastava