

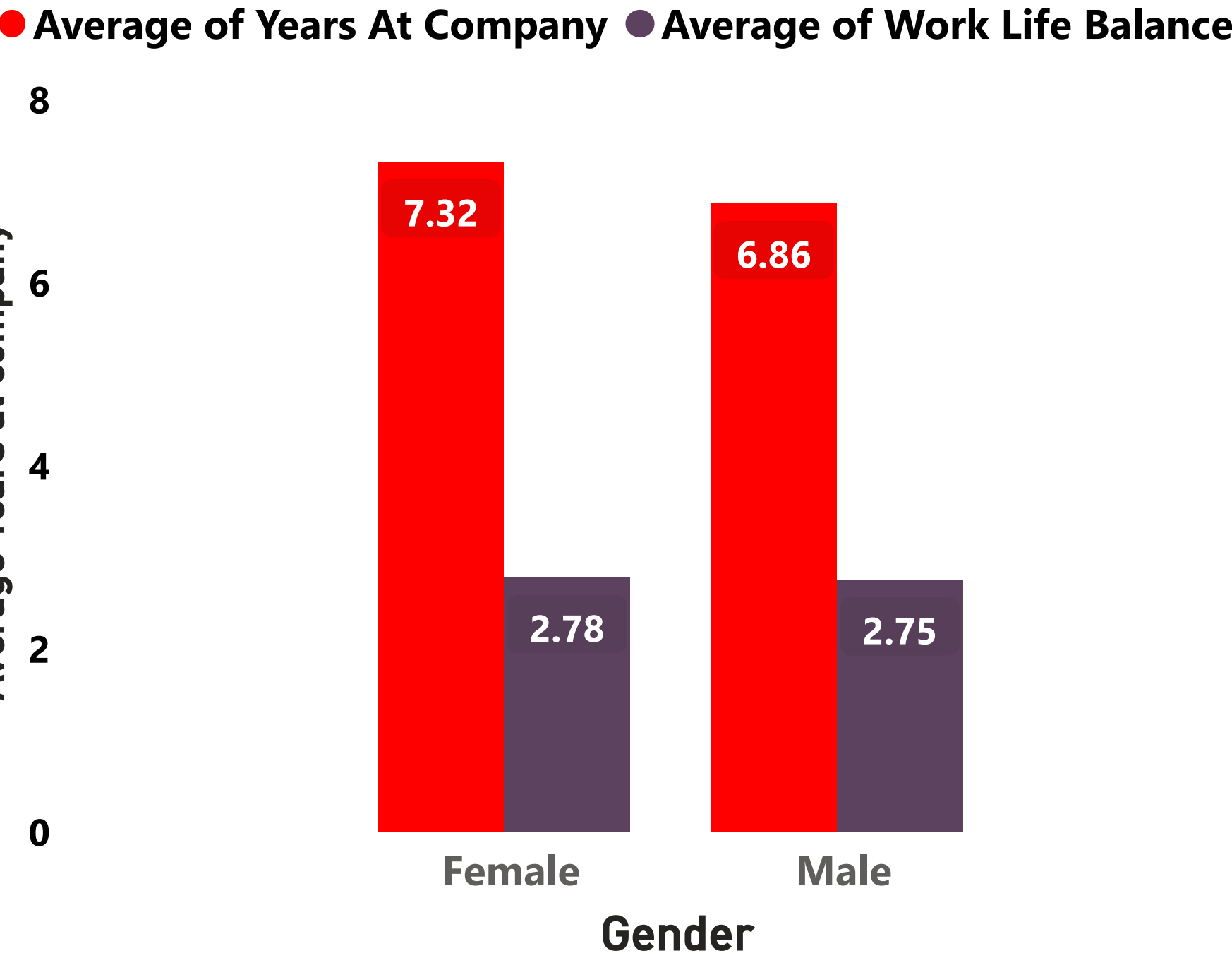


# EMPLOYEE DATA REPORT

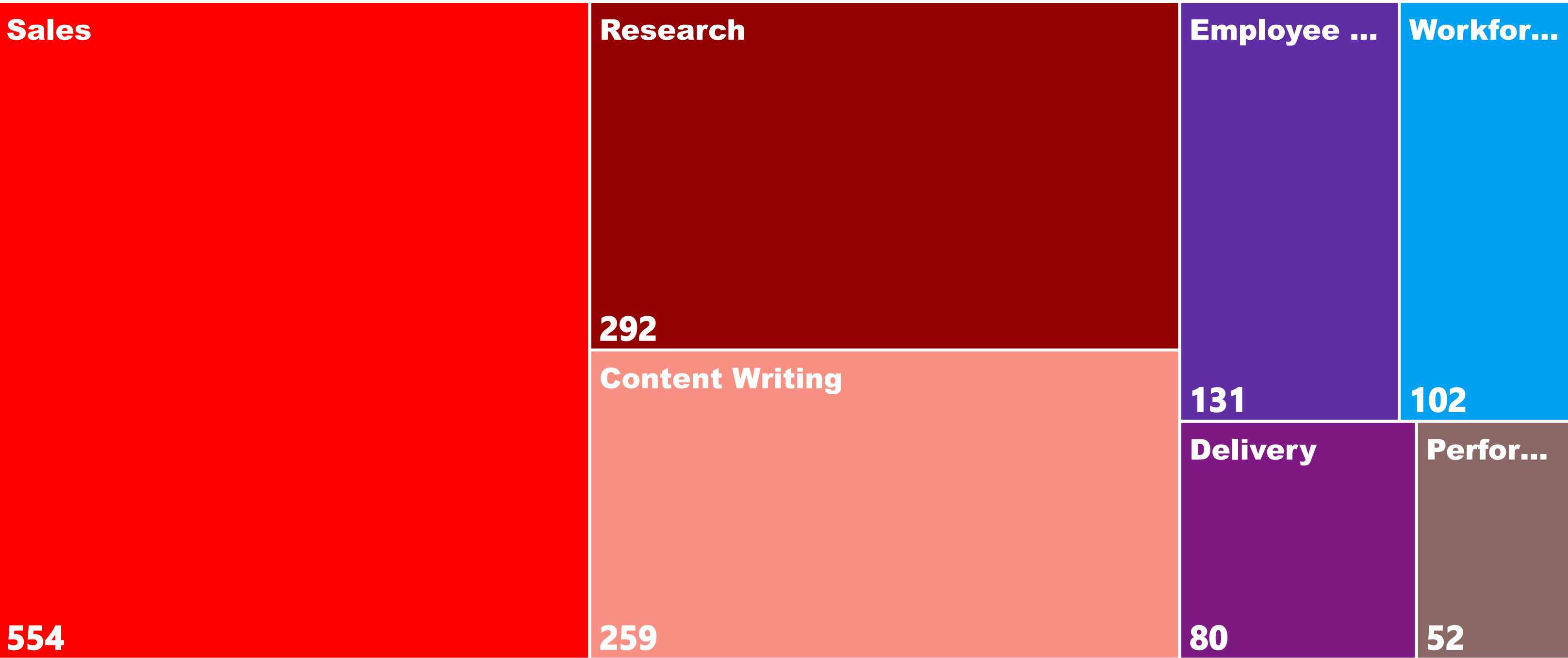
**REPORT**

**EMPLOYEE DATA**

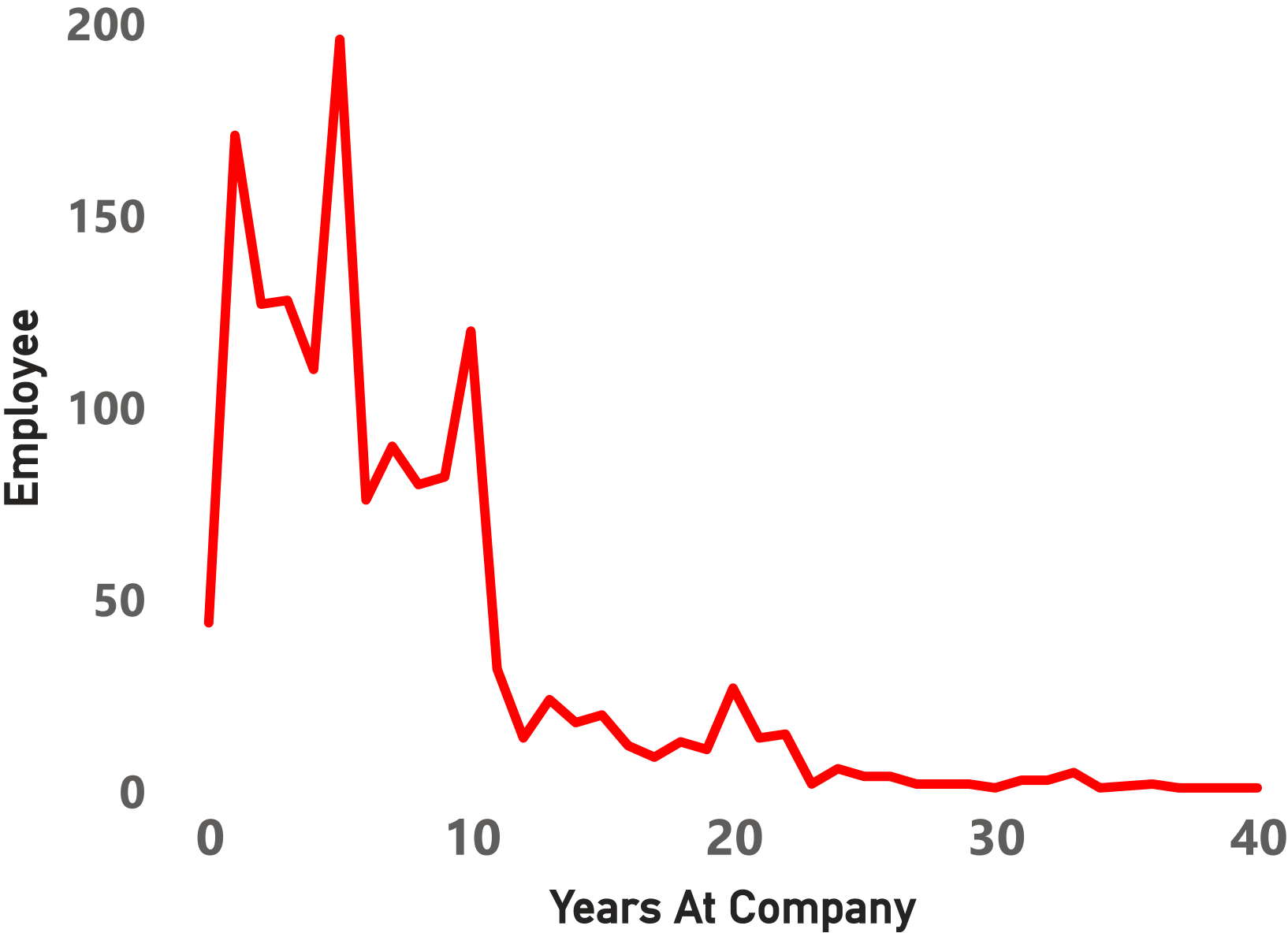
# Comparing Male and Female Employee



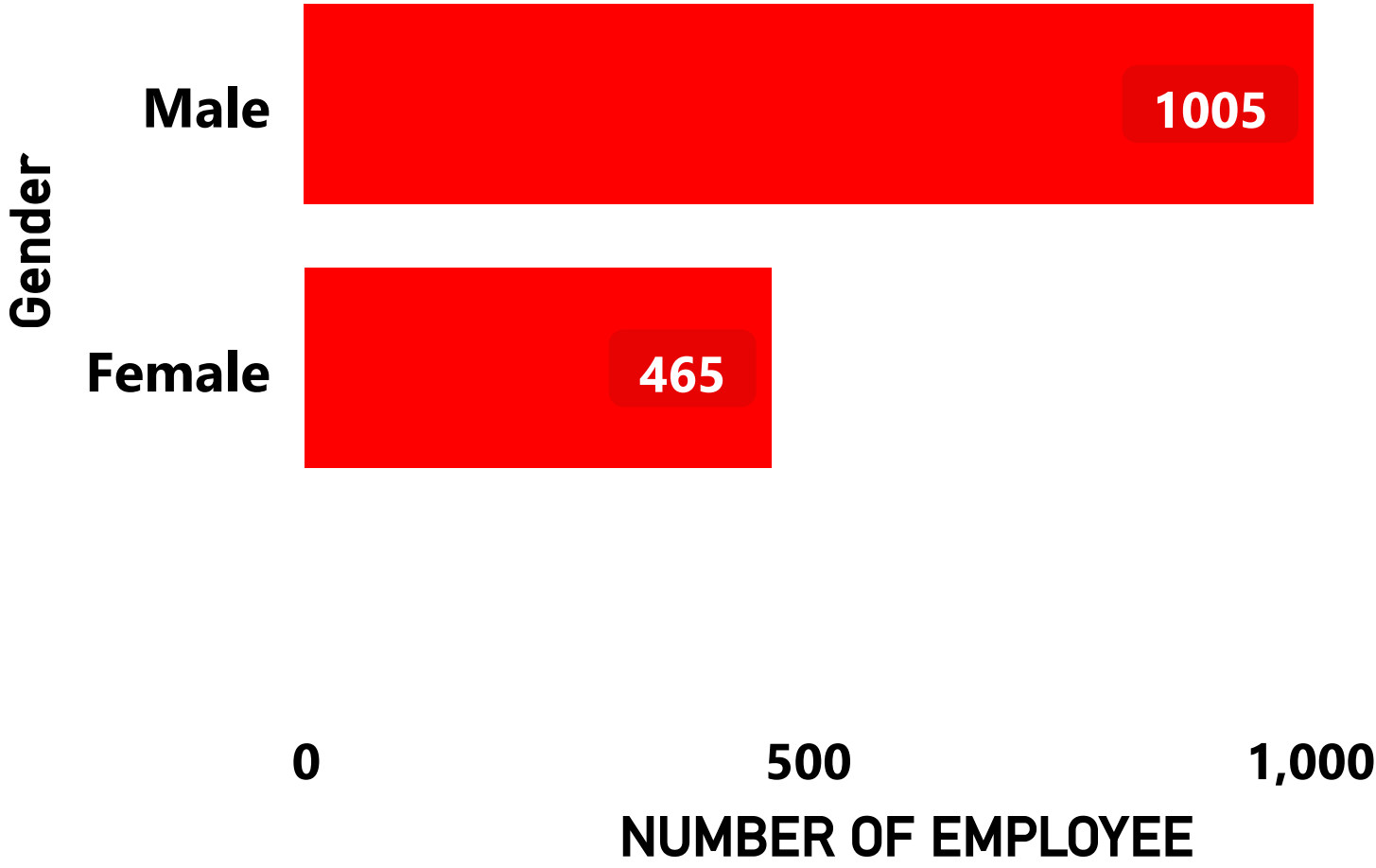
# Employee Number by Skills



# Employee Number by Years At Company



# Employee Number by Gender



- There are 1005 Male Employee and 465 Female Employee.
- Most employees are in Sales.
- Most Employee work for 10 years.
- On an average female Employee have more experience in company.

[HOME PAGE](#)

[NEXT PAGE](#)

# Skills by Total Working Years

Skills ● Content Writing ● Delivery ● Employee relations ● Performance Management ● Research ● Sales ● Workforce Management



HOME PAGE



salary_diff	Count of Employee Number	Average of Performance Rating
0	1462	3.12
1000	2	2.00
-3000	1	3.00
-972	1	3.00
-960	1	4.00
100	1	3.00
900	1	3.00
1130	1	3.00
Total	1470	3.12

Payroll increase (%)

-0.01

Total salary increase

-802

- . 1462 Employee don't get any raise in salary.
- . Raise in salary does not conclude any effect on Performance rating.
- . Highest increase in salary of 1000 also don't affect performance rating of Employee.

HOME PAGE

LAST PAGE

HOME PAGE

Employee Search

All

Number of Employee	Average Working Years	Average years at company
1470	11.28	7.01
Average work life Balance	Payroll increase (%)	Average performance rating
2.76	-0.01	3.12

Employee Number	Gender	MonthlyIncome(June-2017)	MonthlyIncome(June-2018)	Performance Rating	Skills	Total Working Years	Years At Company	Work Life Bal
4	Male	2319	2319	3	Content Writing	7	0	
7	Male	11691	11691	3	Content Writing	6	2	
8	Male	5324	5324	3	Content Writing	8	7	
10	Female	3050	2090	4	Content Writing	12	1	
11	Male	16752	16752	4	Content Writing	1	1	
14	Male	19246	19246	3	Content Writing	6	5	
15	Female	5909	2909	3	Content Writing	10	9	
18	Male	6062	6062	3	Content Writing	3	2	
19	Male	4382	4382	3	Content Writing	6	4	
22	Male	6162	6162	3	Content Writing	1	1	
39	Male	2553	2553	3	Content Writing	7	1	
41	Male	5160	5160	3	Content Writing	10	10	
53	Male	4779	4779	3	Content Writing	1	1	