

Credit Card Transaction Report

Revenue

57M

Total Interest

8M

Amount

46M

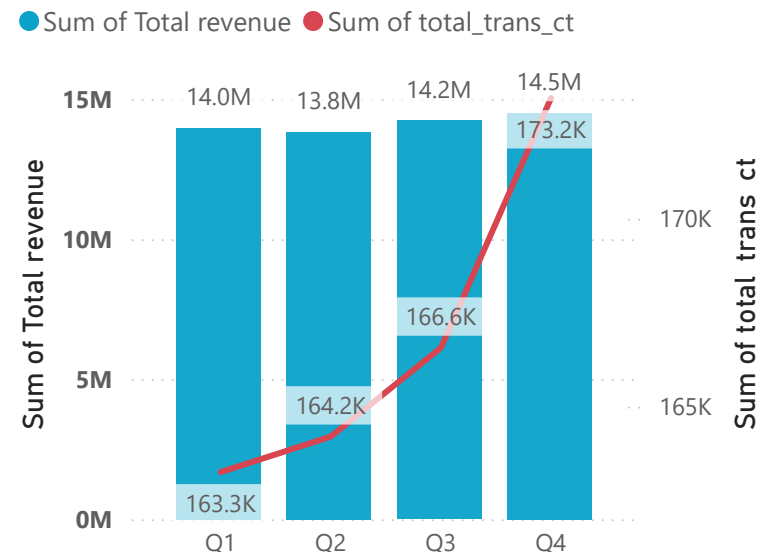
Count

667K

card_category	Sum of Total revenue	Sum of total_trans_amt	Sum of interest_earned
Blue	47188612	37840749	6614173
Silver	5659109	4647596	821923
Gold	2533682	2091362	384755
Platinum	1135608	953314	161629
Total	56517011	45533021	7982480



QTR revenue and total trans count

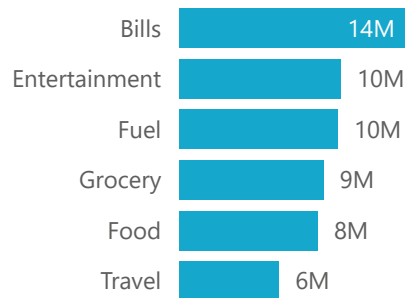


week_start_date

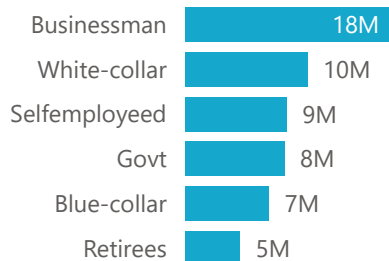
All



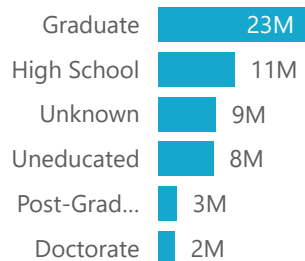
Revenue by expenditure type



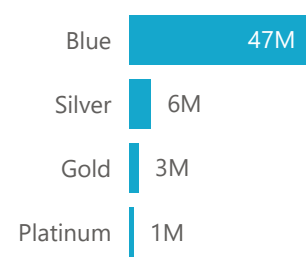
Revenue based on customer job



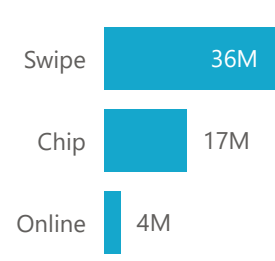
Revenue based on education level



Revenue based on card type



Revenue based on card swipe



Credit Card Customer Report

Q4

Q3

Q2

Q1

week_start_date

All

Revenue

57M

Total Interest

8M

Income

588M

CSS

3

M

31M

F

26M

Swipe

Online

Chip

Gold

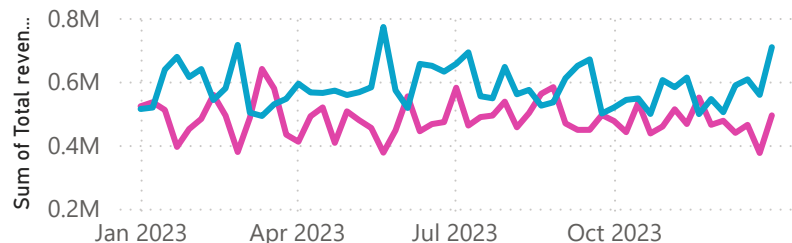
Silver

Blue

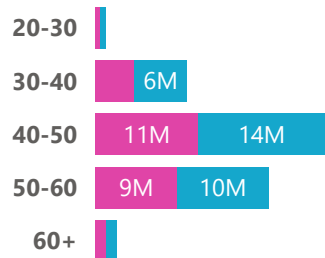
Platinum

Revenue by week

gender ● F ● M



Expenditure by Age



customer_job	Sum of interest_earned	Sum of Total revenue	Sum of income
--------------	------------------------	----------------------	---------------

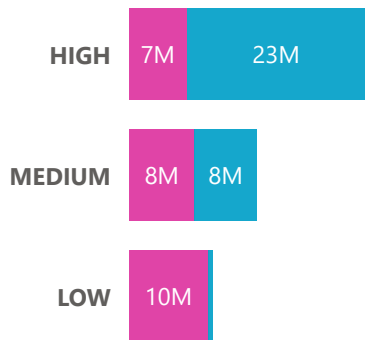
Blue-collar	967751	7040606	73516911
-------------	--------	---------	----------

Businessman	2584604	17697472	190350431
-------------	---------	----------	-----------

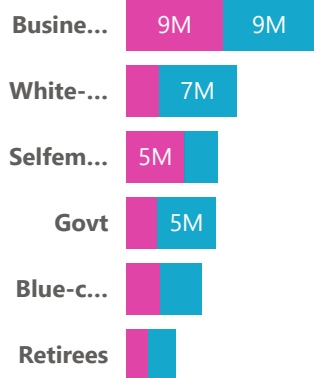
Govt	1182231	8335534	90834727
------	---------	---------	----------

Total	7982480	56517011	587599783
--------------	----------------	-----------------	------------------

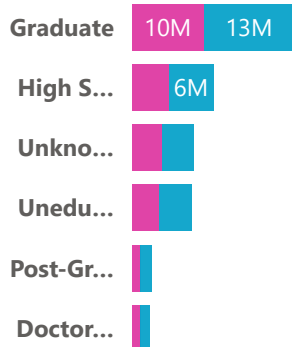
Expenditure by income



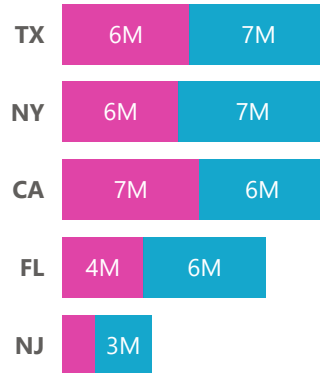
Expenditure by Job



Expenditure by education



Top 5 States



Revenue by Martial Status

