

Unveiling Mobile Phone Trends: A Data Analysis of Amazon website

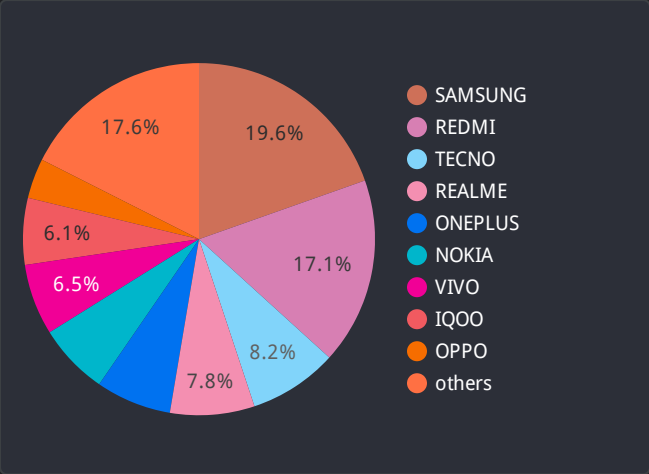
Brand Comparison: Average Rating & Price Analysis

	brand	rating ▾	price
1.	IQOO	4.21 <div></div>	30.6K <div></div>
2.	OPPO	4.09 <div></div>	16.8K <div></div>
3.	ONEPLUS	4.04 <div></div>	29.7K <div></div>
4.	REALME	4.02 <div></div>	11.7K <div></div>
5.	REDMI	3.98 <div></div>	13.6K <div></div>
1 - 5 / 9 < >			

Most Expensive Phone

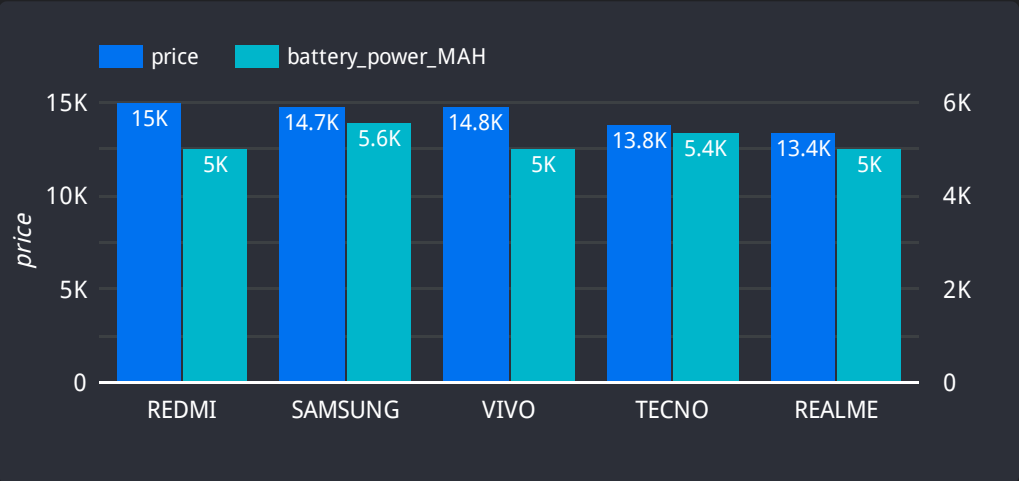
title	price...
1.. Samsung Galaxy S23 Ultra 5G (Green, 12GB, 512GB ...	134,999

Brand share



Insights into the 10k-20k Mobile Market Range

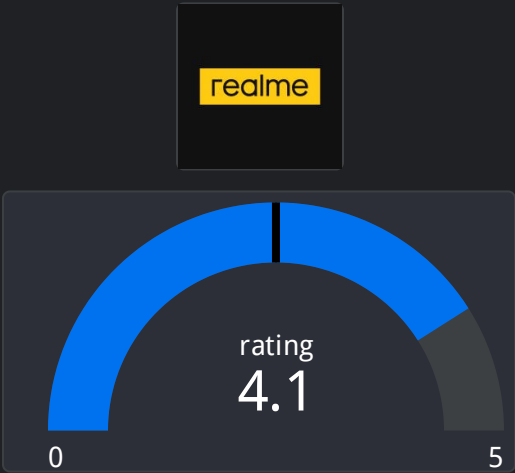
Price vs Battery Power



Top Rated Mobiles in this segment

	title	price	rating ▾
1.	Poco X5 5G (Supernova Green, 128 G...	17249	4.6 <div></div>
2.	Redmi Note 9 Shadow Black, 4GB RA...	13199	4.3 <div></div>
3.	Poco F1 by Xiaomi (Rosso Red, 6GB R...	13999	4.3 <div></div>
4.	OnePlus Nord CE 2 Lite 5G (Blue Tide, ...	18990	4.2 <div></div>
1 - 5 / 109 < >			

Top Rated Brand



screen_size_inches

5.5

item_weight_grams

193.5

Average Price Trends: 4GB vs 6GB RAM Brands

