

ROAD ACCIDENT ANALYSIS

Road Surface
All

Weather Conditions
All

Total CY Casualties

195.7K
-11.9%

Total CY Accidents

144.4K
-11.7%

Fatal Casualties

2.9K
-33.3%

Serious Casualties

27.0K
-16.2%

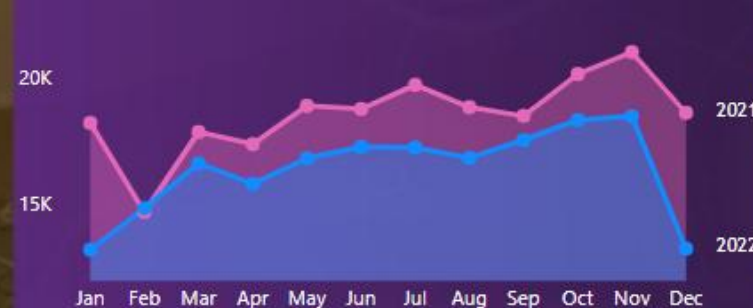
Slight Casualties

165.8K
-10.6%

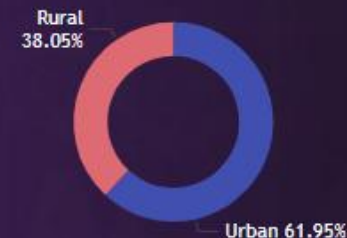
Casualties by Vehicle Type



CY Casualties VS PY Casualties



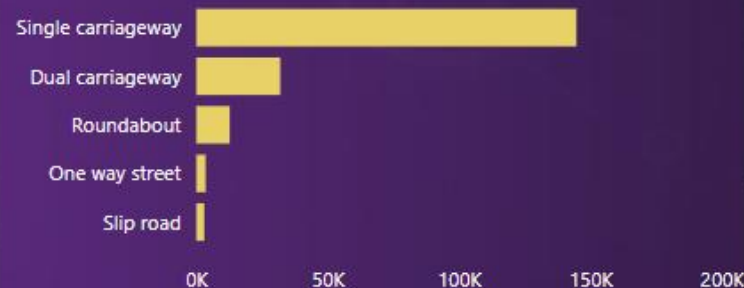
CY Casualties by Urban/Rural



Casualties by Location



CY Casualties by Road Type



CY Casualties by Urban/Rural

