

Dream Destinations Website

"Your Gateway to Unforgettable Journeys"

Presented By:

Harsh Jadhav

Date: 12/12/2024

INTRODUCTION:

Project Overview:

“A travel agency website designed to provide users with destination insights, booking functionality, and engaging visuals.”

Purpose:

“To create an interactive and responsive website for showcasing travel destinations and enabling bookings.”

Technologies Used:

HTML, CSS, JavaScript, Bootstrap, Mock APIs.

Key Features

Home Page:

- Hero section with a carousel.
- Navigation bar linking key pages.

Destinations Page:

- Top destinations with filtering and sorting.
- Ratings and “View Details” buttons.

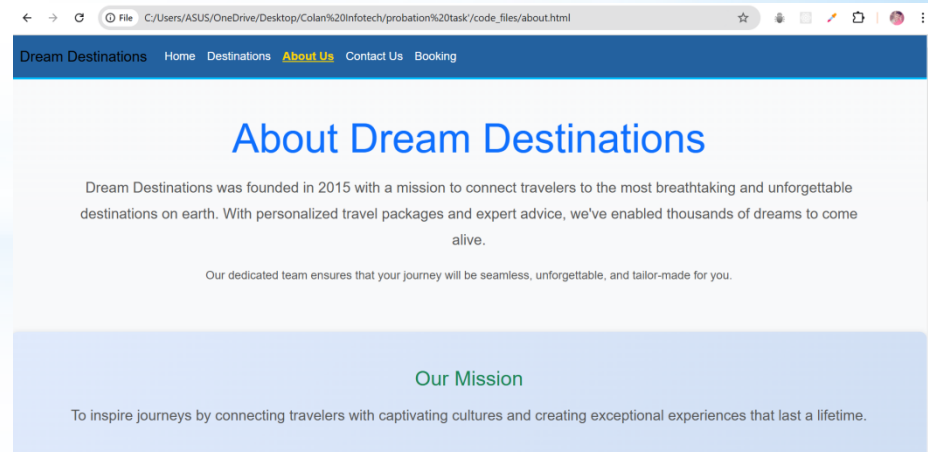
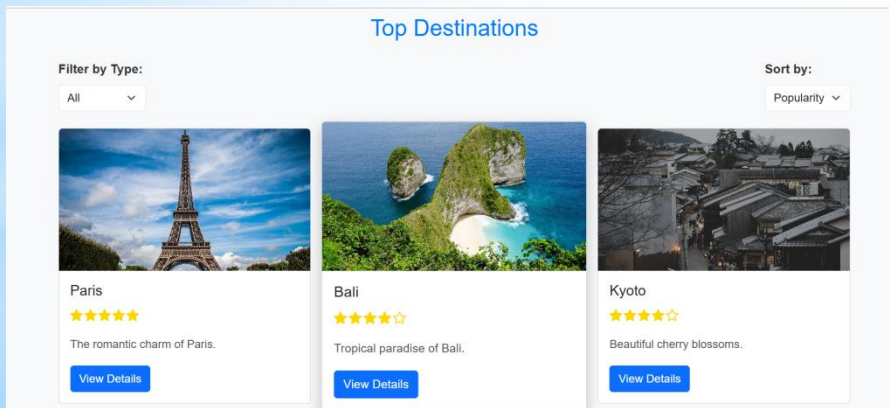
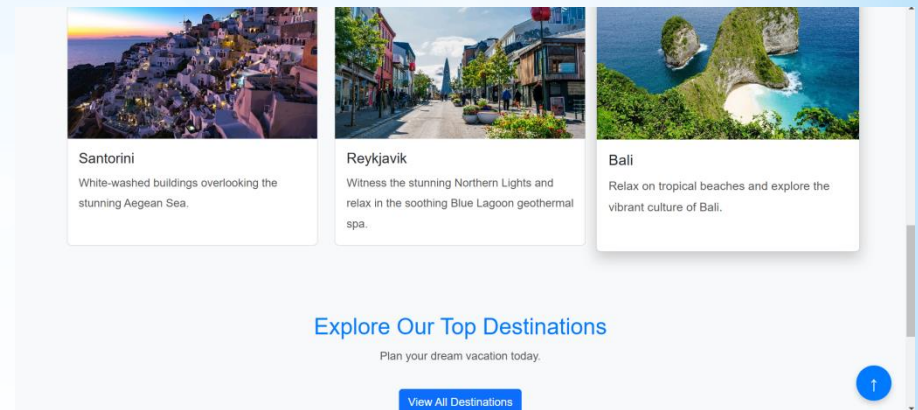
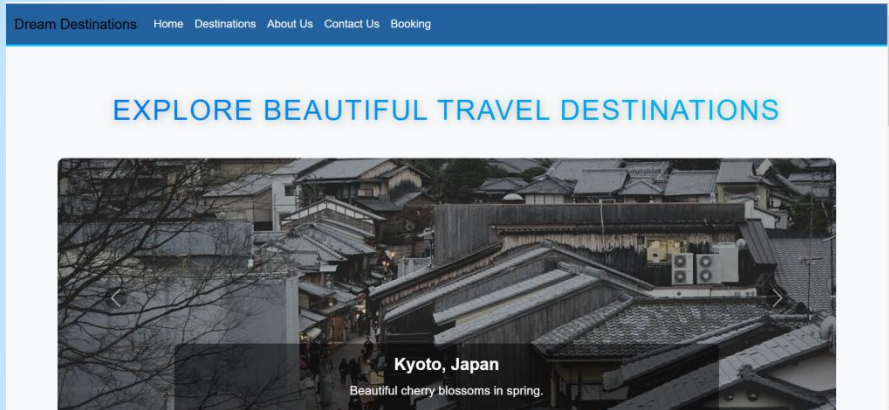
Detailed Destination Pages:

- Itineraries, packages, and booking options.

Interactive Forms:


- Real-time validation for booking and contact forms.

Website Screenshots (Desktop view)




Website Screenshots (Desktop view)


Meet Our Team



John Doe
Founder & CEO



Emily Carter
Head of Operations



Alex Johnson
Senior Travel Advisor

Frequently Asked Questions

What destinations do you cover in your packages?

Can I reschedule my booking?

Book Your Dream Vacation

Full Name
Enter your name

Email Address
example@example.com

Travel Dates
dd-mm-yyyy

Select Package
Select a package

Submit Booking

Currency Converter

Amount
1

From Currency
United States Dollar

To Currency
Indian Rupee

Converted Amount
84.87

Convert

Get in Touch

Full Name
Your Name

Email Address
example@example.com

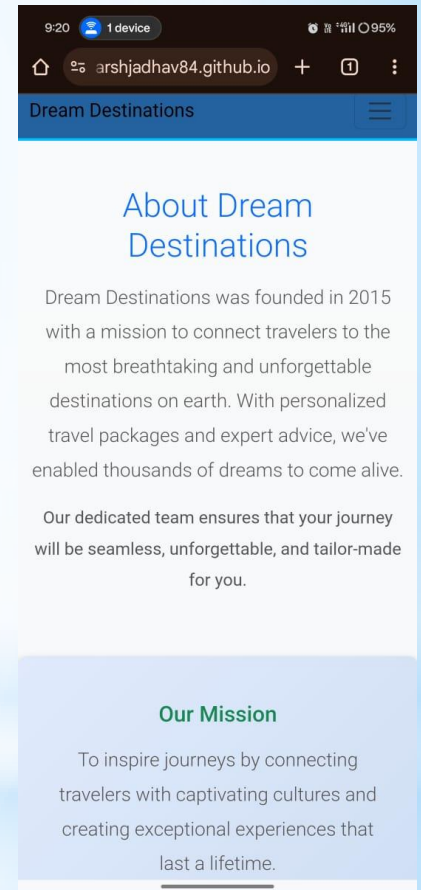
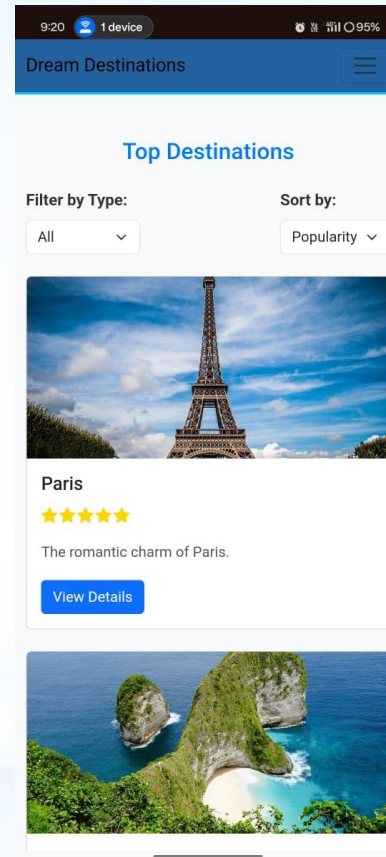
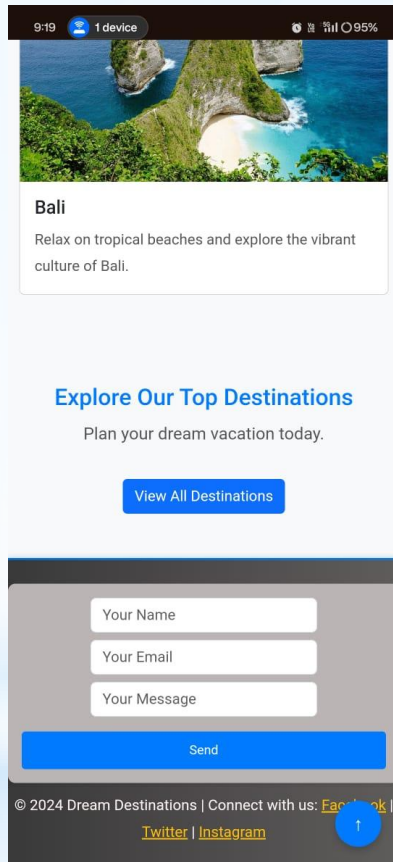
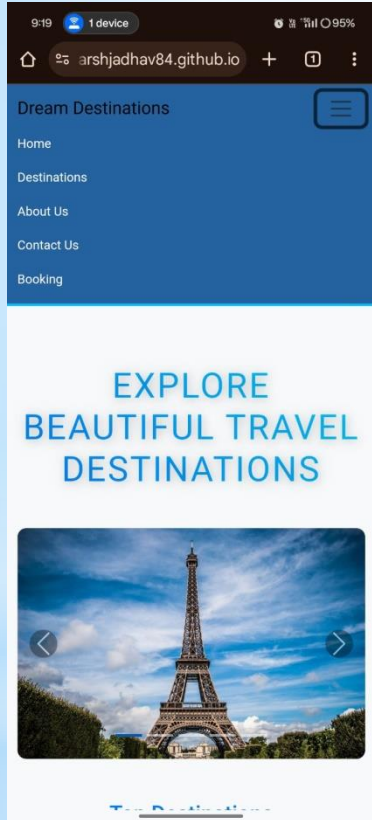
Phone Number
Your Phone Number

Subject
Reason for Contacting Us

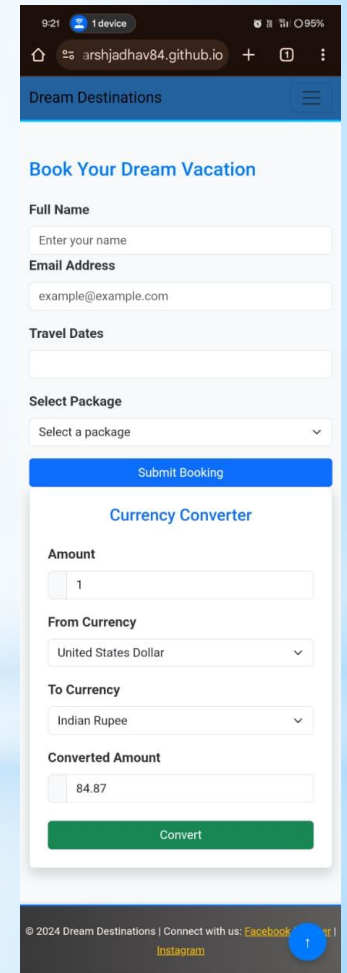
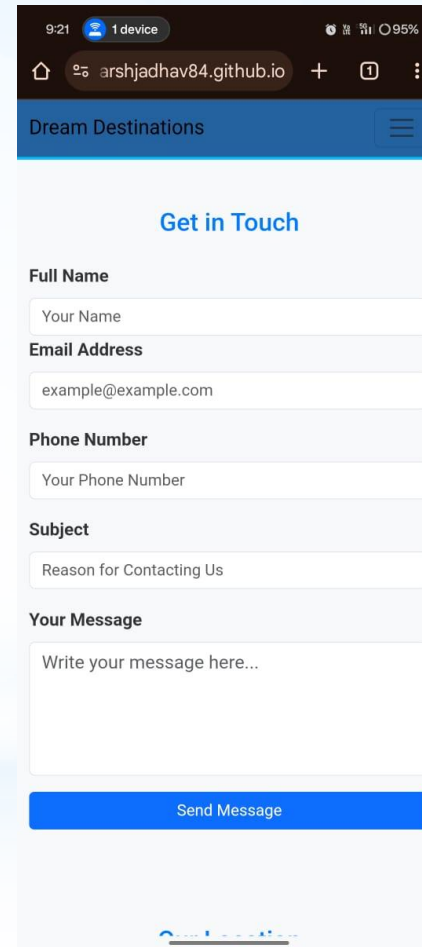
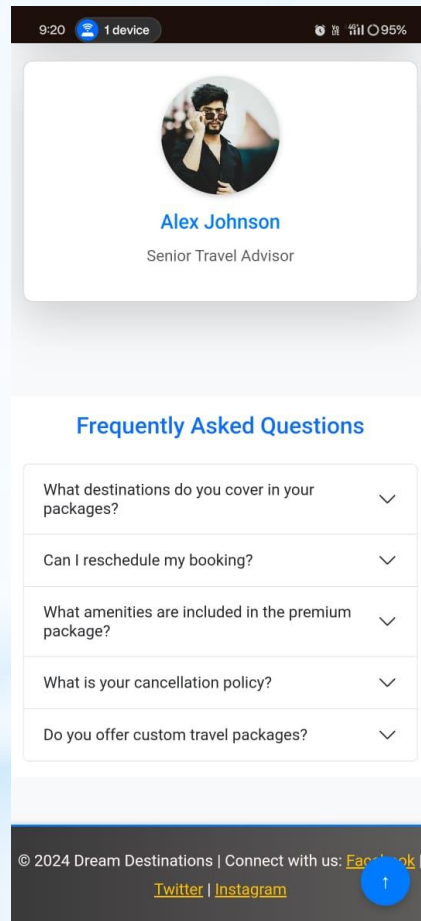
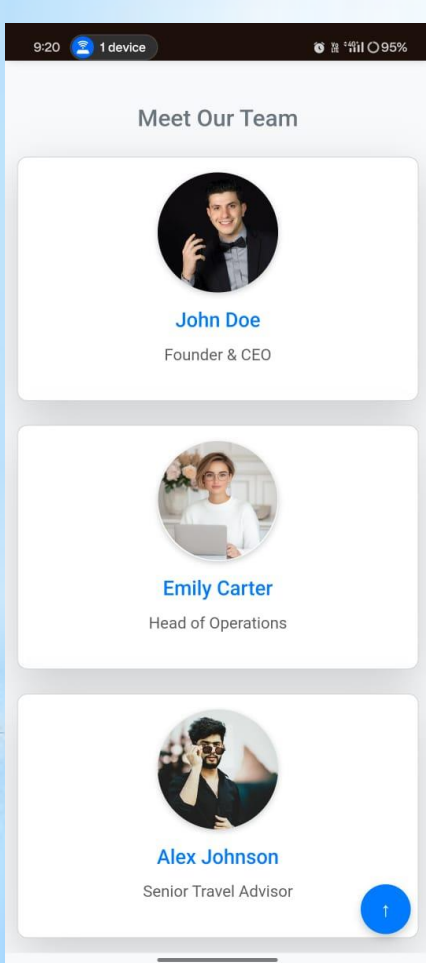
Your Message
Write your message here...

Send Message

Website Screenshots (Mobile view)



Website Screenshots (Mobile view)



Technical Feature

Asynchronous Loading:

- Scripts load efficiently using defer and DOMContentLoaded.

CSS Customizations:

- Overridden default Bootstrap styles for better visuals.
- Animations on hover and transitions.

Responsive Design:

- Fully optimized for desktop, tablet, and mobile.

Form Validation:

- Real-time input validation with meaningful error messages.

Challenges and Learning

Challenges:

- Implementing responsive design for all devices.
- Creating an intuitive user interface with real-time feedback.

Learnings:

- Improved understanding of asynchronous script loading.
- Mastery of Bootstrap's customization and responsiveness.

Conclusion

- This project demonstrates my ability to design and implement a responsive, user-friendly website tailored to real-world requirements.
- I developed skills in frontend development, problem-solving, and UI/UX design.