

Navigation

Home

Action

Detail

HR Dashboard

Total Employees

1,470



Male

882
60%



Male

588
40%

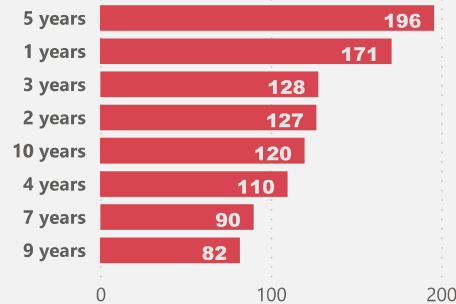
Due for promotion

72
4.9%

Not due for promotion

1,398
95.1%

Service Year



On Services

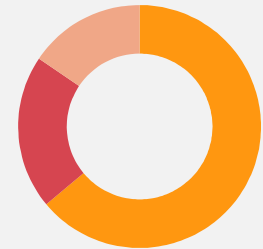
1,353
92.0%

Retrench

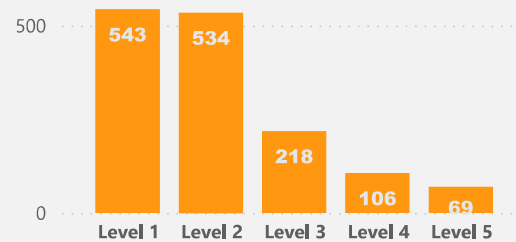
117
8.0%

Total Emp by Distance status

Very Close Close Very far



Total Emp. by Job Levels



Navigation

Home

Action

Detail



HR Dashboard

Total Employees

1,470



Male

882
60%



Male

588
40%

Employee name	Due for promotion
Adelaide L Harrop	1
Aiko Blossom	1
Alexis Q Grose	1
Aliza X Sammons	1
America V Lobel	1
Amiee Z Chaffins	1
Andrew Detweiler	1
Brendon E Mone	1
Buck H Rancourt	1
Candelaria Zajicek	1
Carlotta T Ryles	1
Carmelia E Bergeron	1
Carolin T Loya	1
Carolynn V Moynihan	1
Cecily D Houser	1
Celine Baskin	1
Total	72

Employee name	Retrenchment
Adalberto W Creek	1
Adelaide L Harrop	1
Alexis Q Grose	1
Allyn O Farrior	1
America V Lobel	1
Amiee Z Chaffins	1
Andrew Detweiler	1
Asa E Kunze	1
August C Navarette	1
Bell N Molinaro	1
Bennie E Manfredi	1
Benny S Brinker	1
Bernie M Kish	1
Brendon E Mone	1
Bridget D Spadaro	1
Buck H Rancourt	1
Total	117

These employees
need to be promoted
or retired.

Navigation

Home

Action

Detail

HR Dashboard

Total Employees

1,470



Male

882
60%

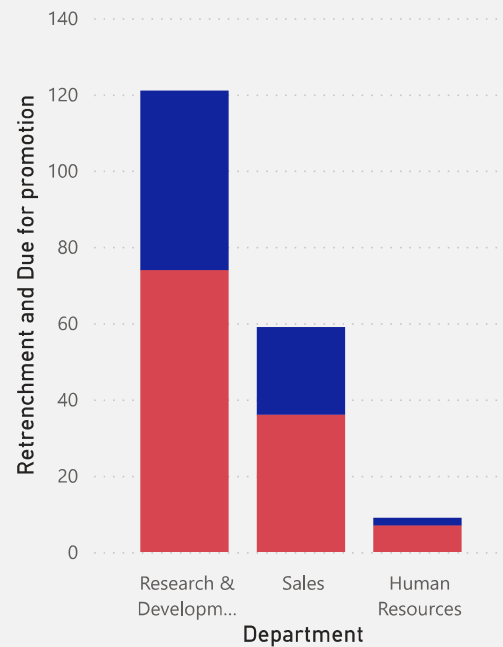


Male

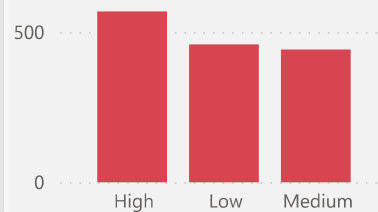
588
40%

Retrenchment and Due for promotion by Department

Retrenchment Due for promotion



Total Emp by Job Satisfaction



Total Emp by OverTime

No Yes



High Rated

84.63%

Low Rated

15.37%

JobRole	Total Emp	Retrenchment	Due for promotion
Healthcare Representative	131	13	16
Human Resources	52	1	
Laboratory Technician	259	5	3
Manager	102	44	22
Manufacturing Director	145	9	4
Research Director	80	20	8
Total	1,470	117	72