

Credit Card Transaction Report

Week_Start_Date

All

Q4

Q3

Q2

Q1

M

F

Platinum

Blue

Silver

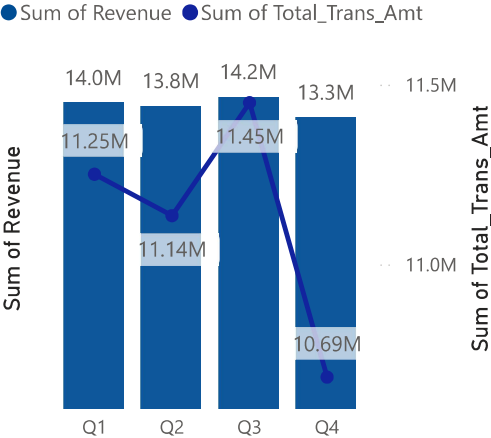
Gold

High

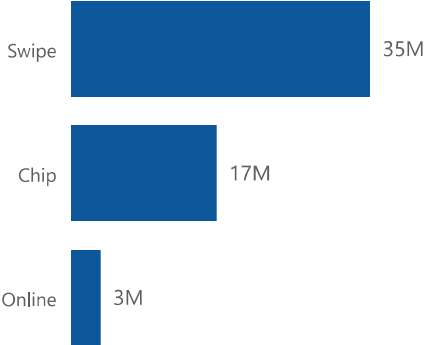
Medium

Low

QTR Revenue and Total Trans Count



Revenue by Chip



Revenue

55M

Transc Amount

45M

Total Interest

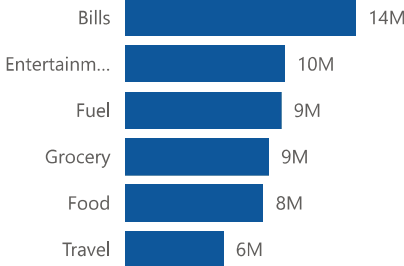
8M

Transc. Count

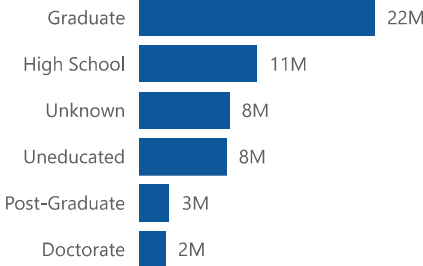
656K

Card_Category	Sum of Revenue	Sum of Total_Trans_Amt	Sum of Interest_Earned
Blue	46,139,397.74	36957875	6,495,887.74
Gold	2,454,072.16	2024078	373,784.16
Platinum	1,135,608.05	953314	161,629.05
Total	55,315,410.23	44522013	7,843,382.23

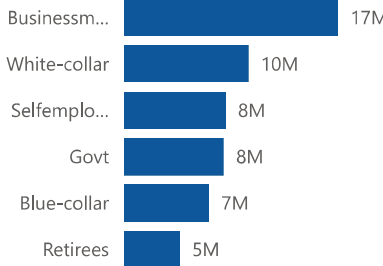
Revenue by Exp Type



Revenue by Education Level



Revenue by Customer Job



Revenue by Card Category

