

# Credit Card Transaction Report

Week\_Start\_Date

All

F

M

Low

Med

High

Revenue

57M

Total Interest

8.0M

Amount

46M

TransCount

667K

Card\_Category Sum of Revenue Sum of Total\_Trans\_Amt Sum of Interest\_Earned

Blue 47188612 37840749 6614173

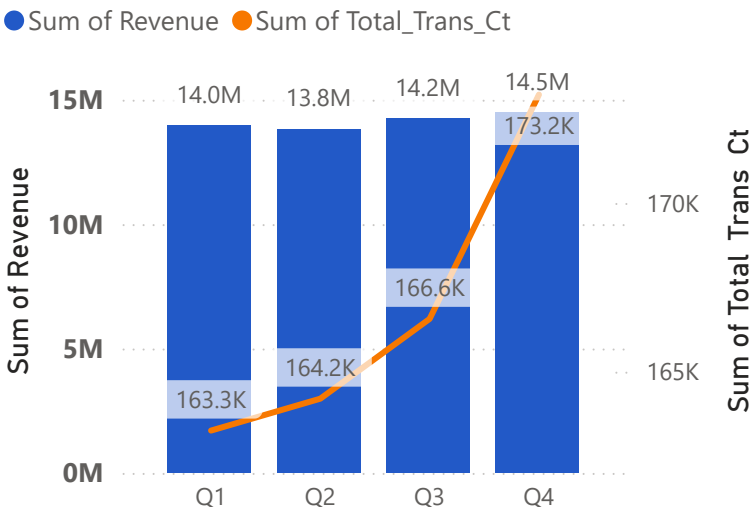
Silver 5659109 4647596 821923

Gold 2533682 2091362 384755

Platinum 1135608 953314 161629

Total 56517011 45533021 7982480

QTR Revenue and Total Trans count



Q4

Q3

Q2

Q1

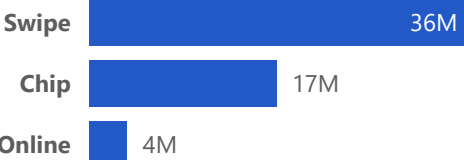
Gold

Silver

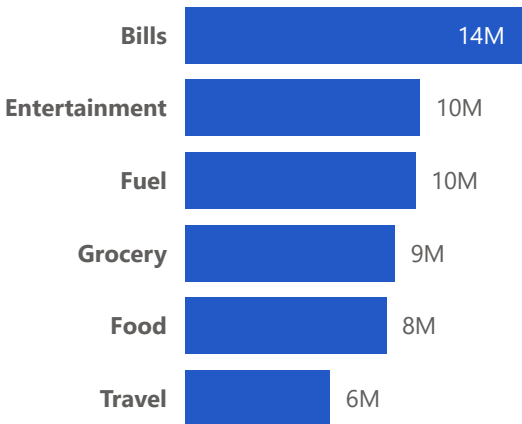
Blue

Platinu...

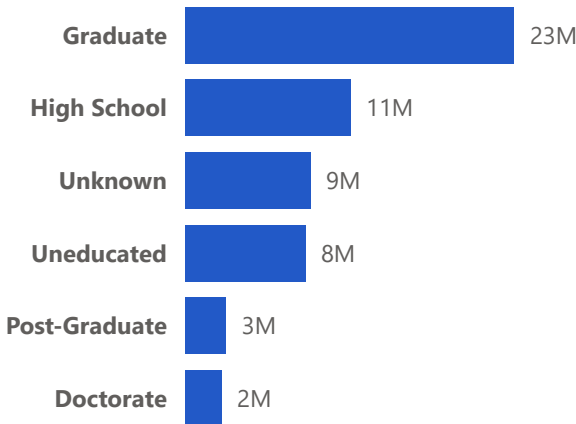
Revenue by Customer job



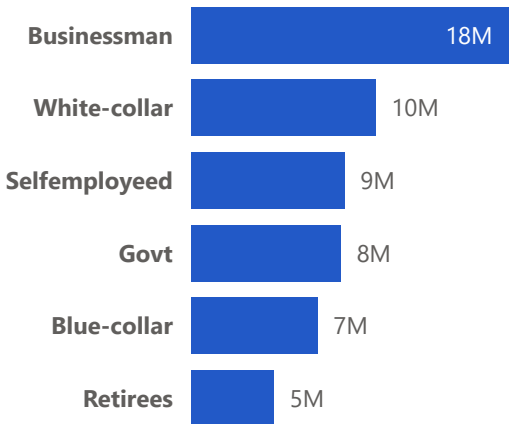
Revenue by Expenditure type



Revenue by Education Type



Revenue by Customer job



Revenue by Card Category

