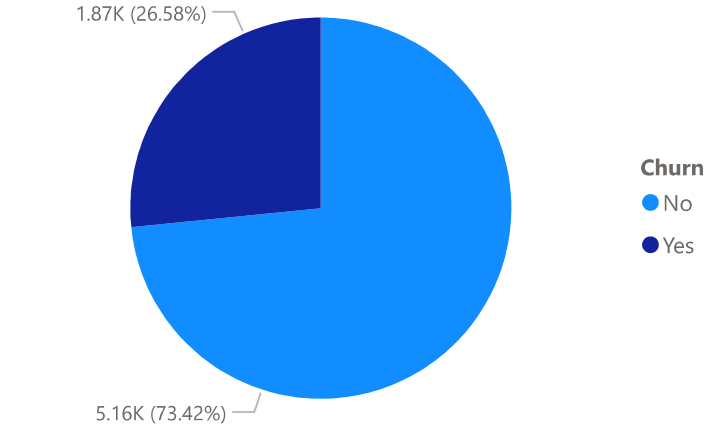
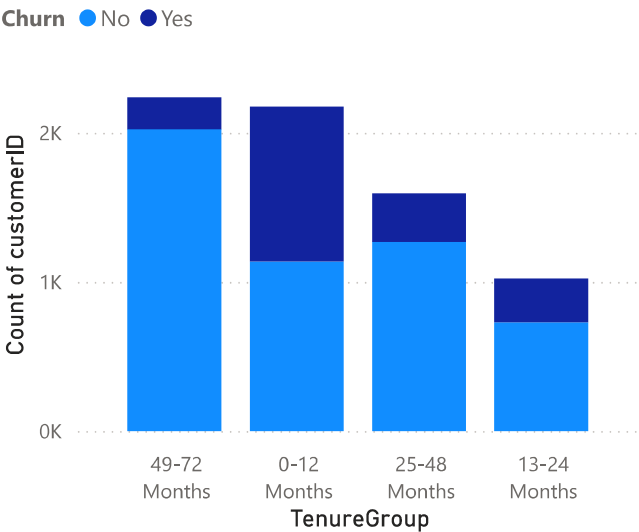


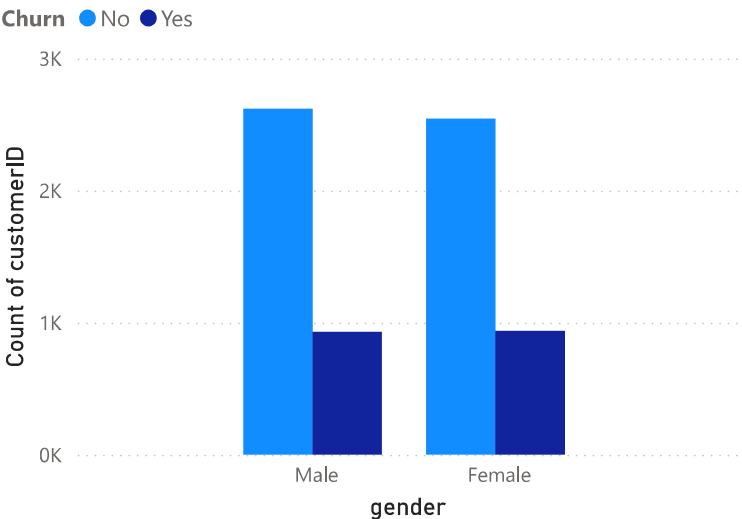
Count of Churn by Churn



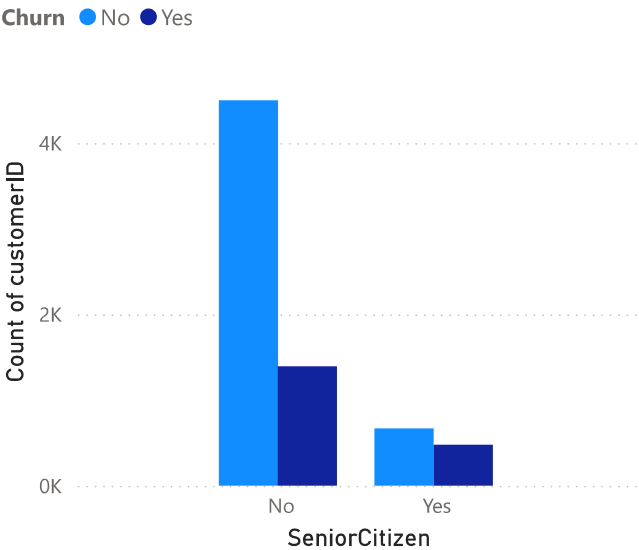
Count of customerID by TenureGroup and Churn



Count of customerID by gender and Churn



Count of customerID by SeniorCitizen and Churn



# Telecom Customer Churn Report

- Contract
- ☐ Two year
  - ☐ One year
  - ☐ Month-to-month

- InternetService
- ☐ DSL
  - ☐ Fiber optic
  - ☐ No

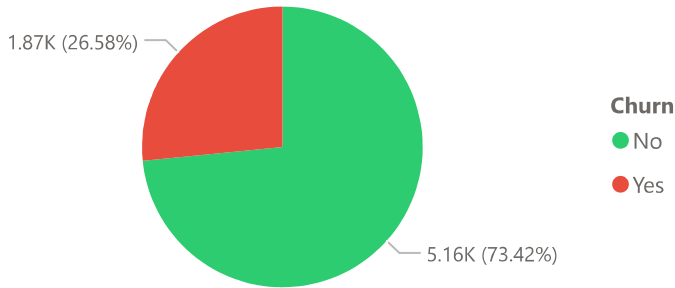
- TenureGroup
- ☐ 0-12 Months
  - ☐ 13-24 Months
  - ☐ 25-48 Months
  - ☐ 49-72 Months

- PaymentMethod
- ☐ Bank transfer (automatic)
  - ☐ Credit card (automatic)
  - ☐ Electronic check
  - ☐ Mailed check

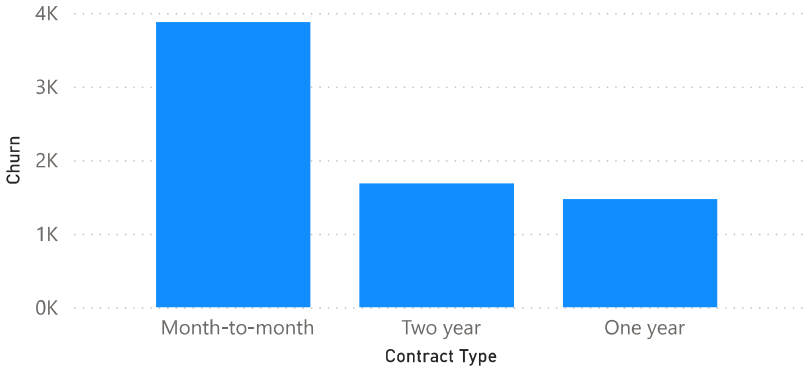
- SeniorCitizen
- ☐ No
  - ☐ Yes

Total Customers	Churned_Customers	Churn_Rate (%)	Average Tenure	Average Monthly Charges
7.032K	2K	26.58	32.42	64.80

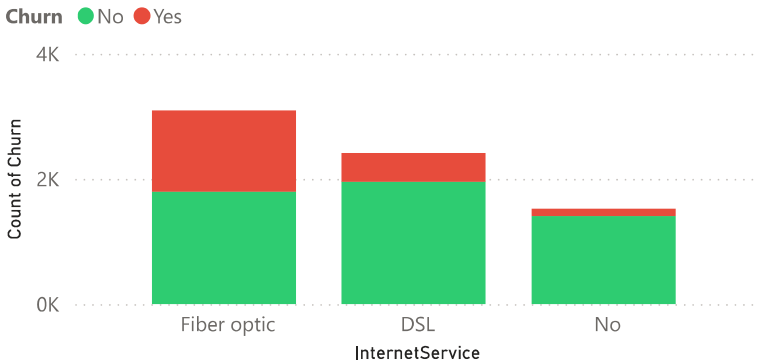
Churn Distribution by Churn



Churn by Contract Type



Count of Churn by InternetService and Churn



Count of Churn by TenureGroup

