



Summary

Overview

Details

State

All

Grade

All

Purpose

All

BANK LOAN REPORT | SUMMARY

Total Loan Applications

38.6K

MTD
4.3K

MoM
15.8%

Total Funded Amount

\$435.8M

MTD
\$54.0M

MoM
13.0%

Total Amount Received

\$473.1M

MTD
\$58.1M

MoM
15.8%

Average Interest Rate

12.0%

MTD
12.4%

MoM
3.5%

Average DTI

13.3%

MTD
13.7%

MoM
2.7%

GOOD LOAN ISSUED

Good Loan Applications

33.2K

Good Loan Funded Amount

\$370.2M

Good Loan Received Amount

\$435.8M

BAD LOAN ISSUED

Bad Loan Applications

5.3K

Bad Loan Funded Amount

\$65.5M

Bad Loan Received Amount

\$37.3M

13.8%

LOAN STATUS

Loan Status	Total Loan Applications	Total Funded Amount	Total Amount received	MTD Funded Amount	MTD Received Amount	Average Interest rate	Average DTI
Current	1098	\$1,88,66,500	\$2,41,99,914	\$39,46,625	\$49,34,318	15.10%	14.72%
Charged Off	5333	\$6,55,32,225	\$3,72,84,763	\$87,32,775	\$53,24,211	13.88%	14.00%
Fully Paid	32145	\$35,13,58,350	\$41,15,86,256	\$4,13,02,025	\$4,78,15,851	11.64%	13.17%
Grand Total	38576	\$43,57,57,075	\$47,30,70,933	\$5,39,81,425	\$5,80,74,380	12.05%	13.33%



Summary

Overview

Details

Select Measure

Total Loan Applica... >

State

All >

Grade

All >

Good Vs Bad Loan

All >

BANK LOAN REPORT | OVERVIEW

Total Loan Applications

38.6K

MoM

15.8%

MTD

4.3K

Total Funded Amount

\$435.8M

MoM

13.0%

MTD

\$54.0M

Total Amount Received

\$473.1M

MoM

15.8%

MTD

\$58.1M

Average Interest Rate

12.0%

MoM

3.5%

MTD

12.4%

Average DTI

13.3%

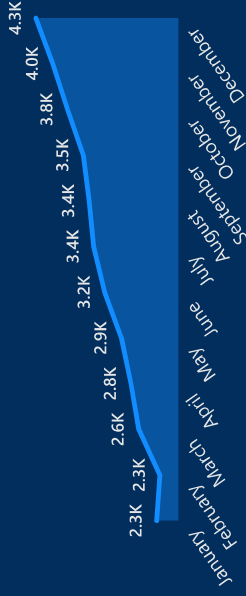
MoM

2.7%

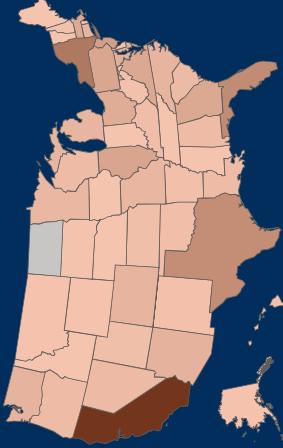
MTD

13.7%

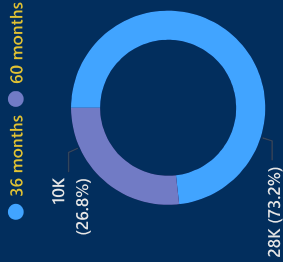
Total Loan Applications by Month



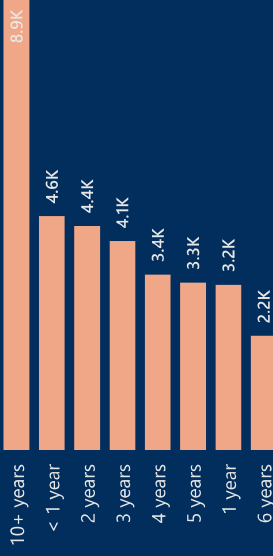
Total Loan Applications by State



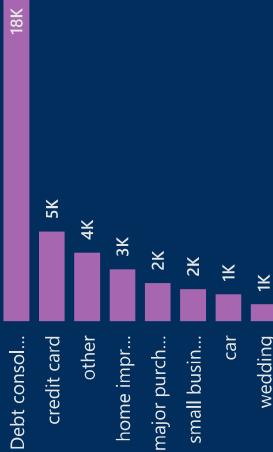
Total Loan Applications by Term




Total Loan Applications by Employee Length



Total Loan Applications by Purpose



Total Loan Applications by Home Ownership





Summary

Overview

Details

Select Measure

Total Loan Applica...

State

All

Grade

All

Good Vs Bad Loan

All

BANK LOAN REPORT | DETAILS

Total Loan Applications

38.6K

MTD
4.3K

MoM
15.8%

Total Funded Amount

\$435.8M

MTD
\$54.0M

MoM
13.0%

Total Amount Received

\$473.1M

MTD
\$58.1M

MoM
15.8%

Average Interest Rate

12.0%

MTD
12.4%

MoM
3.5%

Average DTI

13.3%

MTD
13.7%

MoM
2.7%

id	Purpose	Home Ownership	Grade	Sub Grade	Issue Date	Funded Amount	Int Rate	Installment	Amount received
54734	Debt consolidation	RENT	B	B4	09 August 2021	\$25,000	0.12	829.10	\$29,330
55742	credit card	RENT	B	B5	08 May 2021	\$7,000	0.11	228.22	\$8,216
57416	Debt consolidation	RENT	C	C3	09 November 2021	\$10,800	0.14	366.86	\$13,208
58915	Debt consolidation	RENT	B	B3	08 April 2021	\$7,500	0.10	162.34	\$5,844
61419	Debt consolidation	RENT	D	D2	10 February 2021	\$5,600	0.15	194.02	\$6,475
62102	Debt consolidation	RENT	B	B1	10 April 2021	\$3,200	0.10	103.08	\$3,414
66431	Debt consolidation	RENT	B	B5	09 February 2021	\$2,525	0.12	84.12	\$3,028
66943	Debt consolidation	RENT	B	B4	10 August 2021	\$2,800	0.11	61.57	\$3,144
68381	Debt consolidation	RENT	A	A5	08 March 2021	\$6,625	0.09	209.54	\$7,542
68926	moving	RENT	D	D2	08 August 2021	\$2,300	0.13	77.69	\$2,797
69168	major purchase	RENT	E	E4	08 April 2021	\$5,000	0.15	173.65	\$6,251
69550	Debt consolidation	RENT	D	D3	10 May 2021	\$11,200	0.15	268.40	\$15,924
69924	credit card	RENT	D	D4	08 March 2021	\$10,000	0.14	339.60	\$12,225
69990	credit card	RENT	A	A5	10 February 2021	\$15,500	0.08	484.85	\$17,438
70348	Debt consolidation	RENT	C	C5	08 March 2021	\$9,600	0.12	320.19	\$11,341
88854	house	RENT	A	A2	07 August 2021	\$5,000	0.07	155.38	\$5,174
90665	credit card	RENT	C	C1	07 July 2021	\$8,500	0.10	275.38	\$9,913
98276	educational	RENT	A	A3	07 July 2021	\$5,400	0.08	168.60	\$6,069