

Harsha-e-commerce sales Dashboard

State

All

Quarter

Qtr 1

Qtr 2

Qtr 3

Qtr 4

438K

Sum of Amount

121K

Sum of avg ord v...

37K

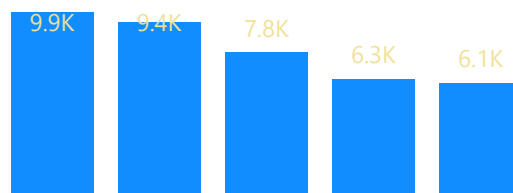
Sum of Profit

5615

Sum of Quantity

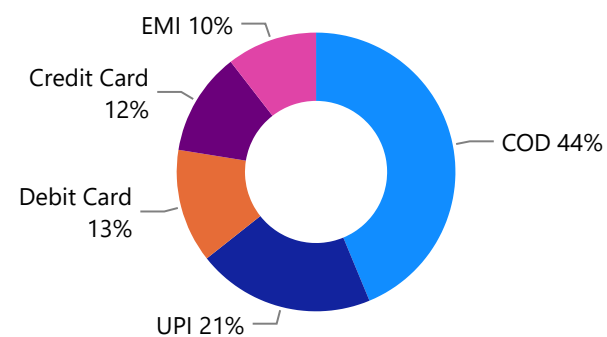
Sum of Amount by CustomerName

Sum of Amount



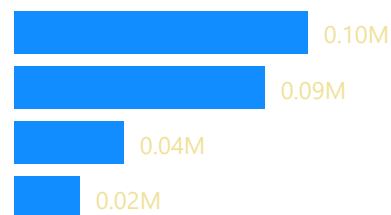
CustomerName

Sum of Quantity by PaymentMode



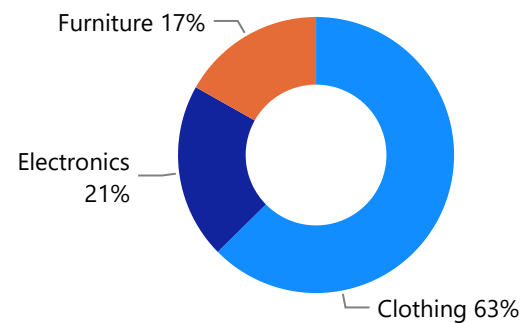
Sum of Amount by State

State



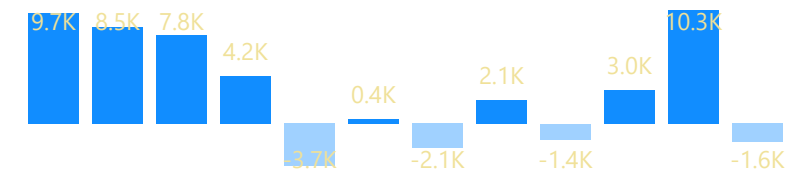
Sum of Amount

Sum of Quantity by Category



Sum of Profit by Month

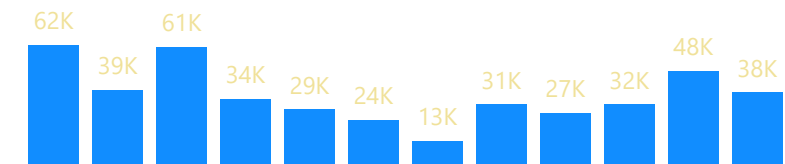
Sum of Profit



Month

Sum of Amount by Month

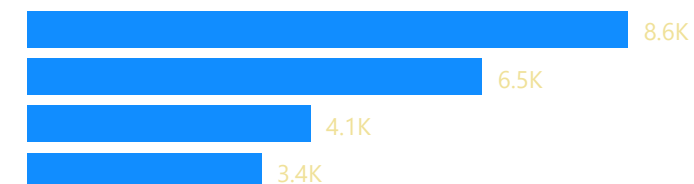
Sum of Amount



Month

Sum of Profit by Sub-Category

Sub-Category



Sum of Profit