

Credit Card Transaction Report

Revenue

55M

Total Interest

8M

Trans Amount

45M

Trans Count

656K

Card_Category	Sum of Revenue	Sum of Total_Trans_Amt	Sum of Interest_Earned
Platinum	1135608	953314	161629
Gold	2454072	2024078	373784
Silver	5586332	4586746	812081
Blue	46139398	36957875	6495888
Total	55315410	44522013	7843382

Q4

Q3

Q2

Q1

Week_Start_Date

All

F

M

Silver

Blue

Gold

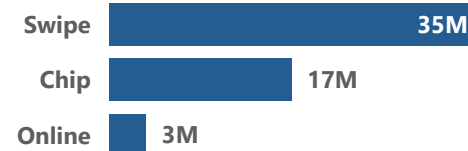
Platinum

Med

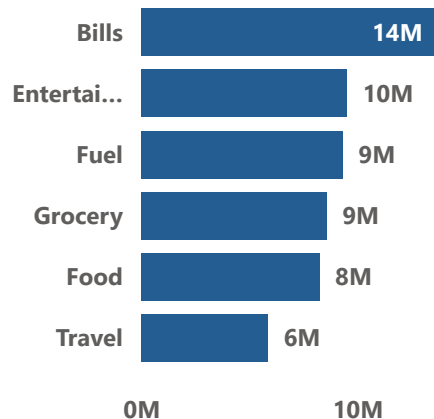
Low

High

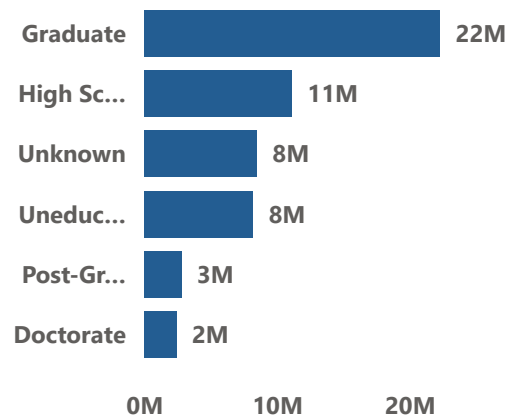
Revenue by Expenditure



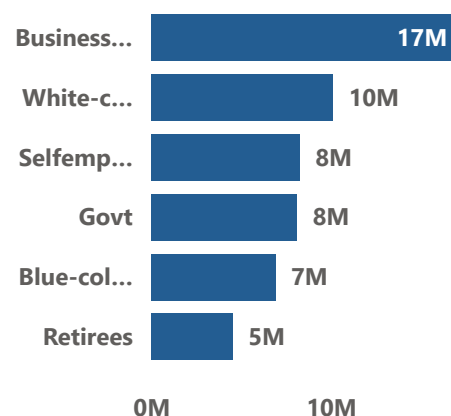
Revenue by Expenditure



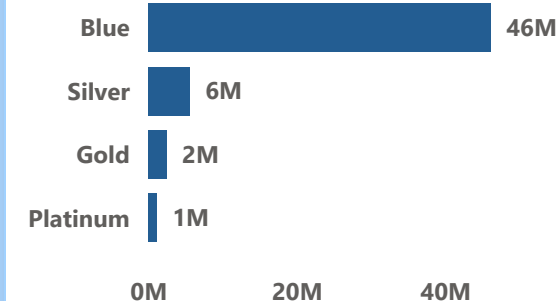
Education by Expenditure



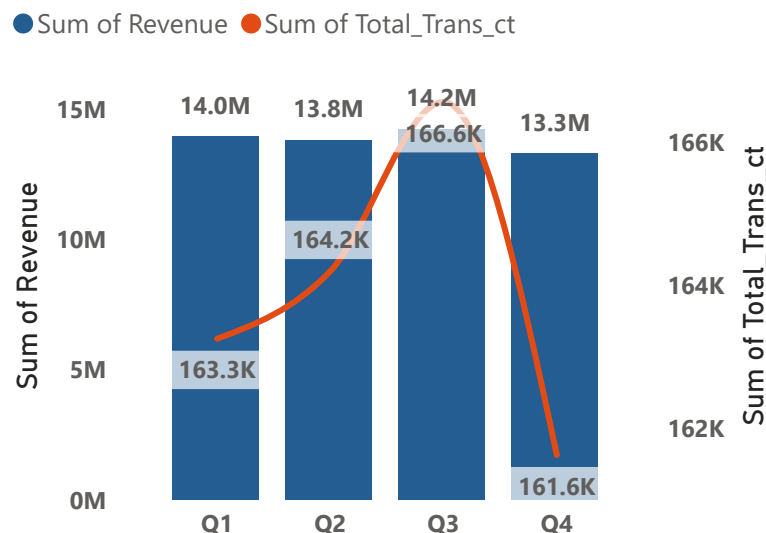
Job by Expenditure



Revenue by Card Category



Qtr Revenue and total trans count



Credit Card Customer Report

Revenue

55M

Interest

8M

Income

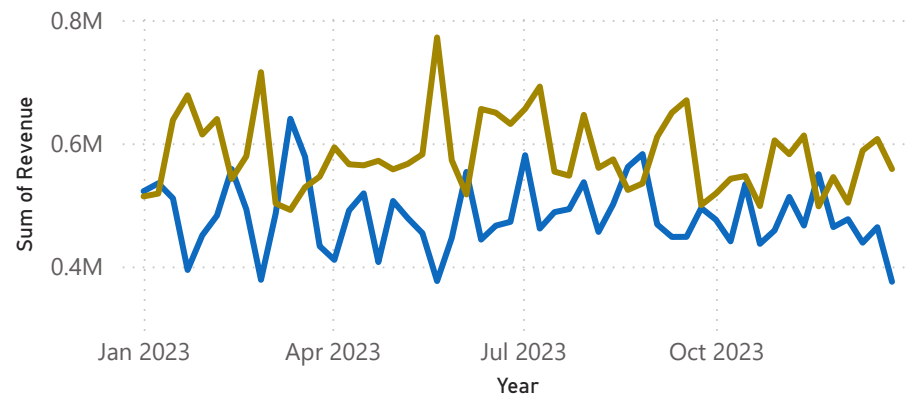
576M

CSS


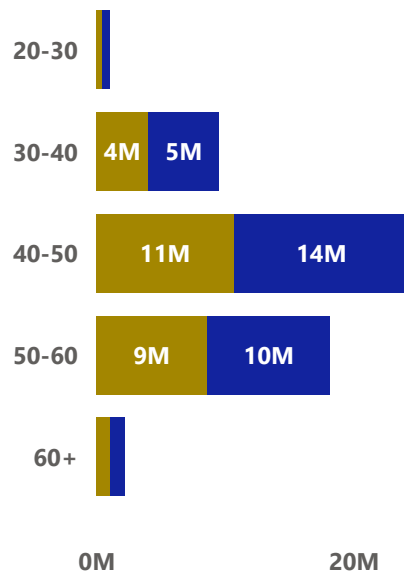
3.19

Revenue by Week

Gender ● F ● M



Revenue by Age Group



Week_Start_Date

All

Silver

Blue

Gold

Platinum

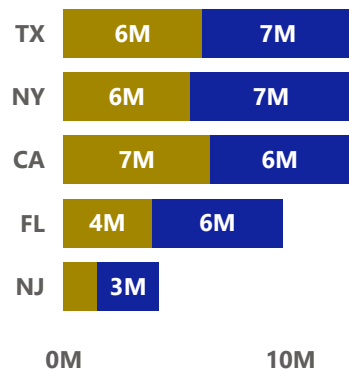
Swipe

Online

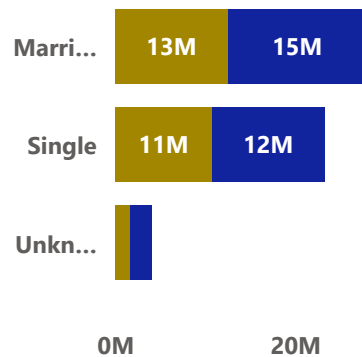
Chip

Customer_Job	Sum of Revenue	Sum of Interest_Earned	Sum of Income
Businessman	17387832	2539390	186959
White-collar	10114656	1441074	103930
Govt	8111701	1160016	88773
Selfemployeed	8261758	1119742	75313
Blue-collar	6904279	952801	72262
Total	55315410	7843382	575914

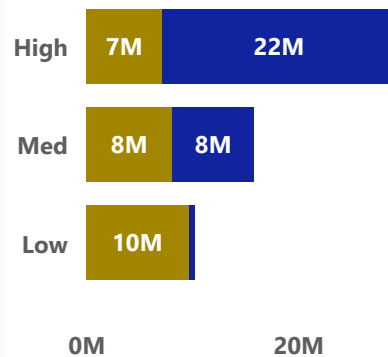
Top 5 States by Revenue



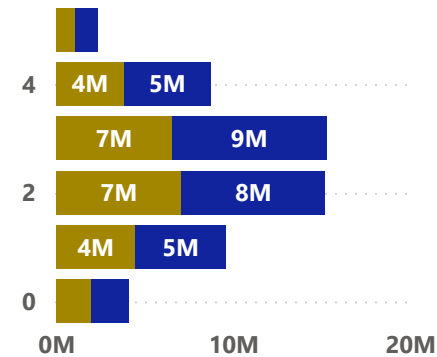
Revenue by Marital Status



Revenue by Income Group



Revenue by Dependent Count



Revenue by Education

