

Credit Card Transaction Report

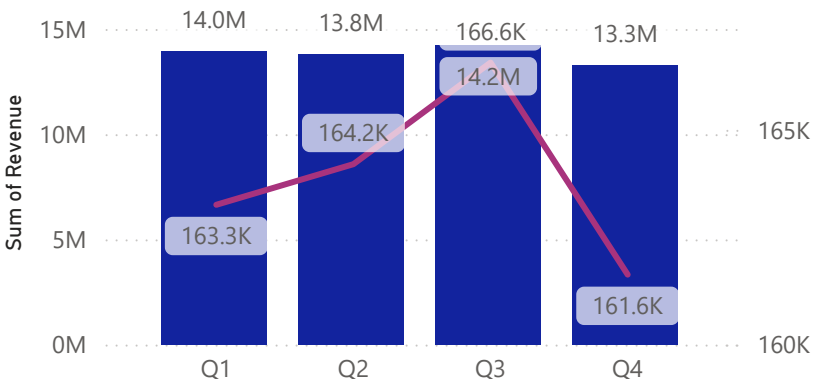
Silver Blue Gold Platinum

week_start_date

All

QTR Revenue and Total Transaction Count

Sum of Revenue Sum of total_trans_ct



Q4

Q3

Q2

Q1

Med

Low

High

F

M

Revenue by Use Chip

Swipe

35M

Chip

17M

Online

3M

Transaction Amount

45M

Transaction Count

656K

Total Revenue

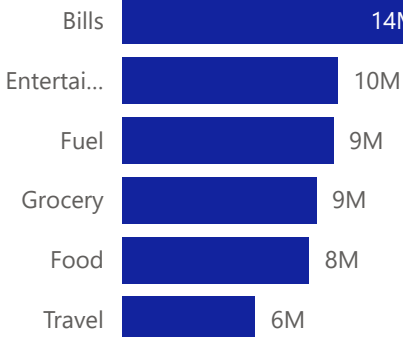
55M

Total Interest

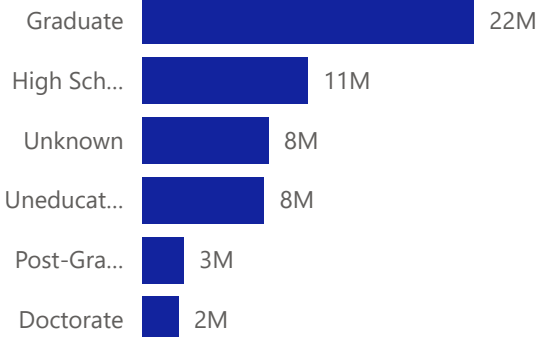
7.84M

card_category	Sum of Revenue	Sum of total_trans_amt	Sum of interest_earned
Blue	46139398	36957875	64,95,887.74
Silver	5586332	4586746	8,12,081.28
Gold	2454072	2024078	3,73,784.16
Platinum	1135608	953314	1,61,629.05
Total	55315410	44522013	78,43,382.23

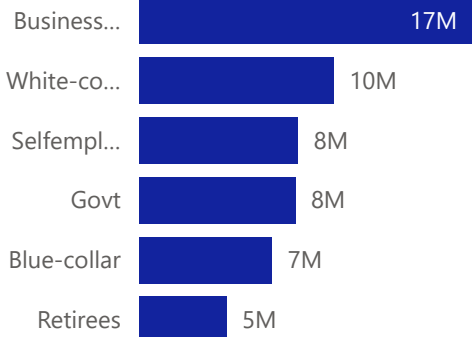
Revenue by Expenditure Type



Revenue by Education Level



Revenue by Customer Job



Revenue by Card Category

