

# Sales Dashboard

Day

All

2003

2005

CUSTOMERNAME

All

STATUS

All

CITY

All



10.03M

Total Sales



+22%  
YoY Growth

99K

Quantity Sold

\$83.66

Average Price

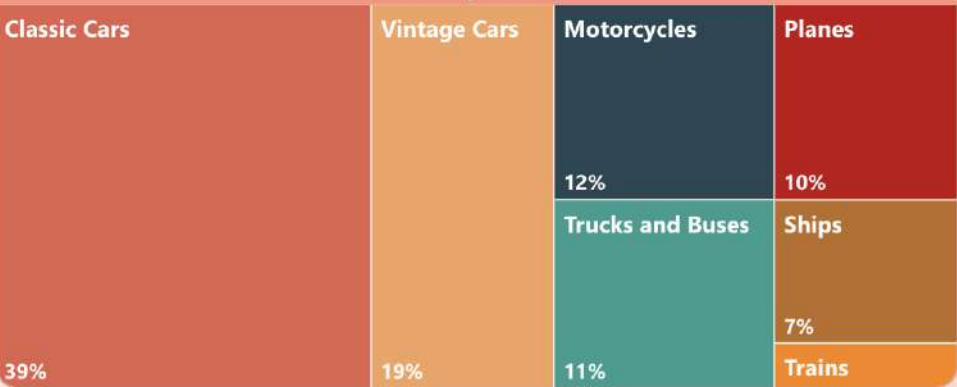
2823

Total Line Items

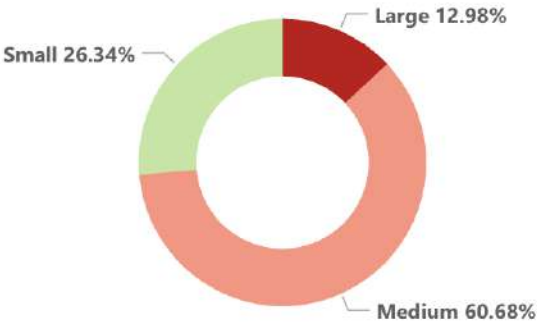
Total Sales by Month



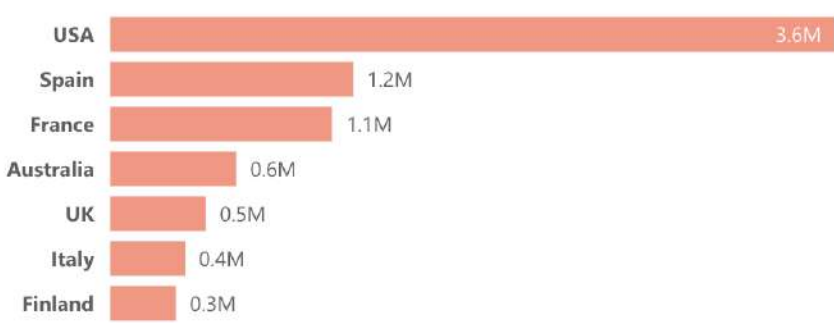
Total Sales by Product Line




Total Sales by Size




Total Sales by Country



>  Calendar

>  Location


✓  Measure

☐  $\Sigma$  COUNTRY


☐  Sales % of Total

☐  Sales Last Year

☐  Sum of QUANTITYORDERED YoY%

☐  Total Sales

☐  Total Sales Last Month

☐  Total Sales YoY%

☐  $\Sigma$  TotalSales

>  sales\_data\_sample