

Cucumber Report

Sep 14, 2024, 1:07:10 AM

Start : Sep 14, 1:05:21.585 AM

End : Sep 14, 1:07:10.019 AM

Duration : 1 m 48.434 s

Features

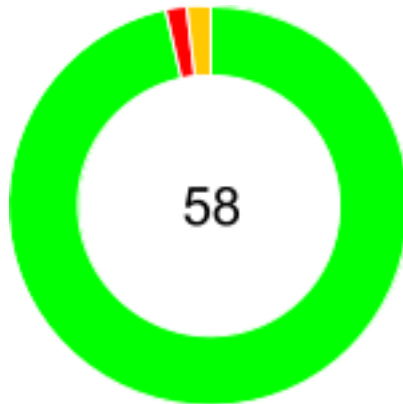
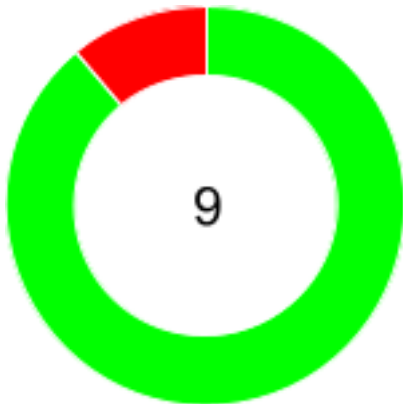
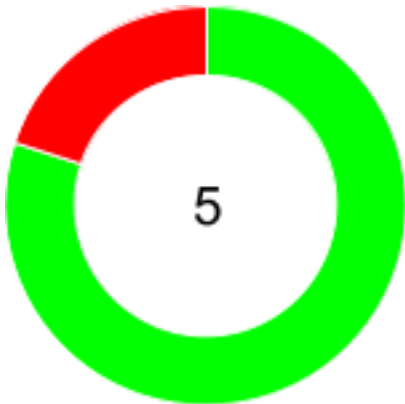
Scenarios

Steps

PASSED - 4
FAILED - 1
SKIPPED - 0

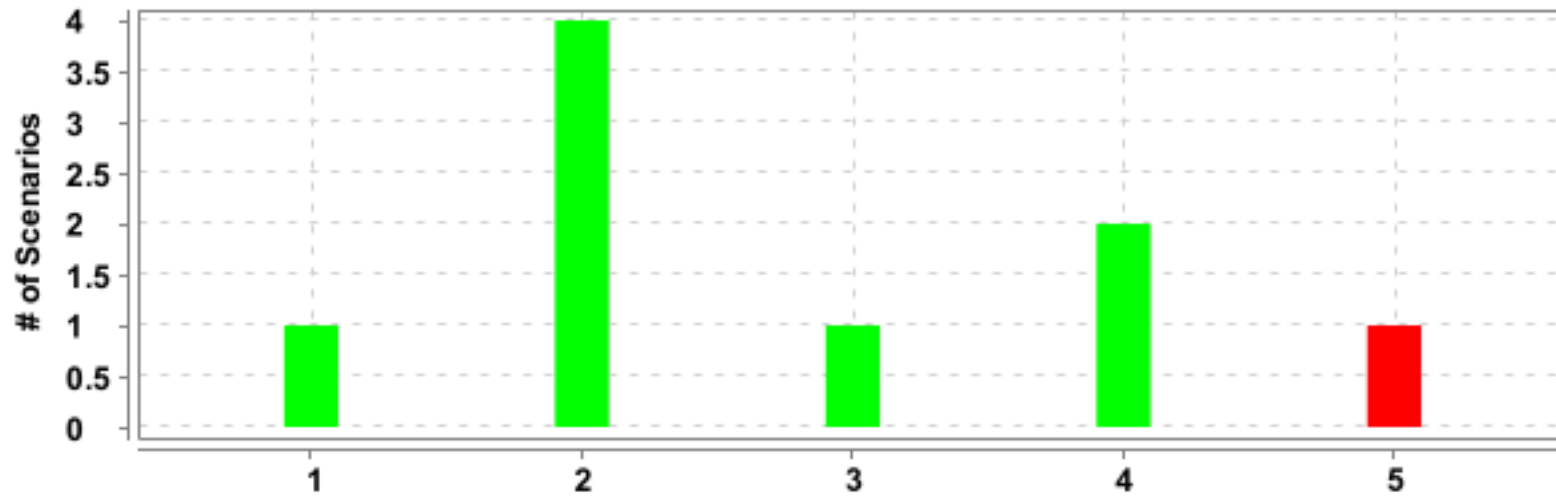
PASSED - 8
FAILED - 1
SKIPPED - 0

PASSED - 56
FAILED - 1
SKIPPED - 1

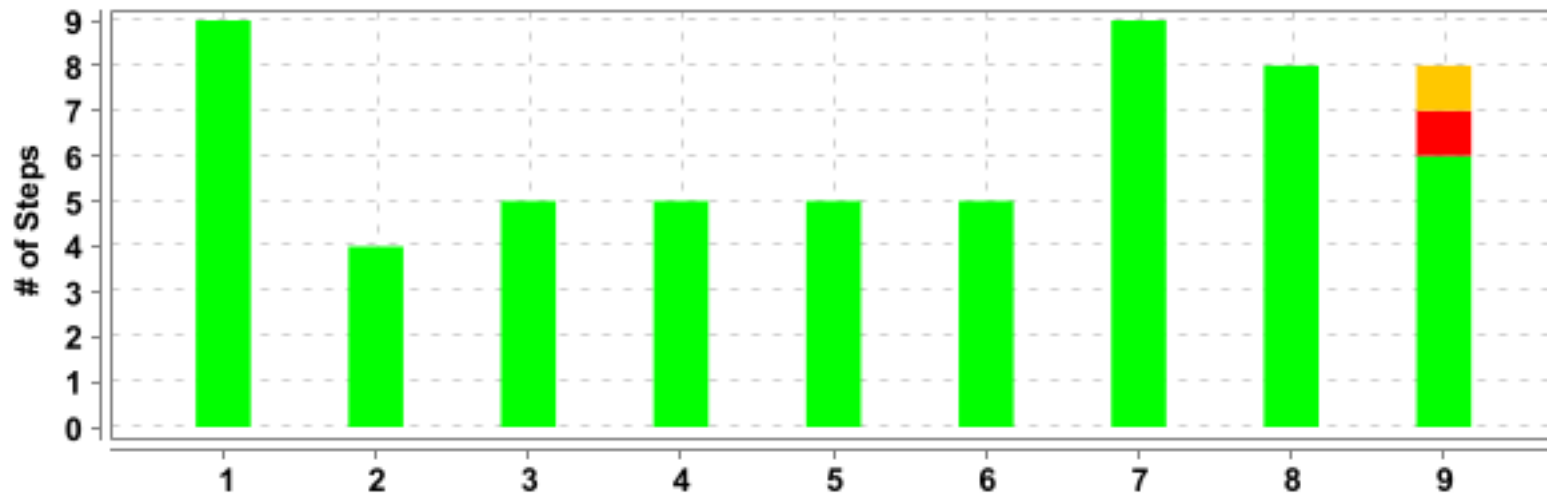


Feature		Scenario				Step			
Name	Duration	T	P	F	S	T	P	F	S
<u>ESS User Account Creation</u>	20.236 s	1	1	0	0	9	9	0	0
<u>Login to OrangeHRM ESS</u>	25.900 s	4	4	0	0	19	19	0	0
<u>Personal Details</u>	7.843 s	1	1	0	0	5	5	0	0
<u>Upload Profile Picture</u>	34.342 s	2	2	0	0	17	17	0	0
<u>Contact Details View and Update</u>	20.059 s	1	0	1	0	8	6	1	1

Tag	Scenario				Feature			
Name	<i>T</i>	<i>P</i>	<i>F</i>	<i>S</i>	<i>T</i>	<i>P</i>	<i>F</i>	<i>S</i>
@Smoke	9	8	1	0	5	4	1	0
@Regression	5	5	0	0	2	2	0	0





#	Feature Name	T	P	F	S	Duration
1	<u>ESS User Account Creation</u>	1	1	0	0	20.236 s
2	<u>Login to OrangeHRM ESS</u>	4	4	0	0	25.900 s
3	<u>Personal Details</u>	1	1	0	0	7.843 s
4	<u>Upload Profile Picture</u>	2	2	0	0	34.342 s
5	<u>Contact Details View and Update</u>	1	0	1	0	20.059 s

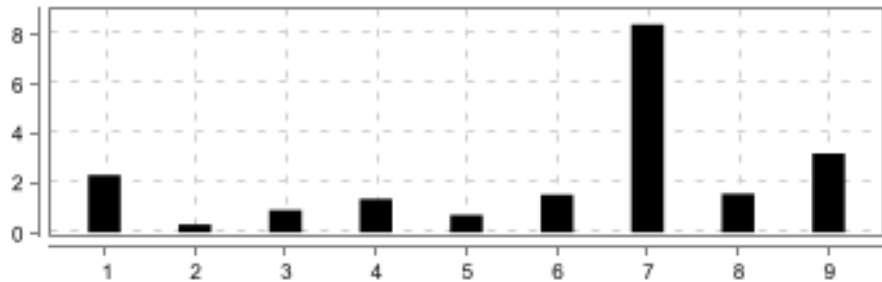



#	Feature Name	Scenario Name	T	P	F	S	Duration
1	<u>ESS User Account Creation</u>	<u>Create an ESS User Account as Admin</u>	9	9	0	0	20.235 s
2	<u>Login to OrangeHRM ESS</u>	<u>Login with ESS credentials</u>	4	4	0	0	6.650 s
3	<u>Login to OrangeHRM ESS</u>	<u>Login with Invalid Credentials</u>	5	5	0	0	6.272 s
4	<u>Login to OrangeHRM ESS</u>	<u>Login with Invalid Credentials</u>	5	5	0	0	6.521 s
5	<u>Login to OrangeHRM ESS</u>	<u>Login with Invalid Credentials</u>	5	5	0	0	6.446 s
6	<u>Personal Details</u>	<u>Login and Verify Disabled Fields</u>	5	5	0	0	7.843 s
7	<u>Upload Profile Picture</u>	<u>Upload a Profile Picture in JPG format</u>	9	9	0	0	19.338 s
8	<u>Upload Profile Picture</u>	<u>Upload a Profile Picture in an Invalid format (.exe)</u>	8	8	0	0	15.001 s
9	<u>Contact Details View and Update</u>	<u>Verify same email address can't be added as the Other Email</u>	8	6	1	1	20.059 s

ESS User Account Creation


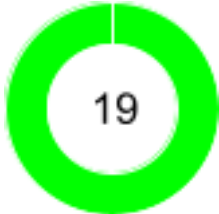
PASSED	DURATION - 20.236 s	Scenarios Total - 1 Pass - 1 Fail - 0 Skip - 0		Steps Total - 9 Pass - 9 Fail - 0 Skip - 0	
/ 1:05:21.585 AM // 1:05:41.821 AM /					

Create an ESS User Account as Admin

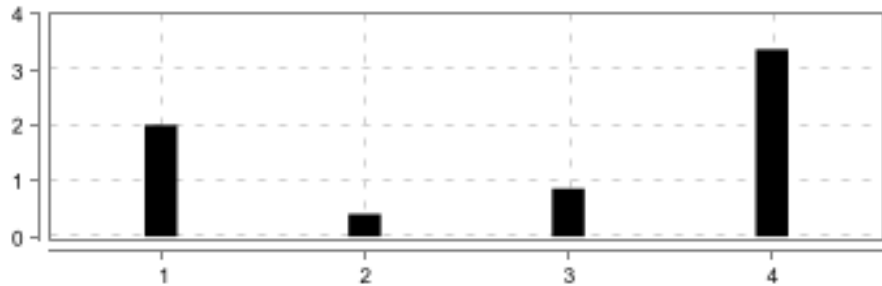

<div>PASSED</div>	<div>DURATION - 20.235 s</div>	<div></div>	<div>Steps</div> <div>Total - 9</div> <div>Pass - 9</div> <div>Fail - 0</div> <div>Skip - 0</div>	<div></div>
<div>/ 1:05:21.586 AM // 1:05:41.821 AM /</div>				
<div>ESS User Account Creation</div>				
<div>@Smoke</div>				

#	Step / Hook Details	Status	Duration										
1	Given I am on the OrangeHRM login page	PASSED	2.310 s										
2	When I enter the Admin credentials	PASSED	0.321 s										
3	And I click the Login button	PASSED	0.893 s										
4	And I navigate to the Admin panel	PASSED	1.353 s										
5	And I click the Add button	PASSED	0.706 s										
6	When I select the necessary options for User role and Status	PASSED	1.524 s										
7	And I fill out the necessary fields with:	PASSED	8.378 s										
	<table><tr><td>Field</td><td>Value</td></tr><tr><td>Employee Name</td><td>Sania Shaheen</td></tr><tr><td>Username</td><td>SShaheen11</td></tr><tr><td>Password</td><td>SShaheen11</td></tr><tr><td>Confirm Password</td><td>SShaheen11</td></tr></table>	Field	Value	Employee Name	Sania Shaheen	Username	SShaheen11	Password	SShaheen11	Confirm Password	SShaheen11		
Field	Value												
Employee Name	Sania Shaheen												
Username	SShaheen11												
Password	SShaheen11												
Confirm Password	SShaheen11												
8	And I click on the Save button	PASSED	1.560 s										
9	Then An ESS user should be successfully created	PASSED	3.182 s										

Login to OrangeHRM ESS

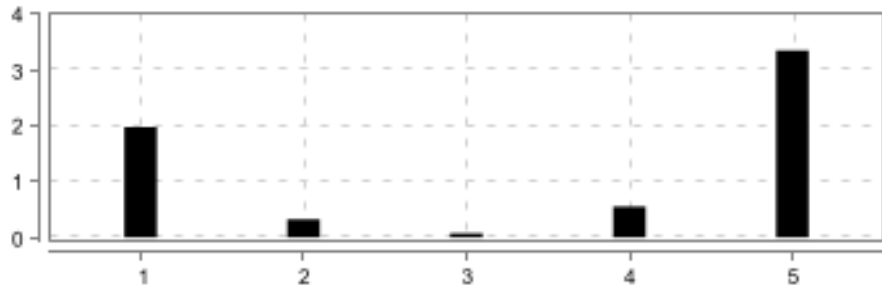

PASSED	DURATION - 25.900 s	Scenarios		Steps	
/ 1:05:41.863 AM // 1:06:07.763 AM /		Total - 4		Total - 19	
		Pass - 4		Pass - 19	
		Fail - 0		Fail - 0	
		Skip - 0		Skip - 0	

Login with ESS credentials

<div>PASSED</div> <div>DURATION - 6.650 s</div>		<div></div>	<div>Steps</div> <div>Total - 4</div> <div>Pass - 4</div> <div>Fail - 0</div> <div>Skip - 0</div>		<div></div>
<div>/ 1:05:41.863 AM // 1:05:48.513 AM /</div>					
<div>Login to OrangeHRM ESS</div>					
<div>@Smoke @Regression</div>					

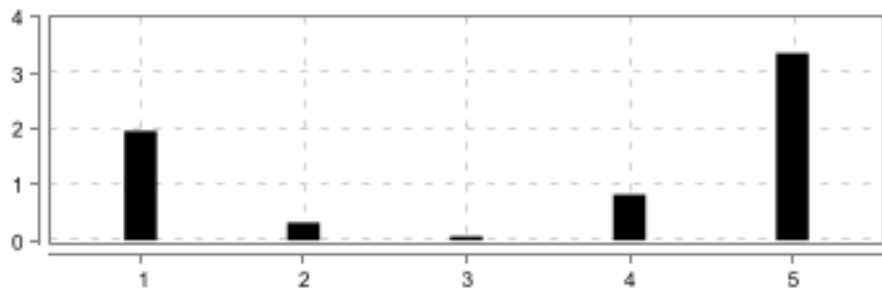

#	Step / Hook Details	Status	Duration
1	Given I am on the OrangeHRM login page	PASSED	2.008 s
2	When I enter the ESS credentials	PASSED	0.405 s
3	And I click the Login button	PASSED	0.864 s
4	Then I should see the Dashboard page displayed	PASSED	3.369 s

Login with Invalid Credentials

<div>PASSED</div> <div>DURATION - 6.272 s</div>	<div></div>	<div>Steps</div> <div>Total - 5</div> <div>Pass - 5</div> <div>Fail - 0</div> <div>Skip - 0</div>	<div></div>
<div>/ 1:05:48.518 AM // 1:05:54.790 AM /</div>			
<div>Login to OrangeHRM ESS</div>			
<div>@Smoke @Regression</div>			

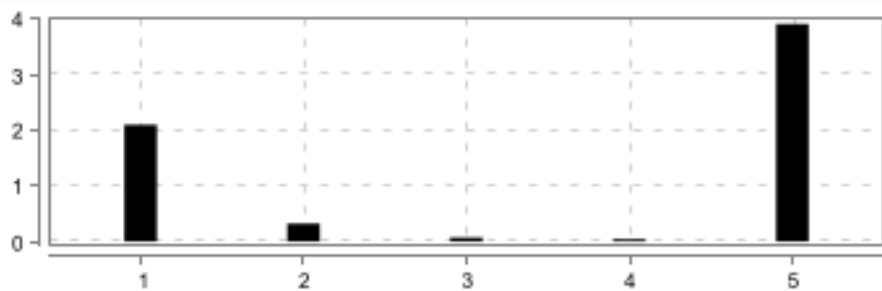

#	Step / Hook Details	Status	Duration
1	Given I am on the OrangeHRM login page	PASSED	1.977 s
2	When I enter the username "GButlers"	PASSED	0.321 s
3	And I enter the password "7Sbhaheen7"	PASSED	0.069 s
4	And I click the Login button	PASSED	0.553 s
5	Then I should see an error message	PASSED	3.351 s

Login with Invalid Credentials

PASSED		DURATION - 6.521 s			Steps Total - 5 Pass - 5 Fail - 0 Skip - 0	
/ 1:05:54.793 AM // 1:06:01.314 AM /						
Login to OrangeHRM ESS						
@Smoke @Regression						



#	Step / Hook Details	Status	Duration
1	Given I am on the OrangeHRM login page	PASSED	1.957 s
2	When I enter the username "SShaheen11"	PASSED	0.315 s
3	And I enter the password "JButlers"	PASSED	0.071 s
4	And I click the Login button	PASSED	0.821 s
5	Then I should see an error message	PASSED	3.356 s

Login with Invalid Credentials

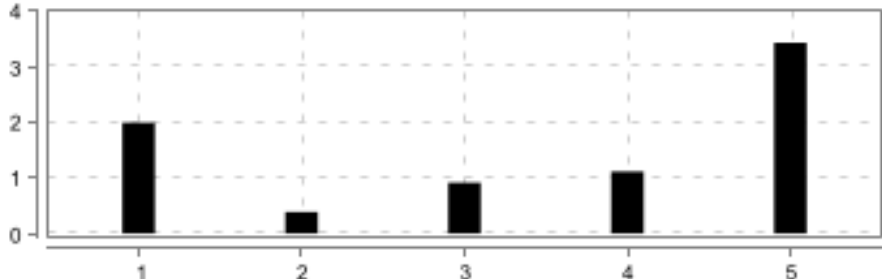

PASSED		DURATION - 6.446 s			Steps Total - 5 Pass - 5 Fail - 0 Skip - 0	
/ 1:06:01.317 AM // 1:06:07.763 AM /						
Login to OrangeHRM ESS						
@Smoke @Regression						

#	Step / Hook Details	Status	Duration
1	Given I am on the OrangeHRM login page	PASSED	2.099 s
2	When I enter the username "GButlers"	PASSED	0.325 s
3	And I enter the password "SShaheen11"	PASSED	0.068 s
4	And I click the Login button	PASSED	0.044 s
5	Then I should see an error message	PASSED	3.909 s

Personal Details



PASSED	DURATION - 7.843 s	Scenarios Total - 1 Pass - 1 Fail - 0 Skip - 0		Steps Total - 5 Pass - 5 Fail - 0 Skip - 0	
/ 1:06:07.767 AM // 1:06:15.610 AM /					

Login and Verify Disabled Fields

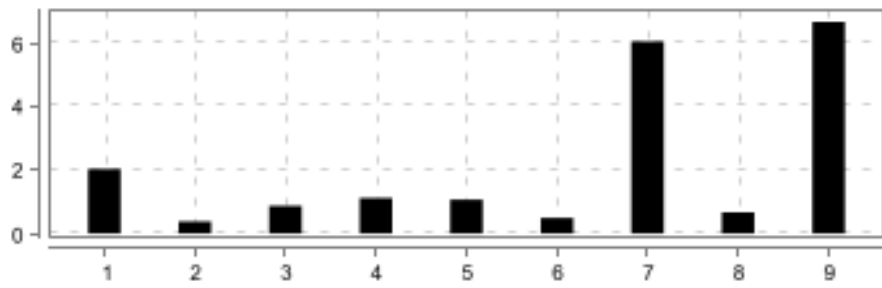

PASSED	DURATION - 7.843 s		Steps Total - 5 Pass - 5 Fail - 0 Skip - 0	
/ 1:06:07.767 AM // 1:06:15.610 AM /				
Personal Details				
@Smoke @Regression				

#	Step / Hook Details	Status	Duration
1	Given I am on the OrangeHRM login page	PASSED	1.996 s
2	When I enter the ESS credentials	PASSED	0.390 s
3	And I click the Login button	PASSED	0.914 s
4	When I navigate to the My Info page	PASSED	1.115 s
5	Then the following fields should be disabled in the Personal Details section:	PASSED	3.428 s
	<div>Employee ID</div> <div>Driver License No</div> <div>Date of Birth</div>		

Upload Profile Picture

PASSED	DURATION - 34.342 s	Scenarios		Steps	
/ 1:06:15.614 AM // 1:06:49.956 AM /		Total - 2		Total - 17	
		Pass - 2		Pass - 17	
		Fail - 0		Fail - 0	
		Skip - 0		Skip - 0	

Upload a Profile Picture in JPG format

<div>PASSED</div> <div>DURATION - 19.338 s</div>	<div></div>	<div>Steps</div> <div>Total - 9</div> <div>Pass - 9</div> <div>Fail - 0</div> <div>Skip - 0</div>	<div></div>
<div>/ 1:06:15.614 AM // 1:06:34.952 AM /</div>			
<div>Upload Profile Picture</div>			
<div>@Smoke</div>			

#	Step / Hook Details	Status	Duration
1	Given I am on the OrangeHRM login page	PASSED	2.034 s
2	When I enter the ESS credentials	PASSED	0.376 s
3	And I click the Login button	PASSED	0.874 s
4	Given I'm on the My Info page	PASSED	1.116 s
5	When I click on the photograph displayed at the top left corner of the page	PASSED	1.070 s
6	And I click on the Choose a File button	PASSED	0.491 s
7	And I select a JPG image file that is less than One MB	PASSED	6.045 s
8	And I click on the Save button	PASSED	0.666 s
9	Then the profile picture should be successfully uploaded and displayed	PASSED	6.662 s

Upload a Profile Picture in an Invalid format (.exe)

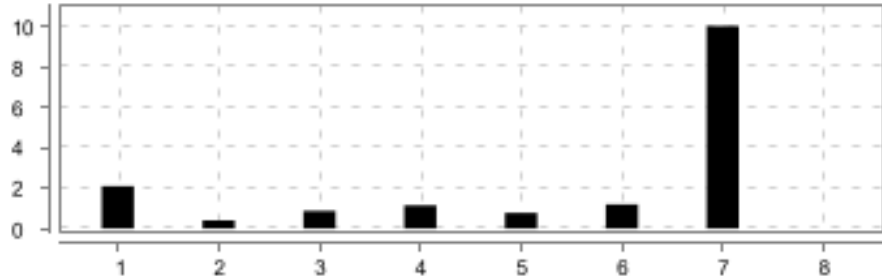

PASSED	DURATION - 15.001 s		Steps Total - 8 Pass - 8 Fail - 0 Skip - 0	
/ 1:06:34.955 AM // 1:06:49.956 AM /				
Upload Profile Picture				
@Smoke				

#	Step / Hook Details	Status	Duration
1	Given I am on the OrangeHRM login page	PASSED	2.025 s
2	When I enter the ESS credentials	PASSED	0.385 s
3	And I click the Login button	PASSED	0.887 s
4	Given I'm on the My Info page	PASSED	1.117 s
5	When I click on the photograph displayed at the top left corner of the page	PASSED	0.993 s
6	And I click on the Choose a File button	PASSED	0.423 s
7	And I select an Invalid .exe file that is less than One MB	PASSED	6.033 s
8	Then a "File type not allowed" message should be displayed, and the profile picture shouldn't be updated	PASSED	3.136 s

Contact Details View and Update

FAILED	DURATION - 20.059 s	Scenarios Total - 1 Pass - 0 Fail - 1 Skip - 0		Steps Total - 8 Pass - 6 Fail - 1 Skip - 1	
/ 1:06:49.960 AM // 1:07:10.019 AM /					

Verify same email address can't be added as the Other Email

<div>FAILED</div> <div>DURATION - 20.059 s</div>			<div>Steps</div> <div>Total - 8</div> <div>Pass - 6</div> <div>Fail - 1</div> <div>Skip - 1</div>	
/ 1:06:49.960 AM // 1:07:10.019 AM /				
Contact Details View and Update				
@Smoke				

#	Step / Hook Details	Status	Duration
1	Given I am on the OrangeHRM login page	PASSED	2.105 s
2	When I enter the ESS credentials	PASSED	0.399 s
3	And I click the Login button	PASSED	0.875 s
4	Given I'm on the My Info page	PASSED	1.150 s
5	When I navigate to the Contact Details page	PASSED	0.774 s
6	And I enter same Work Email address into the Other Email field	PASSED	1.196 s
7	Then "Already exists" message displays in red under the corresponding field	FAILED	10.013 s
	<p>org.openqa.selenium.NoSuchElementException: no such element: Unable to locate element: {"method":"xpath","selector":"//span[contains(@class, 'oxd-input-field-error-message') and contains(., 'Already exists')]"} (Session info: chrome=128.0.6613.138) For documentation on this error, please visit: https://www.selenium.dev/documentation/webdriver/troubleshooting/errors/no-such-element-exception Build info: version: '4.18.1', revision: 'b1d3319b48' System info: os.name: 'Windows 11', os.arch: 'amd64', os.version: '10.0', java.version: '19.0.2' Driver info: org.openqa.selenium.chrome.ChromeDriver Command: [9411cd882e7813621d7369d348e0d17c, findElement {value=//span[contains(@class, 'oxd-input-field-error-message') and contains(., 'Already exists')], using=xpath}] Capabilities {acceptInsecureCerts: false, browserName: chrome, browserVersion: 128.0.6613.138, chrome: {chromedriverVersion: 128.0.6613.137 (fe621c5aa2d..., userDataDir: C:\Users\hasan\AppData\Loca..., fedcm:accounts: true, goog:chromeOptions: {debuggerAddress: localhost:50089}, networkConnectionEnabled: false, pageLoadStrategy: normal, platformName: windows, proxy: Proxy(), se:cdp: ws://localhost:50089/devtoo..., se:cdpVersion: 128.0.6613.138, setWindowRect: true, strictFileInteractability: false, timeouts: {implicit: 0, pageLoad: 300000, script: 30000}, unhandledPromptBehavior: dismiss and notify, webauthn:extension:credBlob: true, webauthn:extension:largeBlob: true, webauthn:extension:minPinLength: true, webauthn:extension:prf: true, webauthn:virtualAuthenticators: true} Session ID: 9411cd882e7813621d7369d348e0d17c</p> <p>at java.base/jdk.internal.reflect.DirectConstructorHandleAccessor.newInstance(DirectConstructorHandleAccessor.java:67) at java.base/java.lang.reflect.Constructor.newInstanceWithCaller(Constructor.java:500) at java.base/java.lang.reflect.Constructor.newInstance(Constructor.java:484) at org.openqa.selenium.remote.ErrorCodec.decode(ErrorCodec.java:167) at org.openqa.selenium.remote.codec.w3c.W3CHttpResponseCodec.decode(W3CHttpResponseCodec.java:138) at org.openqa.selenium.remote.codec.w3c.W3CHttpResponseCodec.decode(W3CHttpResponseCodec.java:50) at org.openqa.selenium.remote.HttpCommandExecutor.execute(HttpCommandExecutor.java:190) at org.openqa.selenium.remote.service.DriverCommandExecutor.invokeExecute(DriverCommandExecutor.java:216) at org.openqa.selenium.remote.service.DriverCommandExecutor.execute(DriverCommandExecutor.java:174) at org.openqa.selenium.remote.RemoteWebDriver.execute(RemoteWebDriver.java:519)</p>		

#	Step / Hook Details	Status	Duration
	<pre>at org.openqa.selenium.remote.ElementLocation\$ElementFinder\$2.findElement(ElementLocation.java:165) at org.openqa.selenium.remote.ElementLocation.findElement(ElementLocation.java:59) at org.openqa.selenium.remote.RemoteWebDriver.findElement(RemoteWebDriver.java:356) at org.openqa.selenium.remote.RemoteWebDriver.findElement(RemoteWebDriver.java:350) at org.openqa.selenium.support.pagefactory.DefaultElementLocator.findElement(DefaultElementLocator.java:68) at org.openqa.selenium.support.pagefactory.internal.LocatingElementHandler.invoke(LocatingElementHandler.java:38) at jdk.proxy2/jdk.proxy2.\$Proxy26.getText(Unknown Source) at stepDefinitions.MI_03_ContactDetailsSteps.message_displays_in_red_under_the_corresponding_field(MI_03_ContactDetailsSteps.java:376) at ?. "Already exists" message displays in red under the corresponding field(file:///C:/Users/hasan/IdeaProjects/OrangeHRM/src/test/java/features/myInfo/MI_03_ContactDetails.feature:59) * Not displayable characters are replaced by '?'. </pre>		
8	Then "Work Email and Other Email cannot be the same" message displays under existing Work Email address' field once I click save	SKIPPED	0.000 s
	AFTER - stepDefinitions.Hooks.afterScenario(io.cucumber.java.Scenario)	PASSED	3.547 s
	Verify same email address can't be added as the Other Email		
	