

Waste Management Dashboard: Analyzing Food Waste Patterns

Wastage Quantity
51K

Food Quantity
733K

% of Wastage
6.94%

Guests Count
566K

Serving Methods

Buffet

Finger Food

Sit-down...

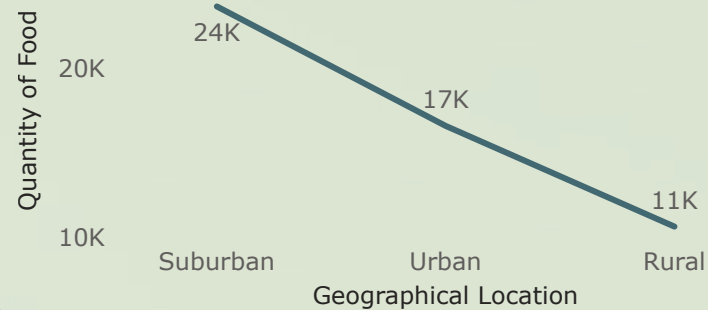
Season

All...

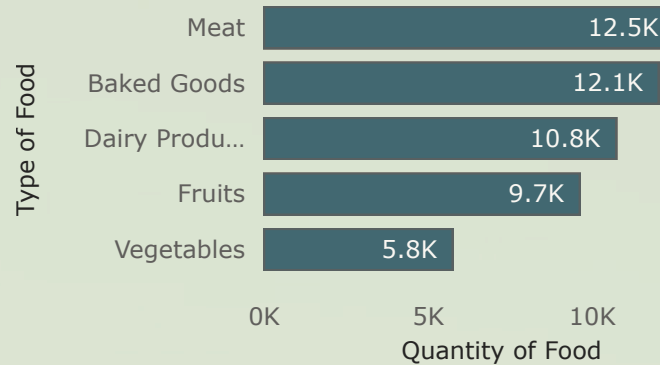
Summer

Winter

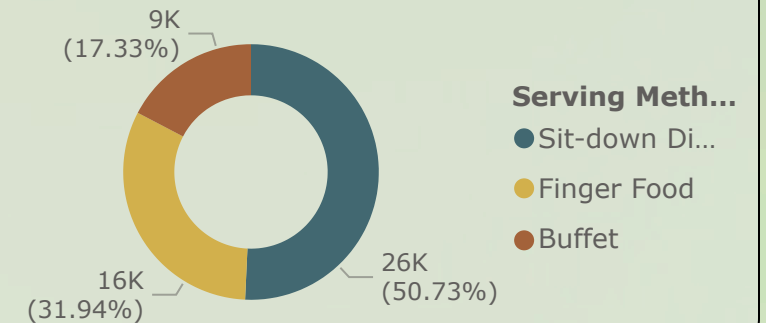
Mapping Food Waste: A Geographical Overview of Wastage Quantity



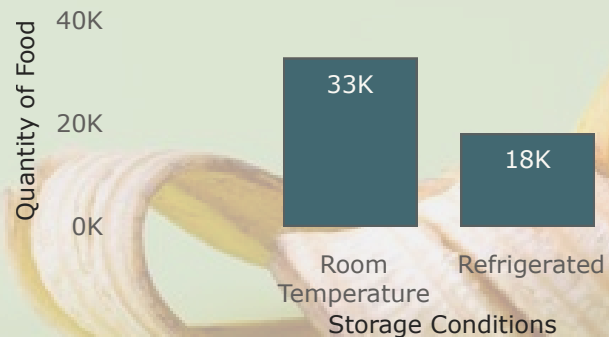
Food Footprint: Tracking Wastage by Type



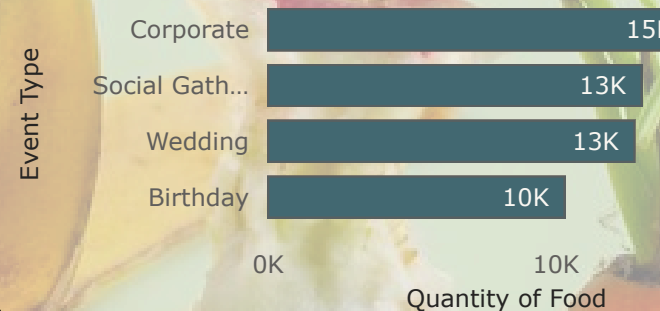
Serving Methods & Food Waste: A Circular Insight



Visualizing Food Loss: Storage Condition Impact



Event-Driven Food Waste: A Quantitative Analysis



Food for Thought: Wastage Quantity by Price Range

