

# Supreme SCORE FOUR

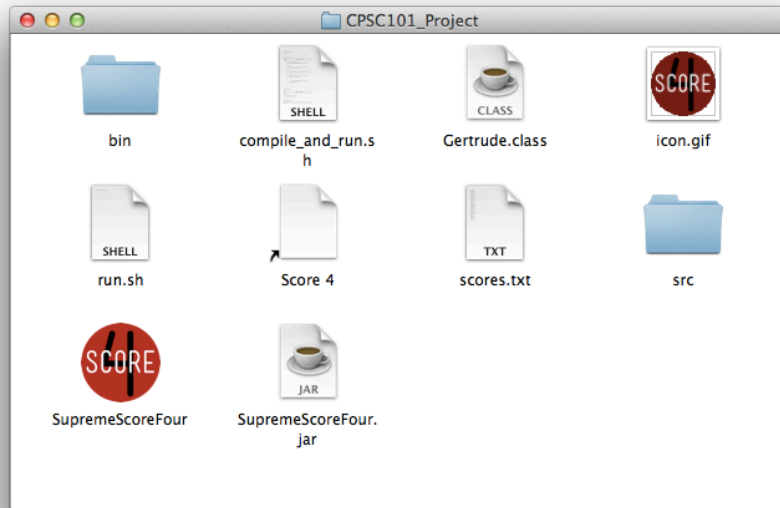
Version 2.0

## User Guide

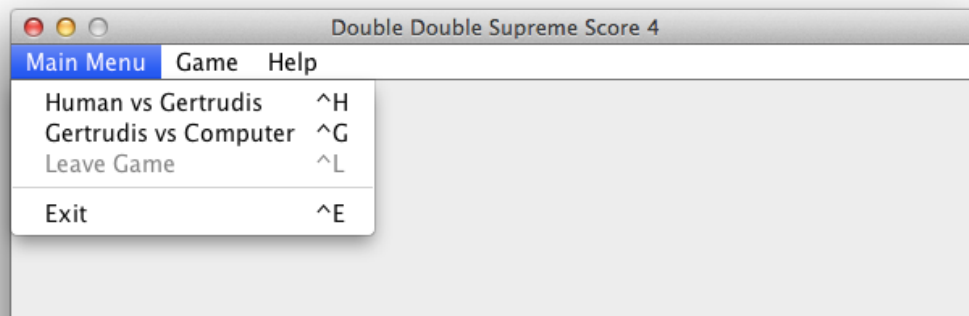
Devon Harker  
Josh Haskins  
Rafeal Roman Otero  
Vincent Tennant  
Thanh Minh Vo

## How to Play:

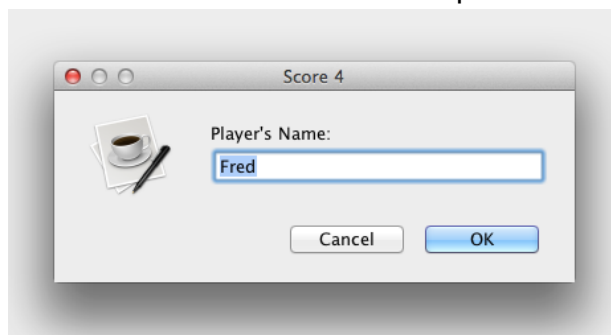
1. LINUX- Run (Double-click) run.sh in the SupremeScoreFour directory.  
MAC- Open terminal and cd to this directory, then type ./run.sh  
WINDOWS- Install Ubuntu then follow the Linux steps.



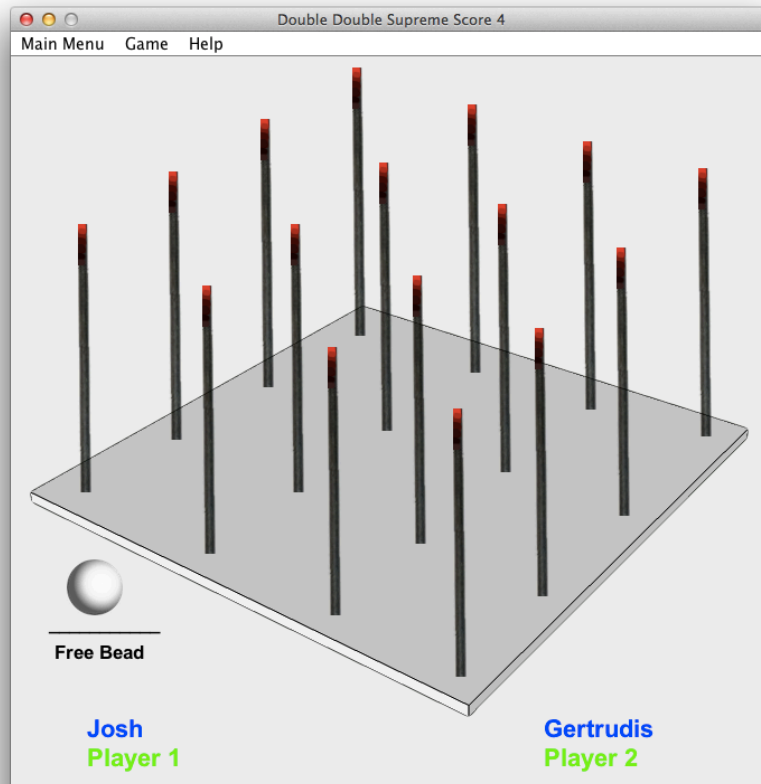
2. Open the 'Main Menu', located at the top of the window, by clicking on it.



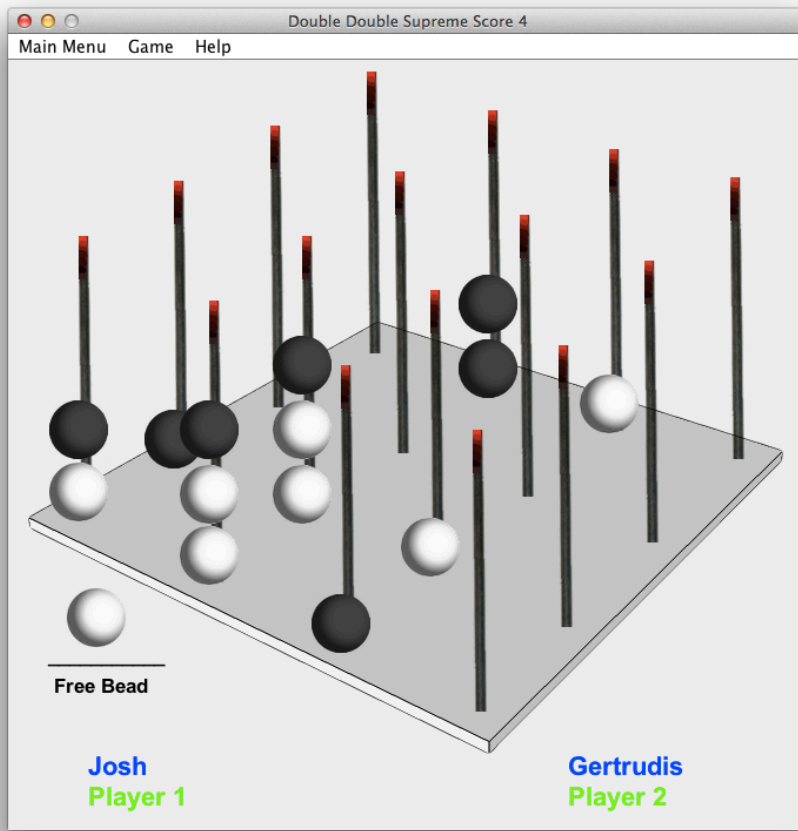
3. Click on 'Human vs Gertrudis' or 'Gertrudis vs Computer'



4. Enter the name of Player 1 in the pop-up window for a game of 'Human vs Gertrudis'.
5. Click and hold on the white 'free' bead, near the bottom of the window.



6. Drag the bead to the top of the peg you want to play on.
7. Release the mouse.
8. Wait for the computer to make their move.
9. Repeat Steps 5 through 8 while trying to make a line of white beads (the line can be horizontal in either direction).



10. The first player to make a line wins. If you win, your efforts will earn you a spot in the high-score board!
11. You can view the high scores by clicking on 'Game' and then 'High scores'.