

Filter by City

All

Filter by room class

All

Month		
May 24	Jun 24	Jul 24

Week Number						
19	21	23	25	27	29	31
20	22	24	26	28	30	32

Revenue

1.71bn

RevPar

7.35K

DSRN

2.53K

Occupancy

57.87 %

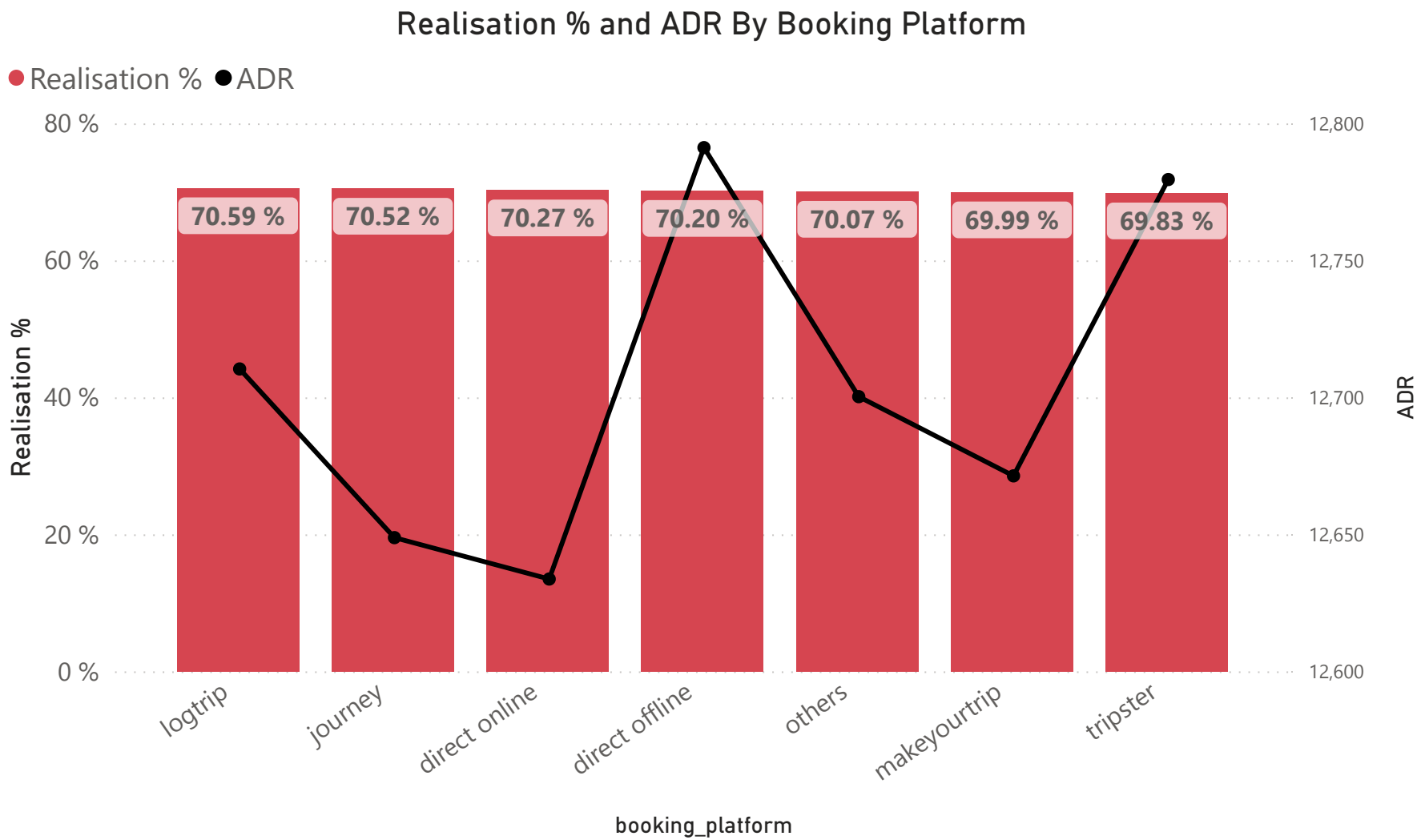
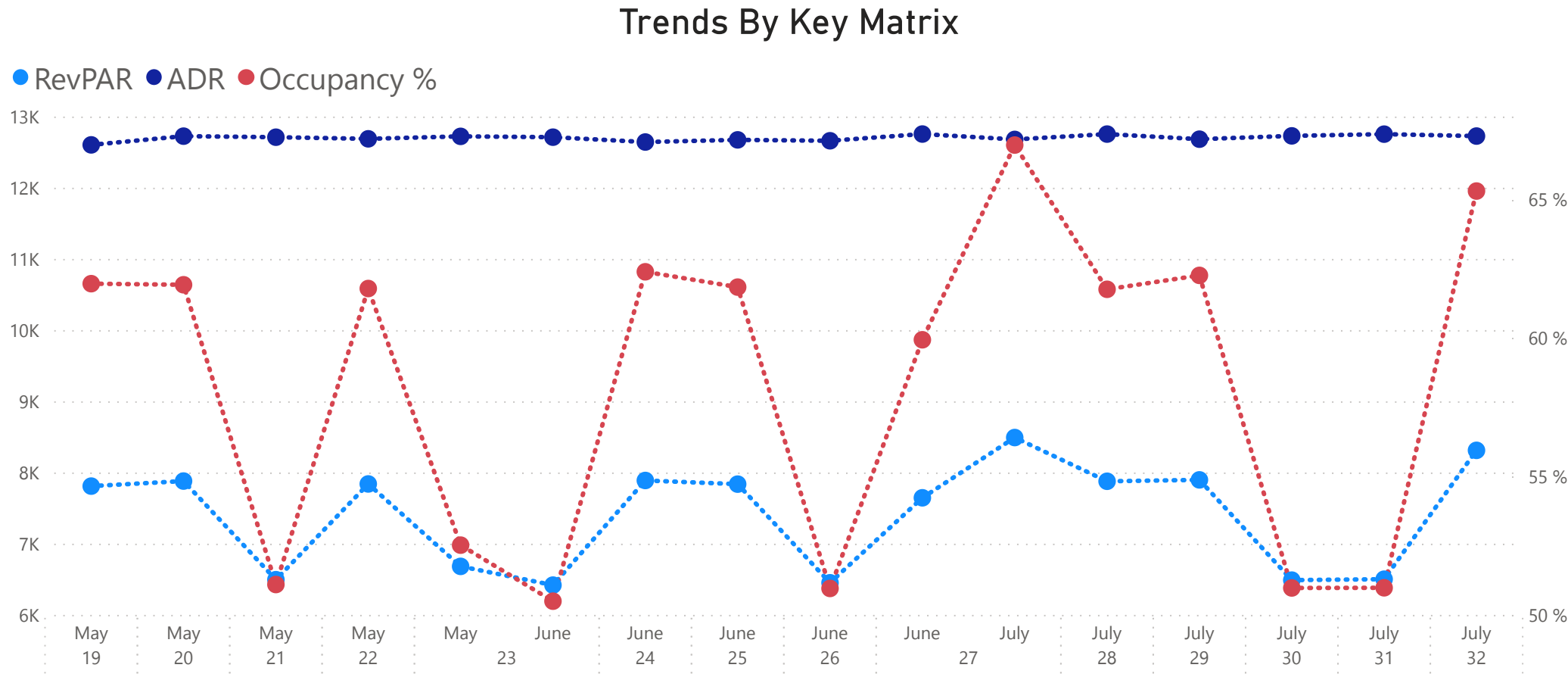
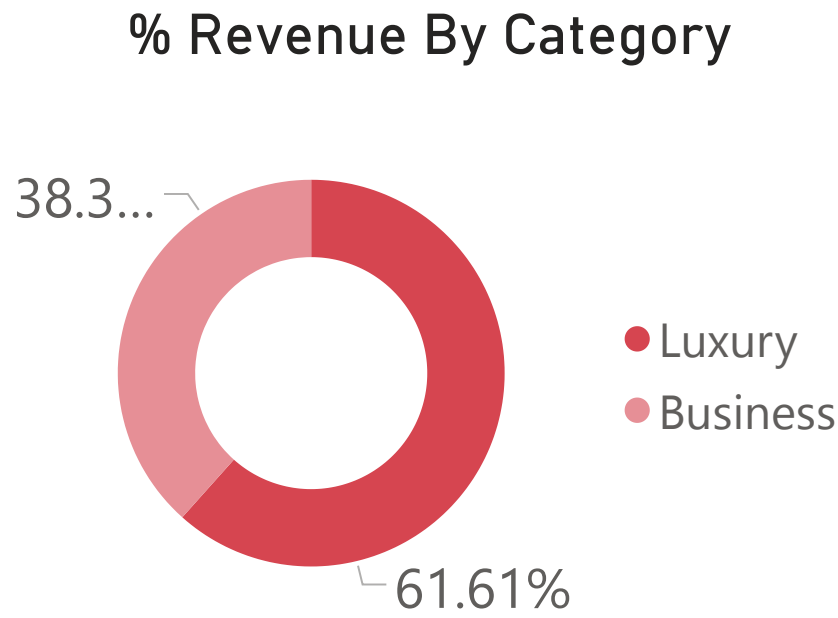
ADR

12.70K

Realisation %

70.15 %

day_type	ADR	Occupancy %	RevPAR	Realisation %
WeekDay	12,683.18	55.99 %	7,101.15	69.95 %
WeekEnd	12,725.49	62.64 %	7,971.63	70.59 %
Total	12,696.12	57.87 %	7,347.15	70.15 %



property_id	property_name	city	Revenue	Total Bookings	RevPAR	Occupancy %	ADR	DSRN	DBRN	DURN	Realisation %	Cancellation %	Average Rating
19558	Atliq Grands	Bangalore	54M	4.37K	5.54K	44 %	12.47K	107	47.5	33.3	70 %	25 %	2.36
17564	Atliq Seasons	Mumbai	66M	3.98K	7.41K	45 %	16.61K	97	43.3	30.6	71 %	25 %	2.29
18559	Atliq Exotica	Hyderabad	48M	5.26K	4.06K	45 %	9.10K	128	57.1	40.3	71 %	24 %	2.33
17562	Atliq Bay	Mumbai	52M	3.42K	6.80K	45 %	15.16K	83	37.2	25.9	70 %	25 %	2.36
18563	Atliq Palace	Hyderabad	45M	4.73K	5.02K	53 %	9.48K	97	51.4	35.8	70 %	26 %	3.07
17560	Atliq City	Mumbai	88M	6.01K	7.78K	53 %	14.63K	123	65.4	45.5	70 %	25 %	3.04
19561	Atliq Blu	Bangalore	73M	5.74K	6.78K	53 %	12.72K	117	62.3	43.5	70 %	25 %	3.08
18558	Atliq Grands	Hyderabad	46M	4.48K	5.52K	53 %	10.33K	91	48.6	34.0	70 %	25 %	3.07
16562	Atliq Bay	Delhi	56M	4.82K	6.26K	53 %	11.71K	98	52.4	36.3	69 %	25 %	3.07
19563	Atliq Palace	Bangalore	69M	5.41K	6.78K	53 %	12.67K	110	58.8	40.9	69 %	25 %	3.02
17558	Atliq Grands	Mumbai	75M	5.04K	7.96K	54 %	14.84K	102	54.7	38.3	70 %	26 %	3.05
16560	Atliq City	Delhi	55M	4.69K	6.29K	54 %	11.71K	95	51.0	36.3	71 %	24 %	3.01
19559	Atliq Exotica	Bangalore	60M	4.71K	6.87K	54 %	12.76K	95	51.1	36.2	71 %	24 %	3.05
18561	Atliq Blu	Hyderabad	56M	6.46K	5.69K	66 %	8.68K	107	70.2	49.5	70 %	24 %	4.25
19560	Atliq City	Bangalore	82M	5.98K	8.99K	66 %	13.69K	99	65.0	44.9	69 %	26 %	4.28
16561	Atliq Blu	Delhi	58M	4.42K	8.63K	66 %	13.11K	73	48.0	33.6	70 %	26 %	4.28
19562	Atliq Bay	Bangalore	82M	5.81K	9.33K	66 %	14.19K	96	63.2	44.5	70 %	24 %	4.28
18562	Atliq Bay	Hyderabad	69M	7.33K	6.22K	66 %	9.44K	121	79.7	55.9	70 %	25 %	4.30
16558	Atliq Grands	Delhi	36M	3.15K	7.54K	66 %	11.44K	52	34.3	24.0	70 %	25 %	4.25
16559	Atliq Exotica	Mumbai	118M	7.34K	10.64K	66 %	16.14K	121	79.8	56.1	70 %	25 %	4.32
17559	Atliq Exotica	Mumbai	94M	6.14K	10.12K	66 %	15.30K	101	66.8	47.3	71 %	24 %	4.32
18560	Atliq City	Hyderabad	61M	6.64K	6.08K	66 %	9.19K	109	72.2	51.2	71 %	24 %	4.26
17563	Atliq Palace	Mumbai	102M	6.34K	10.61K	66 %	16.02K	104	68.9	48.7	71 %	24 %	4.29
17561	Atliq Blu	Mumbai	74M	5.18K	9.45K	66 %	14.26K	85	56.3	39.4	70 %	25 %	4.30
16563	Atliq Palace	Delhi	89M	7.15K	8.28K	66 %	12.47K	117	77.7	54.4	70 %	25 %	4.27
Total			1709M	134.59K	7.35K	58 %	12.70K	2,528	1,462.9	1,026.2	70 %	25 %	3.62