

# Plato's Pizza

## Dashboard

\$817.8K  
Revenue

49573  
# Of Pizza Sold

21350  
# Of Orders

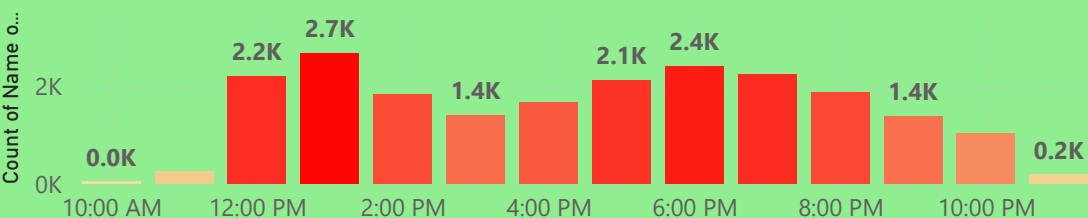
\$38.31  
Avg Order Value

32  
Types Of Pizza

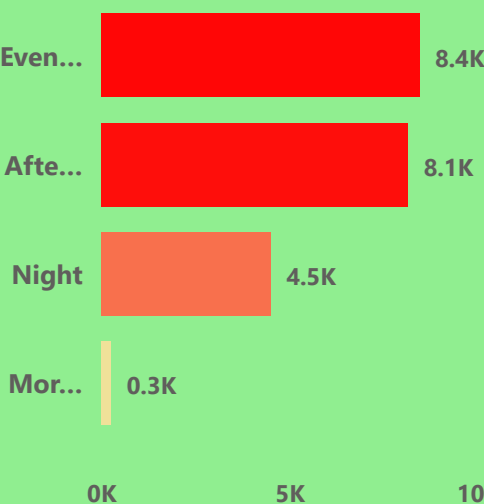
4  
# Of Categories

Name of Week	10:00 AM	11:00 AM	12:00 PM	1:00 PM	2:00 PM	3:00 PM	4:00 PM	5:00 PM	6:00 PM	7:00 PM	8:00 PM	9:00 PM	10:00 PM	11:00 PM	Total
Sunday		4	484	635	605	528	459	694	743	639	483	371	248	24	5917
Monday		100	909	1030	543	385	477	596	730	593	476	288	214	28	6369
Tuesday	4	101	773	1180	705	419	467	683	619	665	536	342	238	21	6753
Wednesday		99	910	1010	713	411	526	694	726	661	456	334	234	23	6797
Thursday	1	110	866	1214	779	468	543	756	865	673	522	318	177	30	7322
Saturday		3	507	737	560	574	543	690	785	810	839	691	452	164	7355
Friday		98	780	1158	755	389	501	604	897	878	702	653	527	164	8106
Total	5	515	5229	6964	4660	3174	3516	4717	5365	4919	4014	2997	2090	454	48619

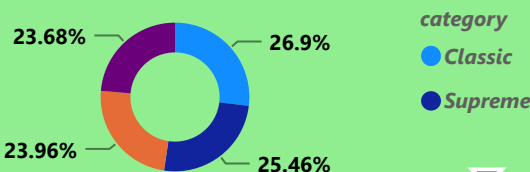
Orders | Per Hour



Orders | Per Session



Sales by Category



Orders | Per Size



Pizza Name Top 3 Sales

The Thai Chicken Pizza	\$43,434.3
The Barbecue Chicken Pizza	\$42,768.0
The California Chicken Pizza	\$41,409.5
Total	\$127,611.8

Pizza Name Top 3 Low Sales

The Spinach Supreme Pizza	\$15,277.8
The Green Garden Pizza	\$13,955.8
The Brie Carre Pizza	\$11,588.5
Total	\$40,822.0

## ***Report***

### ***What days and times do we tend to be busiest?***

- Thursday, Friday and Saturday and **afternoon time** (From 12:00 PM to 03:00 P ) are most bussiest days and time.
- Espically every Thursday 1:00 PM

### ***How many pizzas are we making during peak periods?***

- About 2,500 pizzas are made during 12:00 - 13:00 and about 2,400 pizzas during 17:00 - 18:00.

### ***What are our best and worst selling pizzas?***



The **Thai Chicken Pizza** is the best i.e **(43434.3 \$)** and **The Spinach Supreme Pizza** is wrost selling pizza i.e **(15277.8 \$)**.

## **Final Analysis**

➤ For the whole year, the company garnered a total of 817,860 USD in sales with an average ticket price of 38.31 USD. The monthly sales volume showed a peak volume of 72,557.90 USD on the month of July. Meanwhile, the lowest sales figure was on October amounting to 64,027.60 USD. Contrary to the most popular pizza, the pizza with the highest sales volume is the Thai Chicken Pizza with 43,434.25 USD in sales. Matching with the least popular pizza is the Brie Carre Pizza with only 11,588.50 USD in sales volume.