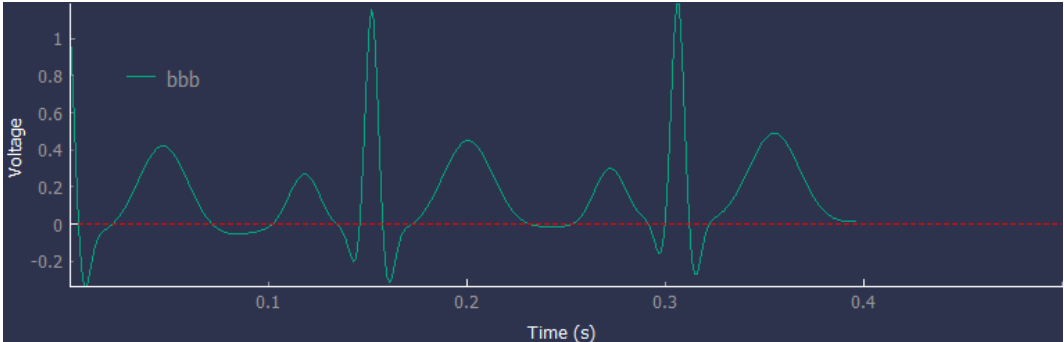
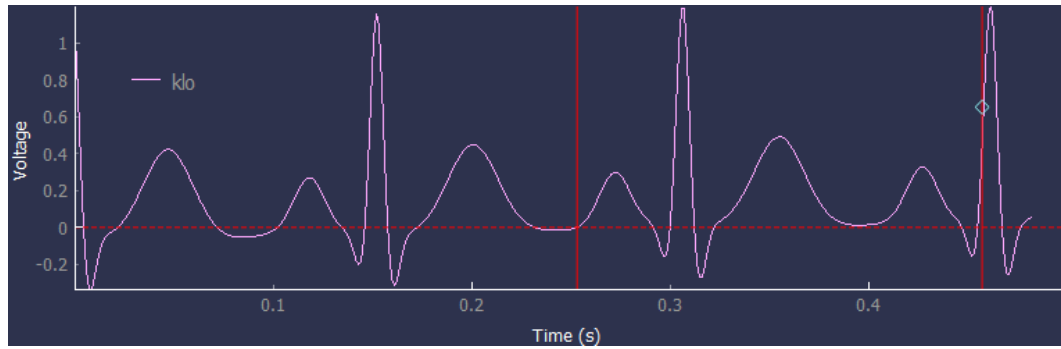


# Signal Glue Report



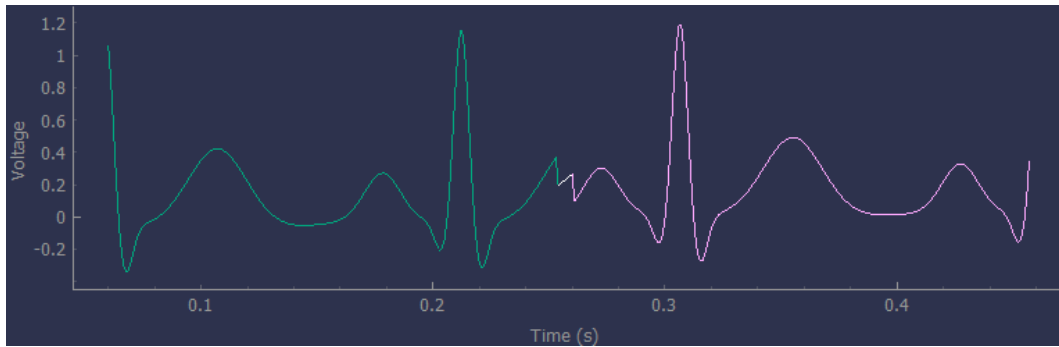
Statistics for Graph 1

Statistic	Value
Mean	0.13
Standard Deviation	0.26
Min Value	-0.34
Max Value	1.16
Duration	0.20



**Statistics for Graph 2**

Statistic	Value
Mean	0.17
Standard Deviation	0.23
Min Value	-0.27
Max Value	1.19
Duration	0.20



### Statistics for Glued Graph 3

Statistic	Value
Mean	0.15
Standard Deviation	0.24
Min Value	-0.34
Max Value	1.19
Duration	0.40