



Navigation

● Home

● Action

● Detail

HR Dashboard

Full insight

Total Employees

1 470



Male
882
60 %



Female
588
40 %

Due for Promotion

72

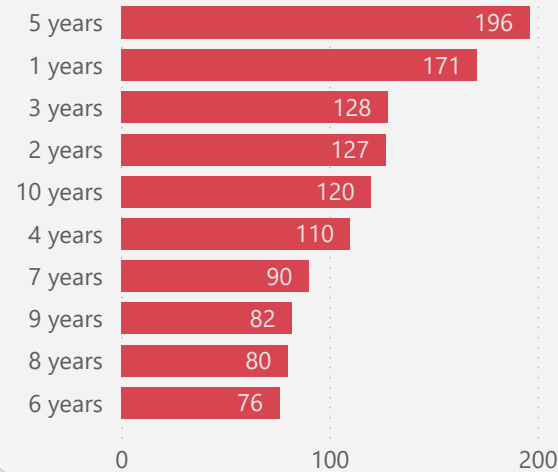
5 %

Not Due

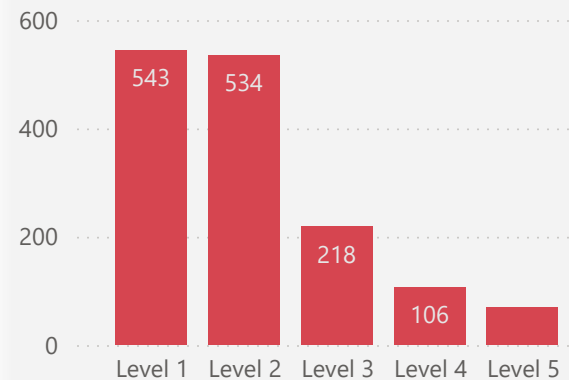
1398

95 %

Employees by Service year



Total Employees by Job Levels



On service

1353

92 %

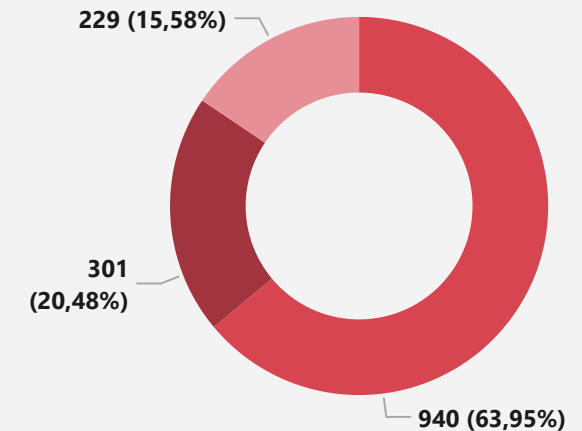
Lay off

117

8 %

Total Employees by Distance Status

● Very close ● Close ● Very far





Navigation

- Home
- Action
- Detail

HR Dashboard

Full insight

Total Employees

1 470



Male

882

60 %



Female

588

40 %

Employee name	Due for promotion
Adelaide L Harrop	1
Aiko Blossom	1
Alexis Q Grose	1
Aliza X Sammons	1
America V Lobel	1
Amiee Z Chaffins	1
Andrew Detweiler	1
Brendon E Mone	1
Buck H Rancourt	1
Candelaria Zajicek	1
Carlotta T Ryles	1
Carmelia E Bergeron	1
Carolyn T Loya	1
Carolynn V Moynihan	1
Cecily D Houser	1
Total	72

Employee name	Lay Off
Wm S Goldschmidt	1
Windy A Dudek	1
Willia Vath	1
Walton S Keim	1
Violet L Ertel	1
Vikki N Lezama	1
Vernell X Amado	1
Vaughn Garica	1
Valene Z Woodmansee	1
Toya B Rawlins	1
Toney W Bollman	1
Toney O Gentle	1
Tiny Q Llanos	1
Therese Q Belden	1
Taylor Thill	1
Total	117

Those are the set
of employees
that would either
need to be
promoted or
retired



Navigation

Home
Action
Detail

HR Dashboard

Full insight

Total Employees
1 470

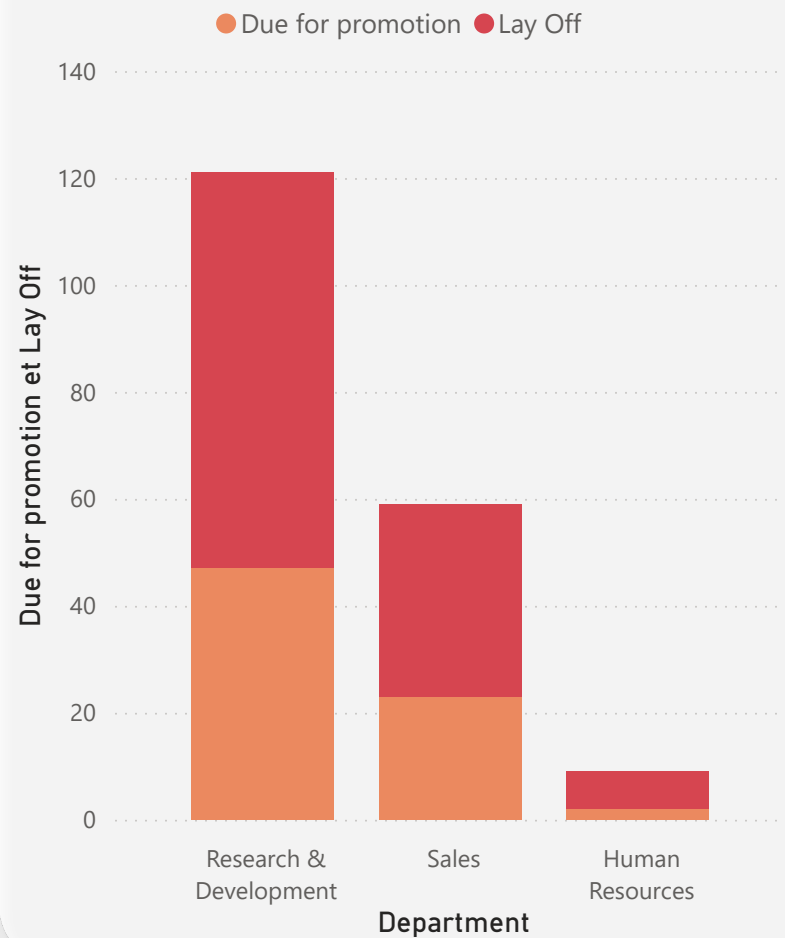


Male
882
60 %



Female
588
40 %

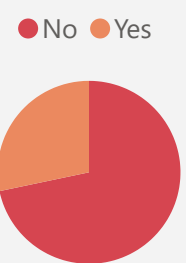
Due for promotion and Lay Off by Department



Employees's satisfaction



Total employees over time



High Rating
84,6 %

Low Rating
15,4 %

JobRole	Total Emp	Due for promotion	Lay Off
Healthcare Representative	131	16	13
Human Resources	52		1
Laboratory Technician	259	3	5
Manager	102	22	44
Manufacturing Director	145	4	9
Research Director	80	8	20
Research Scientist	292	3	5
Total	1 470	72	117