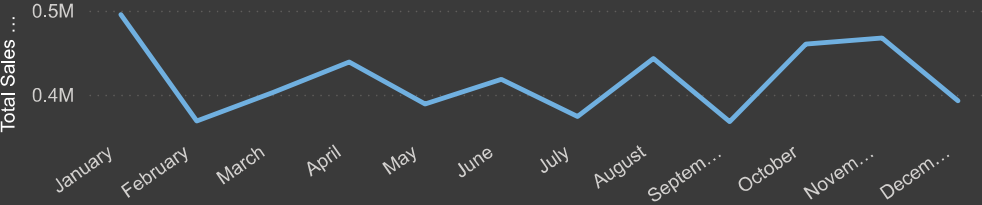


SALES ,CUSTOMER AND PAYMENT INSIGHTS

6.49M

Total Profit

Total Sales Revenue by Month



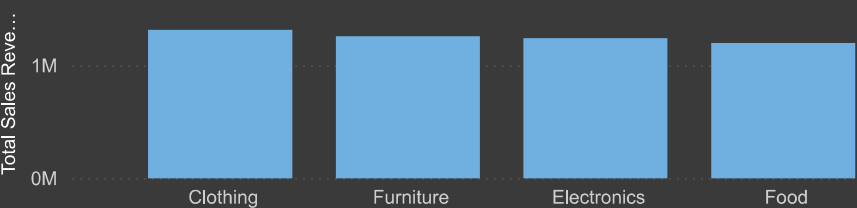
5.02M

Total Sales Revenue

152.39

Total Discount

Total Sales Revenue by Product_Category



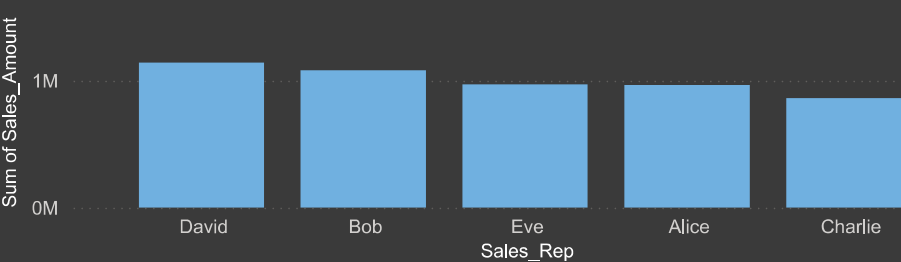
1.29

Profit Margin

Total Sales Revenue by Region

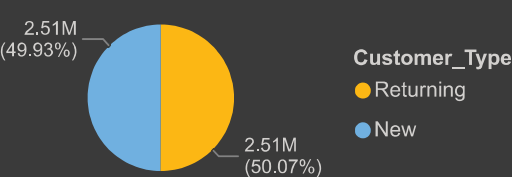


Sum of Sales_Amount by Sales_Rep

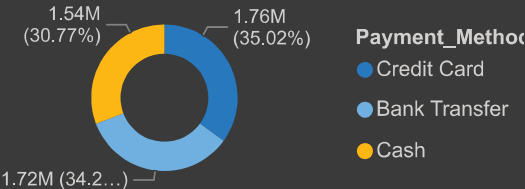


Count of Product_ID	Product_Category	Total Sales Revenue
268	Clothing	13,13,474.36
260	Furniture	12,60,517.69
246	Electronics	12,43,499.64
226	Food	12,01,773.54
1000		50,19,265.23

Total Sales Revenue by Customer_Type



Total Sales Revenue by Payment_Method



Sum of Sales_Amount and Profit Ma...

