

Project Management Office

Project Alpha

Project Beta

Project Delta

Project Epsilon

Project Gamma

Project Zeta

Start Date

1/1/2025

5/16/2025

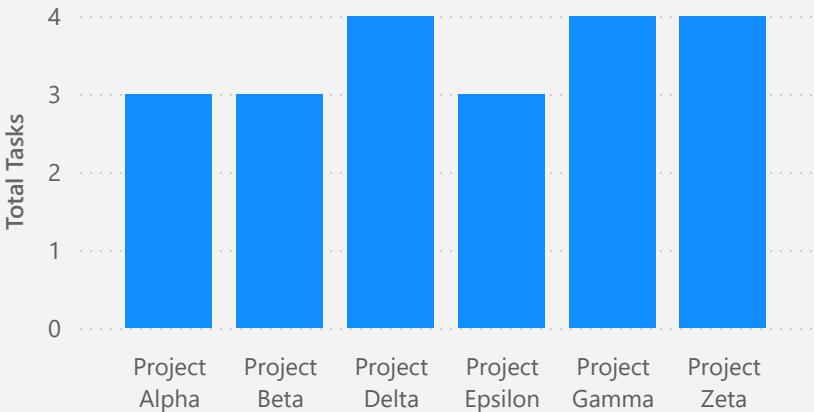
End Date

1/10/2025

5/20/2025

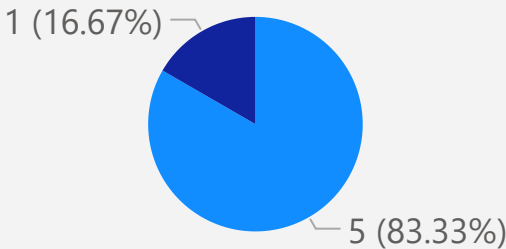


Total Number of tasks per project

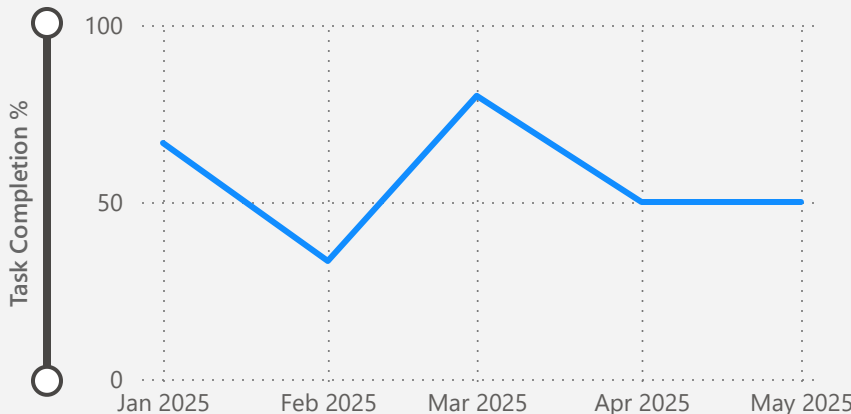


"On Track" vs. "At Risk" projects

Project Status: At Risk On Track



Task completion trends over time



Project completion record

Project Name	Project Completion Percentage	Project Status
Project Alpha	66.7%	At Risk
Project Beta	33.3%	At Risk
Project Delta	50.0%	At Risk
Project Epsilon	66.7%	At Risk
Project Gamma	75.0%	On Track
Project Zeta	50.0%	At Risk