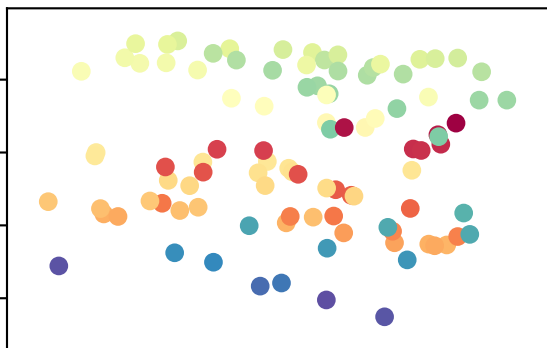
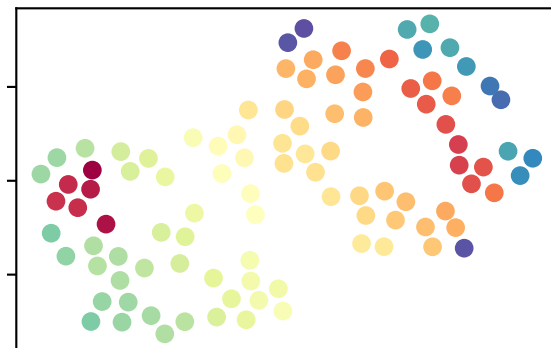


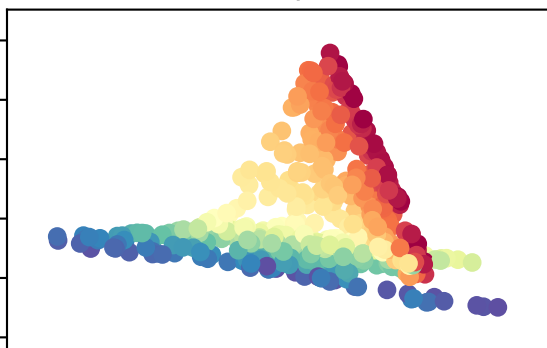
LLE, 100 datapoints, K=9




t-SNE, 100 datapoints, Perp=18




LLE, 500 datapoints, K=7



t-SNE, 500 datapoints, Perp=8



LLE, 10000 datapoints, K=54



t-SNE, 10000 datapoints, Perp=50

