

pyclonevi

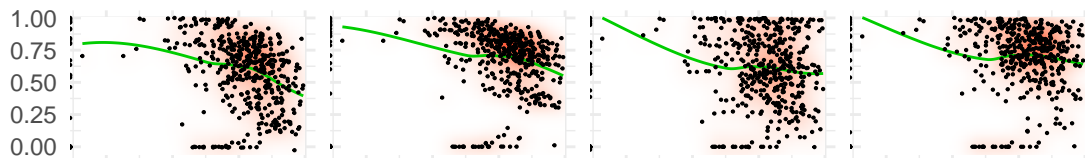
sciclone

ARI

V\_measure

ARI

V\_measure



lichee

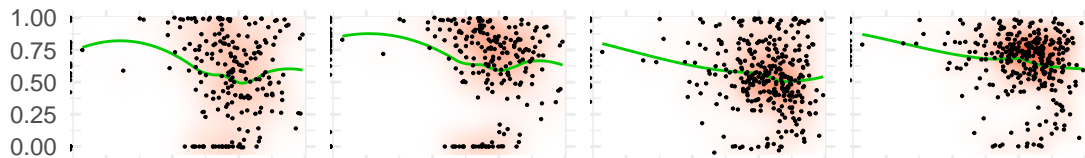
clonefinder

ARI

V\_measure

ARI

V\_measure



pyclone

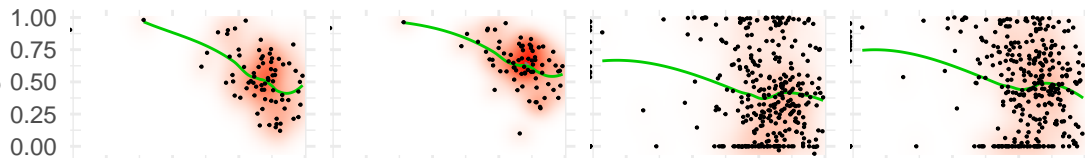
cloe

ARI

V\_measure

ARI

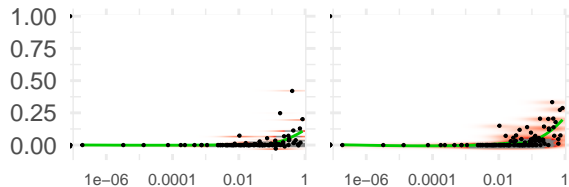
V\_measure



phylowgs

ARI

V\_measure



density

0.0 0.5 1.0 1.5

CN inference error