

# COVID-19 DASHBOARD

JANUARY 2020 - MARCH 2023

**CONFIRMED CASES**  
316,910,296,319

**DEATH CASES**  
4,419,816,964

**RATE**  
1.39%

Year

2020

2021

2022

2023

Month

May

Jun

Jul

Aug

Day

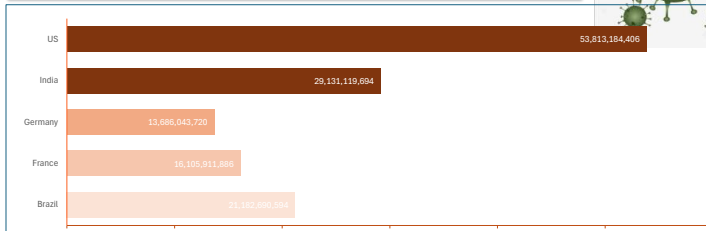
14

15

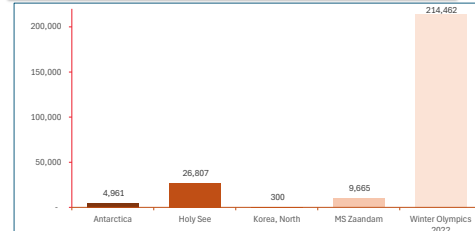
16

17

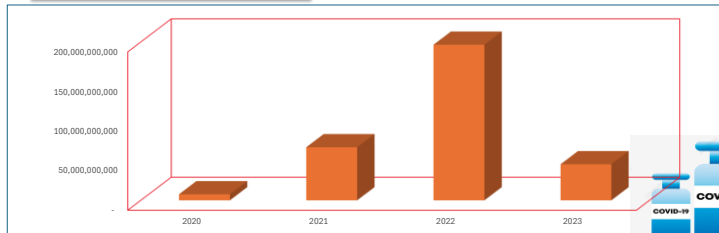
**Top five countries with highest prevalence of covid-19**  
United States had the highest prevalence of Covid-19



**Bottom five countries with lowest prevalence of covid19**  
Korea North had the highest prevalence of Covid-19



**CONFIRMED CASES BY YEAR**



**CONFIRMED CASES BY MONTHS**



**VACCINE**

Sum of Confirmed	Column Labels				
Row Labels	2,020	2,021	2,022	2,023	Grand Total
Jan	38,557	2,924,193,988	10,275,647,283	20,669,212,563	33,869,092,391
Feb	1,672,160	3,062,477,618	11,575,136,242	18,853,048,685	33,492,334,705
Mar	8,977,762	3,768,712,195	14,388,530,682	6,084,442,311	24,250,662,950
Apr	63,571,911	4,208,287,243	15,104,213,156		19,376,072,310
May	145,186,182	5,050,689,442	16,200,184,061		21,396,059,685
Jun	246,832,750	5,320,134,217	16,153,898,319		21,720,865,286
Jul	431,895,049	5,896,174,651	17,443,312,060		23,771,381,760
Aug	672,203,850	6,466,654,013	18,356,410,473		25,495,268,336
Sep	895,634,440	6,811,806,192	18,333,709,794		26,041,150,426
Oct	1,229,740,703	7,472,886,270	19,373,033,136		28,075,660,109
Nov	1,649,038,830	7,654,886,930	19,105,754,990		28,409,680,750
Dec	2,297,773,408	8,494,815,233	20,219,478,970		31,012,067,611
Grand Total	7,642,565,602	67,131,717,992	196,529,309,166	45,606,703,559	316,910,296,319

