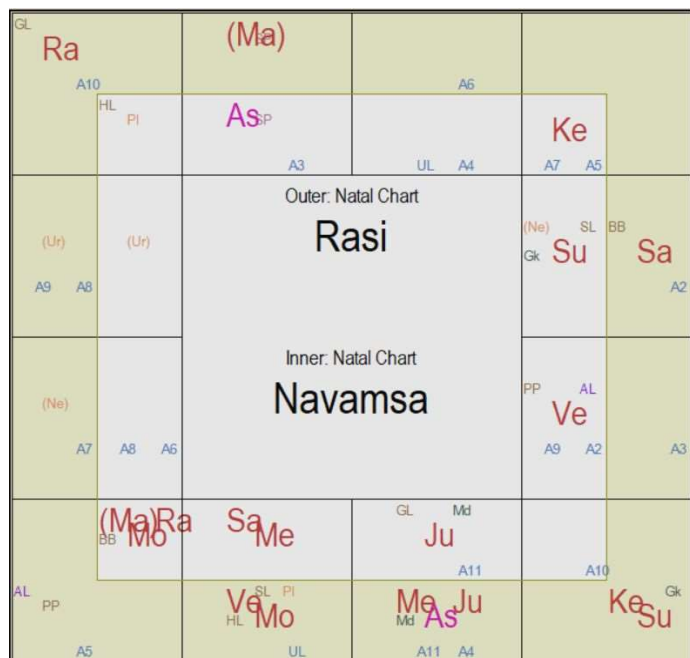


CHART NO 11 : ZAFFARABAD ,PAKISTAN – 8/10/2005



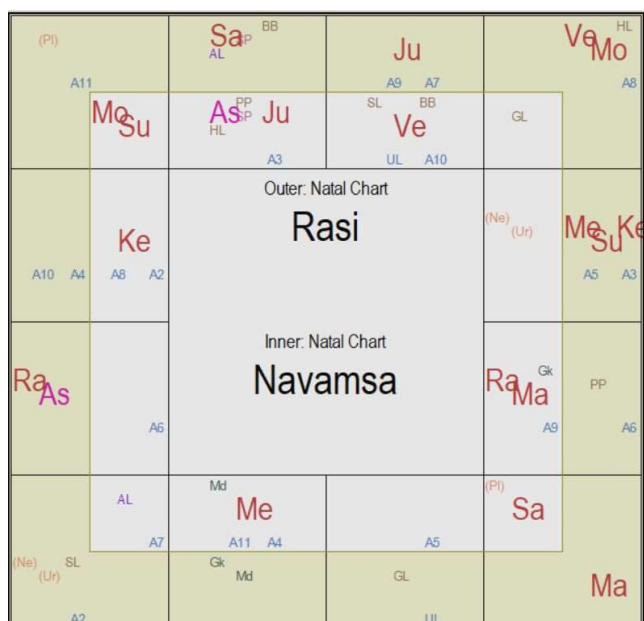
Body	Longitude	Nakshatra	Pada	Rasi	Nava...
Lagna	20 Li 00' 02.09"	Visa	1	Li	Ar
Sun - AmK	21 Vi 01' 19.78"	Hast	4	Vi	Cn
Moon - BK	17 Sc 09' 36.24"	Jye	1	Sc	Sg
Mars (R) - AK	29 Ar 08' 43.15"	Krit	1	Ar	Sg
Mercury - GK	5 Li 11' 12.56"	Chit	4	Li	Sc
Jupiter - DK	2 Li 10' 11.75"	Chit	3	Li	Li
Venus - PK	6 Sc 10' 50.19"	Anu	1	Sc	Le
Saturn - MK	15 Cn 33' 10.87"	Push	4	Cn	Sc
Rahu - PiK	19 Pi 33' 08.20"	Reva	1	Pi	Sg
Ketu	19 Vi 33' 08.20"	Hast	3	Vi	Ge

Planet	Ecliptic longitude	Ecliptic latitude	Right ascension	Declination	(AU) Distance
Mercury	208°18'28"	-0°27'51"	13:44:31	-11°18'26"	1.3638
Venus	239°32'4"	-2°26'20"	15:47:04	-22°26'1"	0.8735
Mars	53°7'47"	-2°0'20"	03:25:03	16°36'54"	0.5025
Jupiter	205°59'11"	1°3'15"	13:37:56	-9°3'20"	6.4242
Saturn	129°26'40"	0°25'00"	08:48:00	18°17'32"	9.4706
Uranus	337°27'21"	-0°48'5"	22:37:49	-9°31'00"	19.2641
Neptune	314°55'26"	-0°8'53"	21:09:44	-16°30'5"	29.5398
Pluto	262°10'53"	7°44'1"	17:27:50	-15°29'23"	31.3638

SYNOPSIS:

- Saturn was in Cancer aspecting Capricorn, traditional sign of Northern India, Squared by retrograde Mars from Aries.
- Also squared by Jupiter and Mercury. Sun was in the grips of Rahu/Ketu in their sign of debilitation.
- Debilitated Moon was with lord of eight Venus.
- Venus at maximum declination from Earth.
- Mars closer to Earth at a distance of 0.5 AU.
- Venus also closer to Earth at a distance of 0.87 AU.

CHART NO 12 : SYRIA – 13/8/1822

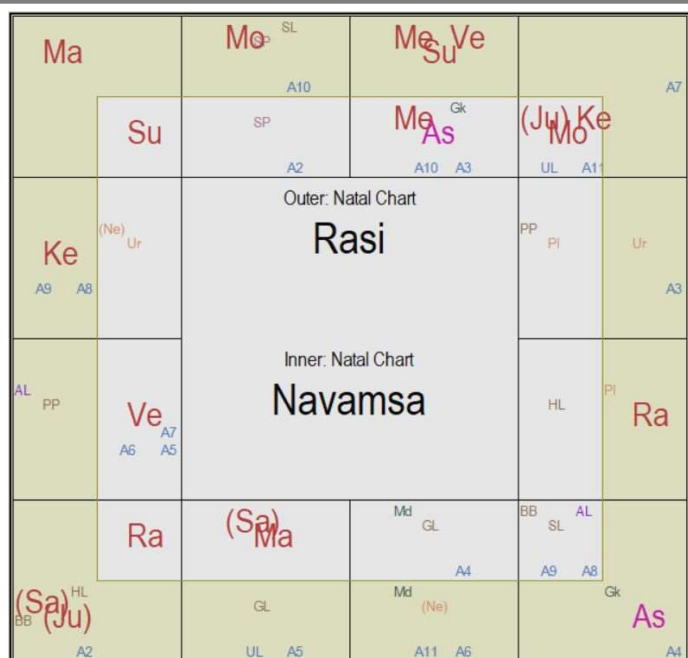


Body	Longitude	Nakshatra	Pada	Rasi	Nava...
Lagna	13 Cp 00' 32.18"	Srav	1	Cp	Ar
Sun - AK	29 Cn 06' 13.17"	Asre	4	Cn	Pi
Moon - PiK	18 Ge 38' 17.35"	Ardr	4	Ge	Pi
Mars - BK	26 Vi 08' 40.18"	Chit	1	Vi	Le
Mercury - PK	14 Cn 48' 08.71"	Push	4	Cn	Sc
Jupiter - GK	12 Ta 19' 52.16"	Rohi	1	Ta	Ar
Venus - AmK	26 Ge 35' 09.54"	Puna	2	Ge	Ta
Saturn - MK	18 Ar 42' 20.48"	Bhar	2	Ar	Vi
Rahu - DK	24 Cp 28' 18.02"	Dhan	1	Cp	Le
Ketu	24 Cn 28' 18.02"	Asre	3	Cn	Aq

SYNOPSIS:

- Rahu in Capricorn aspected by Saturn from Aries.
- Saturn was squaring Sun and Mars was squaring Moon.
- Venus and Moon very close to each other.
- Solar Eclipse happed recently at the point where Ketu conjoined Sun in the house Cancer.
- Saturn debilitated in the sign of Aries.
- Mars aspecting Saturn who is present in Mars' house Aries which is considered as a very deadly combination.

CHART NO 13 : Lumaco, Chile - 22/5/1960 15:11 PM



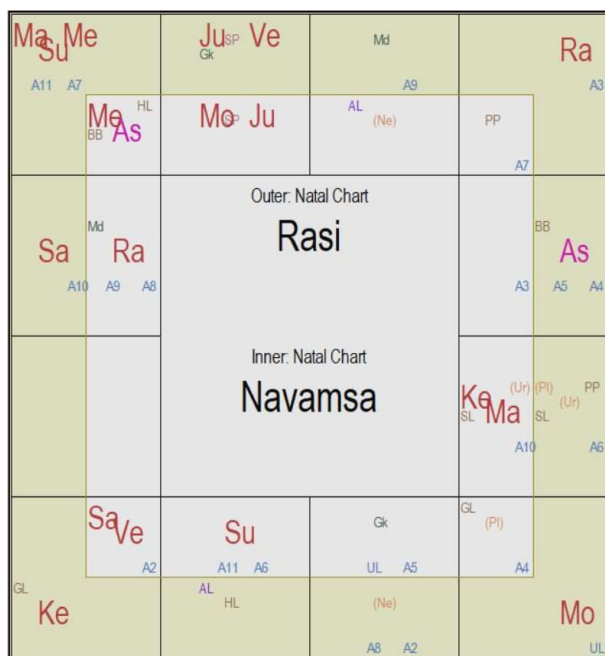
Body	Longitude	Nakshatra	Pada	Rasi	Nava...
Lagna	15 Vi 28' 30.14"	Hast	2	Vi	Ta
Sun - PIK	8 Ta 22' 15.81"	Krit	4	Ta	Pi
Moon - PK	7 Ar 49' 41.21"	Aswi	3	Ar	Ge
Mars - AmK	15 Pi 26' 06.05"	UBha	4	Pi	Sc
Mercury - BK	14 Ta 41' 01.96"	Rohi	2	Ta	Ta
Jupiter (R) - MK	8 Sg 42' 40.58"	Mool	3	Sg	Ge
Venus - DK	0 Ta 00' 25.90"	Krit	2	Ta	Cp
Saturn (R) - AK	24 Sg 37' 19.56"	PSha	4	Sg	Sc
Rahu - GK	27 Le 51' 37.08"	UPha	1	Le	Sg
Ketu	27 Aq 51' 37.08"	PBha	3	Aq	Ge

Planet	Ecliptic longitude	Ecliptic latitude	Right ascension	Declination	(AU) Distance
Mercury	65°25'19"	0°55'31"	04:13:18	22°7'10"	1.3035
Venus	51°51'15"	-0°51'32"	03:18:40	17°24'7"	1.7077
Mars	7°50'27"	-1°26'5"	00:31:04	1°47'33"	1.7361
Jupiter	272°7'28"	0°22'22"	18:09:14	-23°3'8"	4.3767
Saturn	287°58'17"	0°26'48"	19:17:38	-21°47'32"	9.3433
Uranus	137°15'43"	0°42'3"	09:19:44	16°19'51"	18.5970
Neptune	217°9'19"	1°49'34"	14:21:41	-12°10'33"	29.3993
Pluto	153°35'48"	12°26'55"	10:41:19	21°44'51"	33.6697

SYNOPSIS:

- Saturn and Jupiter in conjunction in Sagittarius sign.
- Retrograde movement of the slow-moving planets – Saturn and Jupiter.
- Jupiter closer to Earth at a distance of 4.3 AU.
- Jupiter at maximum declination from Earth.
- Mars aspecting Lagna at the time of incident which is in the Earthy sign and 6th house of the Kalapurusha chart.
- Saturn at maximum declination from Earth.
- Conjunction of slow moving planets is happening at the 4th house from the Lagna
- Navamsha lagna is directly aspected by fire full combination of conjunction of Saturn and Mars with Saturn in retrograde motion and also the ascendent being a Earthy sign.
- Jupiter and Ketu conjunct in the 2nd house of Navamsha chart and directly aspected by Mars.

CHART NO 14 : PRINCE WILLIAM SOUND, USA - 27/3/1964 17:36 PM



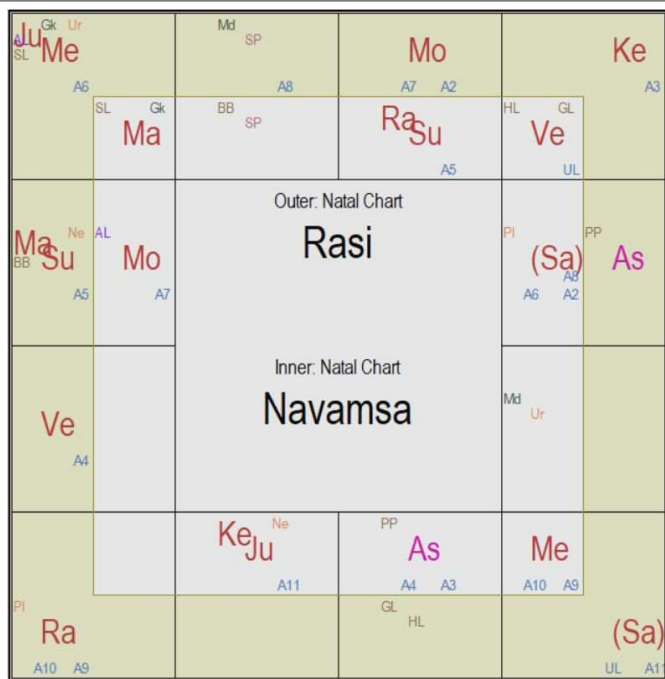
Body	Longitude	Nakshatra	Pada	Rasi	Nava...
Lagna	28 Cn 20' 09.93"	Asre	4	Cn	Pi
Sun - MK	13 Pi 50' 16.57"	UBha	4	Pi	Sc
Moon - PiK	10 Vi 35' 33.76"	Hast	1	Vi	Ar
Mars - GK	5 Pi 23' 04.42"	UBha	1	Pi	Le
Mercury - AmK	27 Pi 56' 36.11"	Reva	4	Pi	Pi
Jupiter - DK	2 Ar 59' 33.98"	Aswi	1	Ar	Ar
Venus - AK	29 Ar 04' 02.46"	Krit	1	Ar	Sg
Saturn - PK	7 Aq 02' 32.70"	Sata	1	Aq	Sg
Rahu - BK	13 Ge 24' 15.35"	Ardr	3	Ge	Aq
Ketu	13 Sg 24' 15.35"	PSha	1	Sg	Le

Planet	Ecliptic longitude	Ecliptic latitude	Right ascension	Declination	(AU) Distance
Mercury	19°1'11"	0°34'13"	01:09:20	7°58'38"	1.1824
Venus	51°6'58"	2°25'16"	03:12:02	20°22'32"	0.8257
Mars	357°46'32"	-0°54'47"	23:53:17	-1°43'21"	2.3665
Jupiter	26°3'7"	-1°2'5"	01:38:09	9°5'55"	5.8861
Saturn	330°15'36"	-1°16'16"	22:11:11	-12°34'18"	10.6159
Uranus	156°51'49"	0°48'28"	10:35:35	9°44'37"	17.4195
Neptune	227°28'31"	1°48'43"	15:02:09	-15°18'39"	29.5689
Pluto	162°20'36"	14°16'35"	11:17:54	20°4'17"	31.9642

SYNOPSIS:

- 7th Lord from ascendent in the 8th house indicating distress situation.
- Mercury and Moon aspecting each other with has Mars aspect on the earthy sign of Virgo.
- Moon seems to be the trigger of the Earthquake entering the 7th house from the stressed house of Pisces due to conjunction of Sun , Mercury and Mars.
- Ketu and Mars conjunct in D9 chart with exchange of lords between Leo and Scorpio.
- Sun and Mars at close conjunction in Ubhadra nakshatra indicating high stress for the influencers of the Nakshatra.
- 4th house from the ascendent is directly aspected by the Jupiter and Venus.

CHART NO 15 : TOHOKU, JAPAN – 11/3/2011 14:46 PM



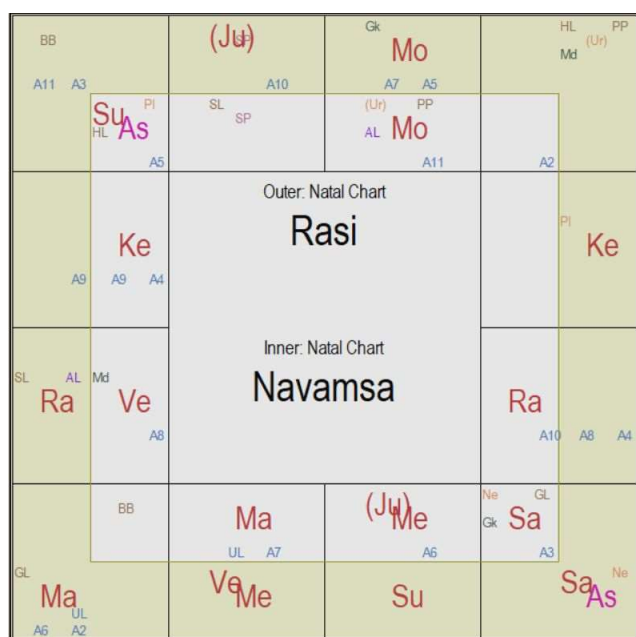
Body	Longitude	Nakshatra	Pada	Rasi	Nava...
Lagna	11 Cn 44' 50.82"	Push	3	Cn	Li
Sun - AK	26 Aq 17' 36.79"	PBha	2	Aq	Ta
Moon - DK	6 Ta 06' 43.80"	Krit	3	Ta	Aq
Mars - MK	18 Aq 46' 24.22"	Sata	4	Aq	Pi
Mercury - GK	8 Pi 48' 24.25"	UBha	2	Pi	Vi
Jupiter - PK	16 Pi 07' 14.80"	UBha	4	Pi	Sc
Venus - PiK	16 Cp 48' 36.91"	Srav	3	Cp	Ge
Saturn (R) - BK	21 Vi 36' 48.82"	Hast	4	Vi	Cn
Rahu - AmK	4 Sg 37' 22.38"	Mool	2	Sg	Ta
Ketu	4 Ge 37' 22.38"	Mrig	4	Ge	Sc

Planet	Ecliptic longitude	Ecliptic latitude	Right ascension	Declination	(AU) Distance
Mercury	1°39'57"	-0°12'10"	00:06:26	0°28'35"	1.2130
Venus	310°5'28"	0°17'6"	20:49:50	-17°26'28"	1.1197
Mars	342°17'54"	-1°1'59"	22:56:18	-7°54'4"	2.3601
Jupiter	9°59'13"	-1°5'50"	00:38:26	2°56'46"	5.8677
Saturn	195°40'30"	2°41'51"	13:01:55	-3°40'45"	8.7038
Uranus	359°55'9"	-0°42'24"	00:00:50	-0°40'50"	21.0638
Neptune	329°10'50"	-0°29'26"	22:05:55	-12°13'5"	30.9389
Pluto	277°18'37"	4°28'48"	18:30:48	-18°45'46"	32.2658

SYNOPSIS:

- Saturn closer to Earth at a distance of 8.7 AU.
- Saturn in retrograde motion on Earthy sign of Virgo aspected by the conjunction of Jupiter and Mercury.
- Close conjunction of Jupiter and Mercury in the same nakshatra in the sign of Pisces.
- In Navamsha chart, Taurus and Scorpio signs are heavily afflicted with nodes and Jupiter.
- 4th house lord and 11th house lord in 7th house presence in Capricorn indicates chances of unrest in Mundane astrology.

CHART NO 16 : KAMCHATKA, RUSSIA - 4/11/1952 3:58 AM



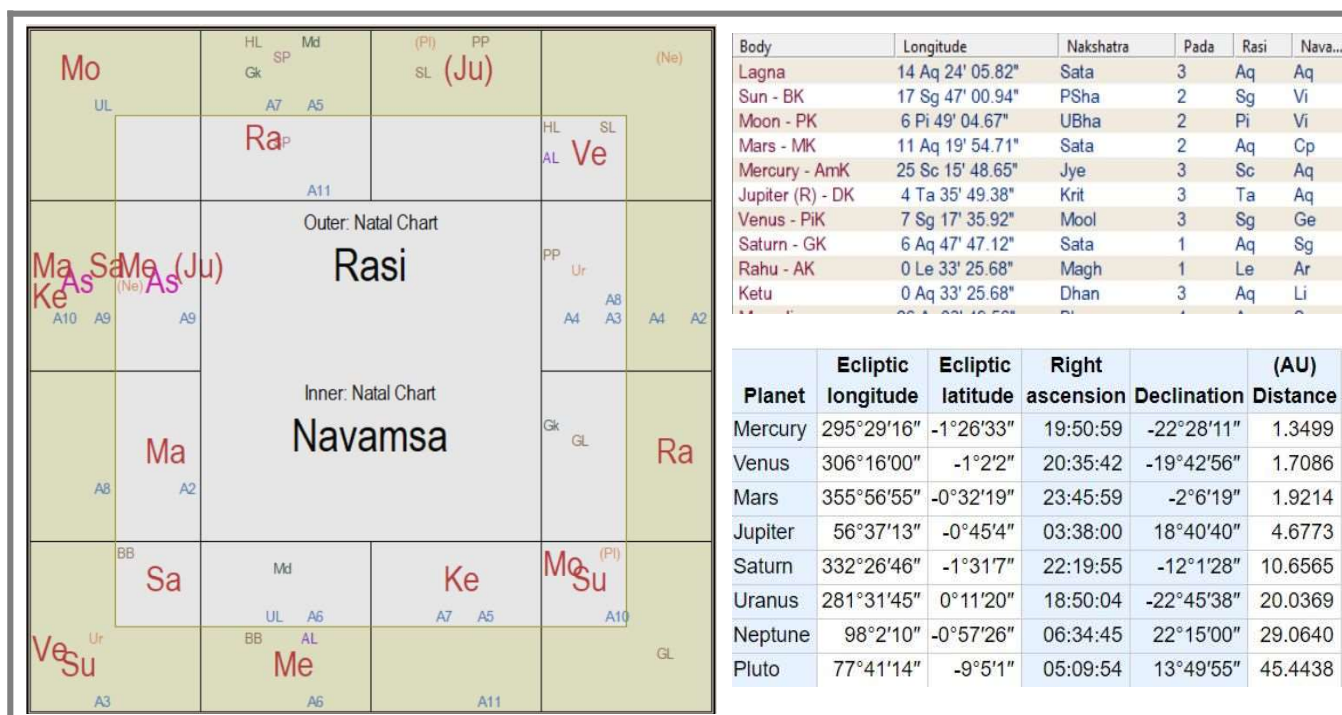
Body	Longitude	Nakshatra	Pada	Rasi	Nava...
Lagna	7 Vi 36' 39.37"	UPha	4	Vi	Pi
Sun - PiK	18 Li 21' 41.53"	Swat	4	Li	Pi
Moon - PK	14 Ta 33' 58.48"	Rohi	2	Ta	Ta
Mars - AmK	23 Sg 26' 25.34"	PSha	4	Sg	Sc
Mercury - GK	10 Sc 22' 52.82"	Anu	3	Sc	Li
Jupiter (R) - BK	23 Ar 17' 50.90"	Bhar	3	Ar	Li
Venus - MK	22 Sc 28' 13.36"	Jye	2	Sc	Cp
Saturn - AK	27 Vi 37' 09.20"	Chit	2	Vi	Vi
Rahu - DK	23 Cp 56' 47.84"	Dhan	1	Cp	Le
Ketu	23 Cn 56' 47.84"	Asre	3	Cn	Aq

Planet	Ecliptic longitude	Ecliptic latitude	Right ascension	Declination	(AU) Distance
Mercury	243°3'29"	-2°33'45"	16:01:54	-23°17'23"	1.1390
Venus	255°9'27"	-1°26'3"	16:54:52	-24°2'46"	1.2929
Mars	286°19'39"	-1°43'45"	19:11:45	-24°9'54"	1.4657
Jupiter	46°33'26"	-1°19'38"	02:57:56	15°31'12"	3.9955
Saturn	200°45'52"	2°15'53"	13:20:09	-6°0'36"	10.5850
Uranus	108°29'20"	0°25'3"	07:20:21	22°35'3"	18.3645
Neptune	202°10'25"	1°37'14"	13:24:26	-7°7'58"	31.2413
Pluto	143°9'33"	9°12'36"	09:55:01	22°28'44"	35.7925

SYNOPSIS:

- Jupiter closer to Earth at a distance of 3.9 AU.
- Jupiter in retrograde motion aspecting the displacement lord Mars.
- Exchange of lords of 4th house and 8th house i.e Mars and Jupiter.
- Mars at maximum declination from Earth.
- Conjunction of lagna lord and 2nd house lord in 3rd house aspected by Moon would have triggered the jolts along.
- Venus at maximum declination from Earth.
- Retrograde Jupiter and Mercury conjunct in the 8th house in the D9 chart from the lagna where Jupiter is the lagna lord.
- Vargothama Moon in D9 is getting aspect from the mars activating the Taurus and Scorpio house of the Kalapurusha.

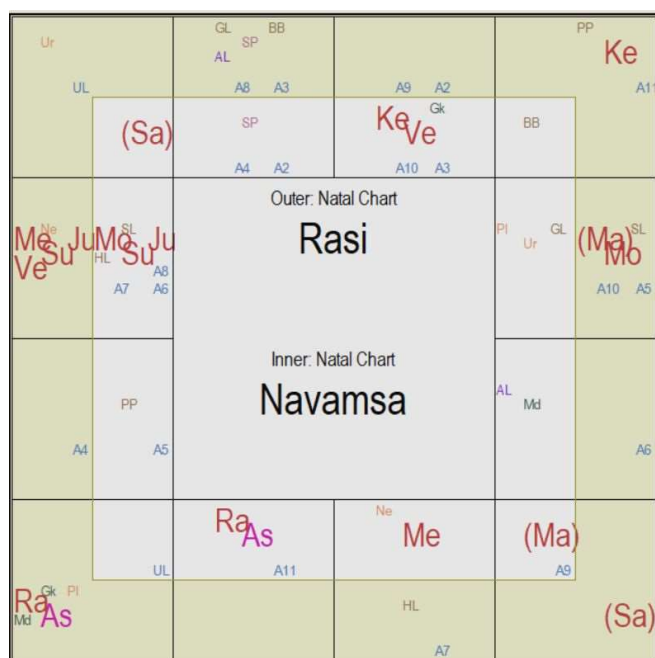
CHART NO 17 : ECUADOR ,COLOMBIA – 31/1/1906 10:00 AM



SYNOPSIS:

- Jupiter in retrograde motion and is closer to Earth at a distance of 4.6 AU.
- Mercury at maximum declination from Earth.
- Retro Jupiter and Mercury aspecting each other hence activating the Taurus and Scorpio house of the Kalapurusha chart.
- Mercury and Jupiter conjunct in lagna aspected by lagna lord in the Navamsha chart.
- Exchange of house between Jupiter and Saturn in Navamsha chart.
- Explosive combination of Ketu , Mars and Saturn in the lagna in the D1 chart indicating distress period.

CHART NO 18 : MAULE, CHILE – 27/2/2010 3:34 PM



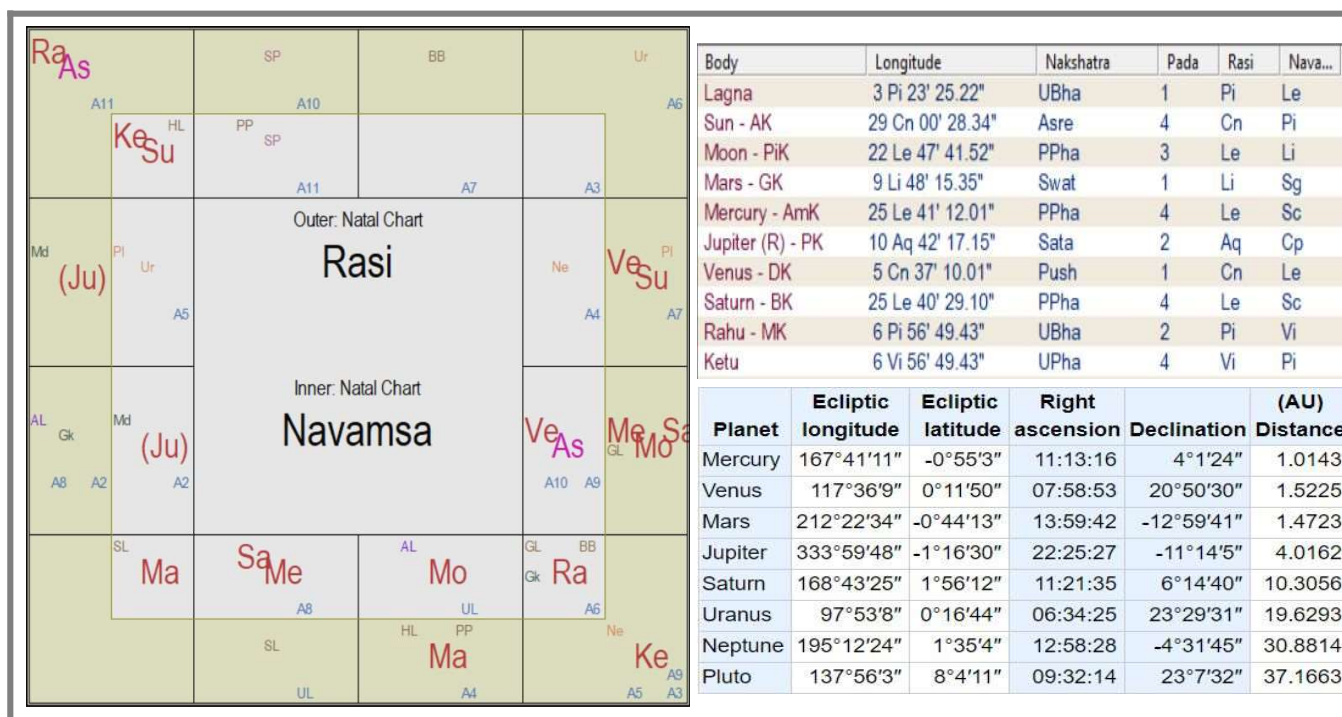
Body	Longitude	Nakshatra	Pada	Rasi	Nava...
Lagna	25 Sg 07' 59.62"	PSha	4	Sg	Sc
Sun - MK	14 Aq 33' 29.77"	Sata	3	Aq	Aq
Moon - AmK	24 Cn 25' 05.70"	Asre	3	Cn	Aq
Mars (R) - PK	7 Cn 07' 17.75"	Push	2	Cn	Vi
Mercury - DK	2 Aq 07' 16.35"	Dhan	3	Aq	Li
Jupiter - BK	15 Aq 27' 20.63"	Sata	3	Aq	Aq
Venus - AK	25 Aq 43' 39.08"	PBha	2	Aq	Ta
Saturn (R) - PiK	8 Vi 59' 14.53"	UPha	4	Vi	Pi
Rahu - GK	24 Sg 35' 56.77"	PSha	4	Sg	Sc
Ketu	24 Ge 35' 56.77"	Puna	2	Ge	Ta

Planet	Ecliptic longitude	Ecliptic latitude	Right ascension	Declination	(AU) Distance
Mercury	325°1'39"	-2°6'37"	21:52:10	-15°10'00"	1.3471
Venus	348°54'40"	-1°24'26"	23:21:26	-5°40'57"	1.6725
Mars	121°13'8"	4°2'45"	08:17:40	23°49'55"	0.7588
Jupiter	339°17'42"	-0°55'56"	22:44:55	-8°56'54"	5.9803
Saturn	183°2'15"	2°31'35"	12:15:10	1°6'39"	8.5871
Uranus	355°30'59"	-0°43'15"	23:44:41	-2°26'37"	21.0375
Neptune	326°36'20"	-0°25'29"	21:55:55	-13°2'44"	30.9922
Pluto	275°2'43"	5°4'50"	18:21:10	-18°15'56"	32.2180

SYNOPSIS:

- Saturn in retrograde motion and is closer to Earth at a distance of 8.5 AU.
- Mars at maximum declination from Earth.
- Retro Saturn at Earthy sign of Virgo.
- Mars is closer to Earth at a distance of 0.7 AU.
- Mercury and Jupiter conjunct in 3rd house aspected by Retrograde Mars in the D1 chart.
- Moon could have triggered the incident when being at close conjunction with retrograde Mars.
- Close conjunction of Mercury and Jupiter indicating the possibility.
- Nodes in the Taurus and Scorpio axis in the D9 chart .

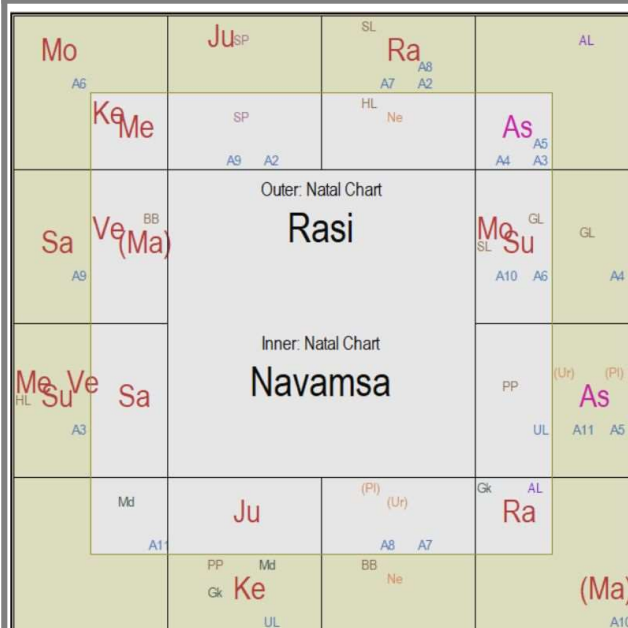
CHART NO 19 : DISPUR , INDIA – 15/8/1950 7:39 PM



SYNOPSIS:

- Jupiter closer to Earth at a distance of 4.0 AU.
- Jupiter in Retrograde motion mutually aspecting Mercury, Saturn and Moon through 7th aspect in D1 chart.
- Venus at maximum declination from Earth.
- Mars aspecting Rahu in Pisces through 8th aspect which is also being the lagna during the event.
- Solar ingress period into Leo.

CHART NO 20 : RAT ISLAND, ALASKA – 4/2/1965 19:01 PM



Body	Longitude	Nakshatra	Pada	Rasi	Nava...
Lagna	8 Le 46' 01.68"	Magh	3	Le	Ge
Sun - AmK	22 Cp 39' 55.22"	Srav	4	Cp	Cn
Moon - DK	0 Pi 28' 40.29"	PBha	4	Pi	Cn
Mars (R) - PK	4 Vi 21' 28.88"	UPha	3	Vi	Aq
Mercury - MK	9 Cp 15' 53.17"	USha	4	Cp	Pi
Jupiter - AK	23 Ar 50' 42.46"	Bhar	4	Ar	Sc
Venus - PiK	6 Cp 17' 56.19"	USha	3	Cp	Aq
Saturn - BK	11 Aq 39' 30.67"	Sata	2	Aq	Cp
Rahu - GK	26 Ta 45' 14.72"	Mrig	2	Ta	Vi
Ketu	26 Sc 45' 14.72"	Jye	4	Sc	Pi

Planet	Ecliptic longitude	Ecliptic latitude	Right ascension	Declination	(AU) Distance
Mercury	298°49'34"	-1°30'9"	20:05:09	-21°52'10"	1.3438
Venus	296°37'28"	-0°26'55"	19:54:59	-21°16'30"	1.6109
Mars	177°54'34"	3°40'40"	11:58:11	4°12'20"	0.8125
Jupiter	47°0'49"	-0°53'53"	02:59:15	16°3'31"	4.8622
Saturn	334°43'57"	-1°33'54"	22:28:40	-11°14'3"	10.6514
Uranus	163°59'30"	0°48'37"	11:02:16	7°2'49"	17.4326
Neptune	229°55'20"	1°45'21"	15:11:52	-16°1'56"	30.4155
Pluto	165°47'56"	14°33'12"	11:31:22	18°57'58"	31.8552

SYNOPSIS:

- Mars is closer to Earth at 0.81 AU from Earth.
- Venus at maximum declination from Earth.
- Mars in retrograde motion in the earthy sign of Virgo mutually aspected by Moon from Pisces.
- Mars aspecting Jupiter in Aries sign of the kalapurusha chart which is also the 4th lord from the placement of Mars in D1 chart.
- Taurus and Scorpio axis afflicted by Nodes.
- Mercury at maximum declination from Earth.