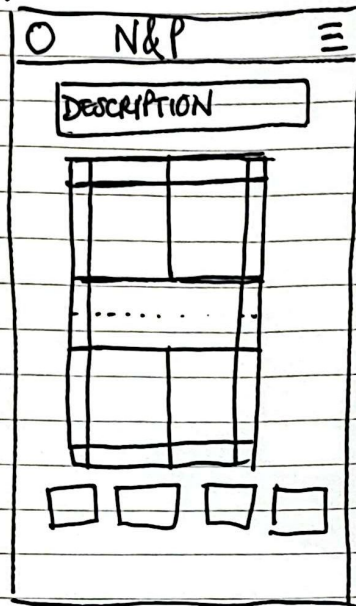
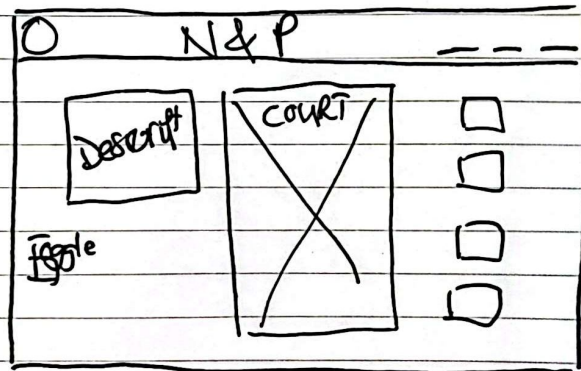


Mobile.



Vertical display cont.
 → Zoom in / out on mobile.


Tablet / laptop ok



display cont horizontal / vertical ?

Tablet / laptop.





Badminton
→ Basics
→ Skills

→ Court
Tells you about court
Game playing info
Little game practice

Test your
Chud area to see description
+ Tool Tip "Hint"
popup box

or label Des.

Single screen (double screen)
Flipping R/L
side: Tilt to
detect L/R side



Event
detect tilt

Explain

I want to know which areas of court are valid for allowing ~~scenarios~~ scenarios

- : single court
- : double court
- : single serve
- : double serve

Single background color.

Position of shuttle.

Where to serve from.
→ valid service

Court + shuttle Single background color.

: Position of players.

ask user where to serve to.

- Demonstrate in play areas
→ on badminton court.

SHOW ME WHERE VALID SERVICE
SINGLE / DOUBLE

TEACH SOMEONE BASIC RULES
TO PLAY BADMINTON / COURT

Name dir securin → set 14.

Single serve
Try valid serve



TOP

NET

REAR L TEAM	REAR L	REAR R	REAR R TEAM
MIDDLE L		MIDDLE R	
TEAM	MIDDLE L	MIDDLE R	TEAM

double

do

single

single

Try

Try valid serve

Accessibility

Button - Try a valid serve

CLICK → show me where a valid d service.

SHOW LOCATION OF SHUTTLE.

TAP TO WHERE THEY WANT TO SERVICE TO

→ CHECK TO SEE IF VALID.

list of valid areas.

→ if statement