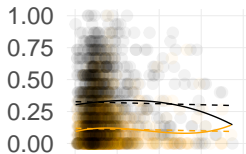
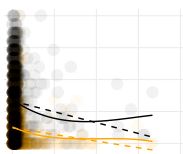


prevalence

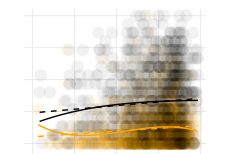
improved_sewer



unimproved_sewer



surface_sewer



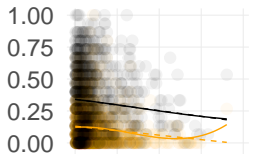
0.00 0.25 0.50 0.75 1.00

year

— 2009

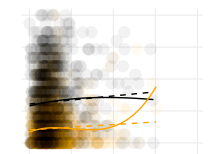
— 2015

improved_sewer



0.00 0.25 0.50 0.75 1.00

unimproved_sewer



0.00 0.25 0.50 0.75 1.00

access fraction