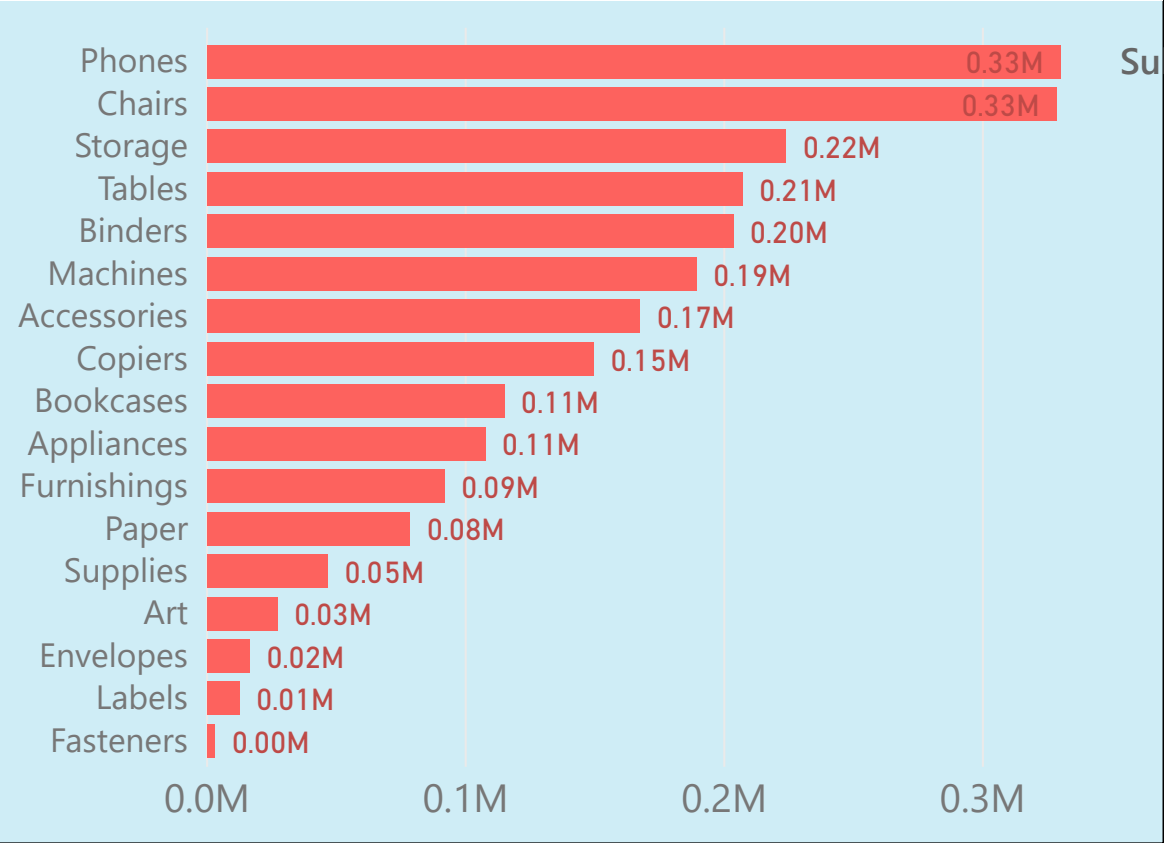
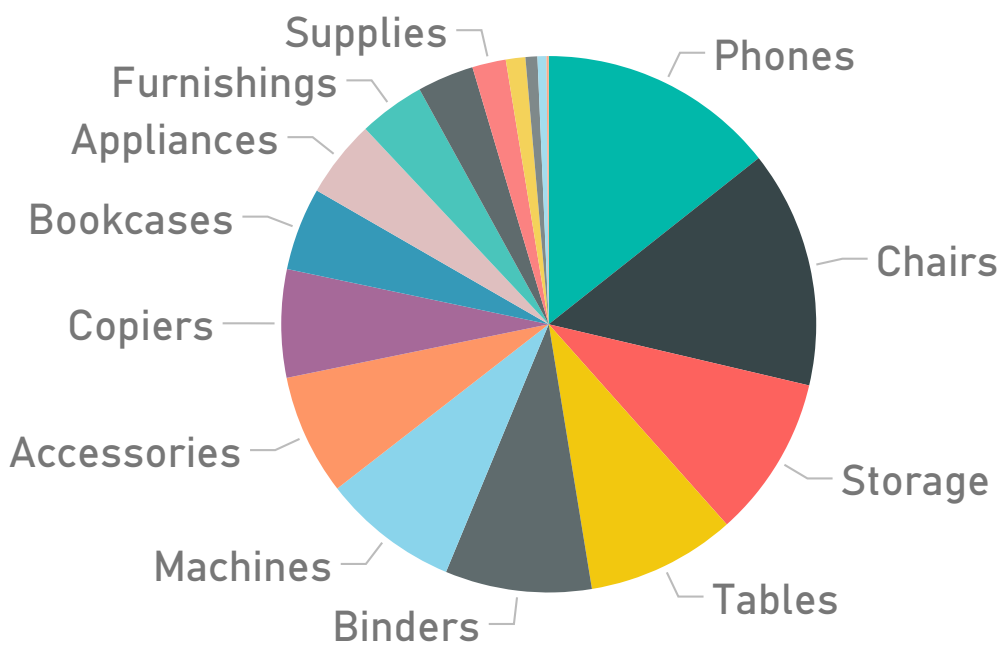


Sales by Sub-Category



Sales by Sub-Category

Sub-Category ● Phones ● Chairs ● Storage ● Tables ● Binders ● Machines ● Accessories ▶



Region	Furniture	Office Supplies	Technology	Total
Central	163,797.16	167,026.42	170,416.31	501,239.89
East	208,291.20	205,516.06	264,973.98	678,781.24
South	117,298.68	125,651.31	148,771.91	391,721.91
West	252,612.74	220,853.25	251,991.83	725,457.82
Total	741,999.80	719,047.03	836,154.03	2,297,200.86

Segment	Person	Category
Consumer	Anna Andreadi	Furniture
Consumer	Anna Andreadi	Office Sup
Consumer	Anna Andreadi	Technolog
Consumer	Cassandra Brandow	Furniture
Consumer	Cassandra Brandow	Office Sup
Consumer	Cassandra Brandow	Technolog
Consumer	Chuck Magee	Furniture

Segment

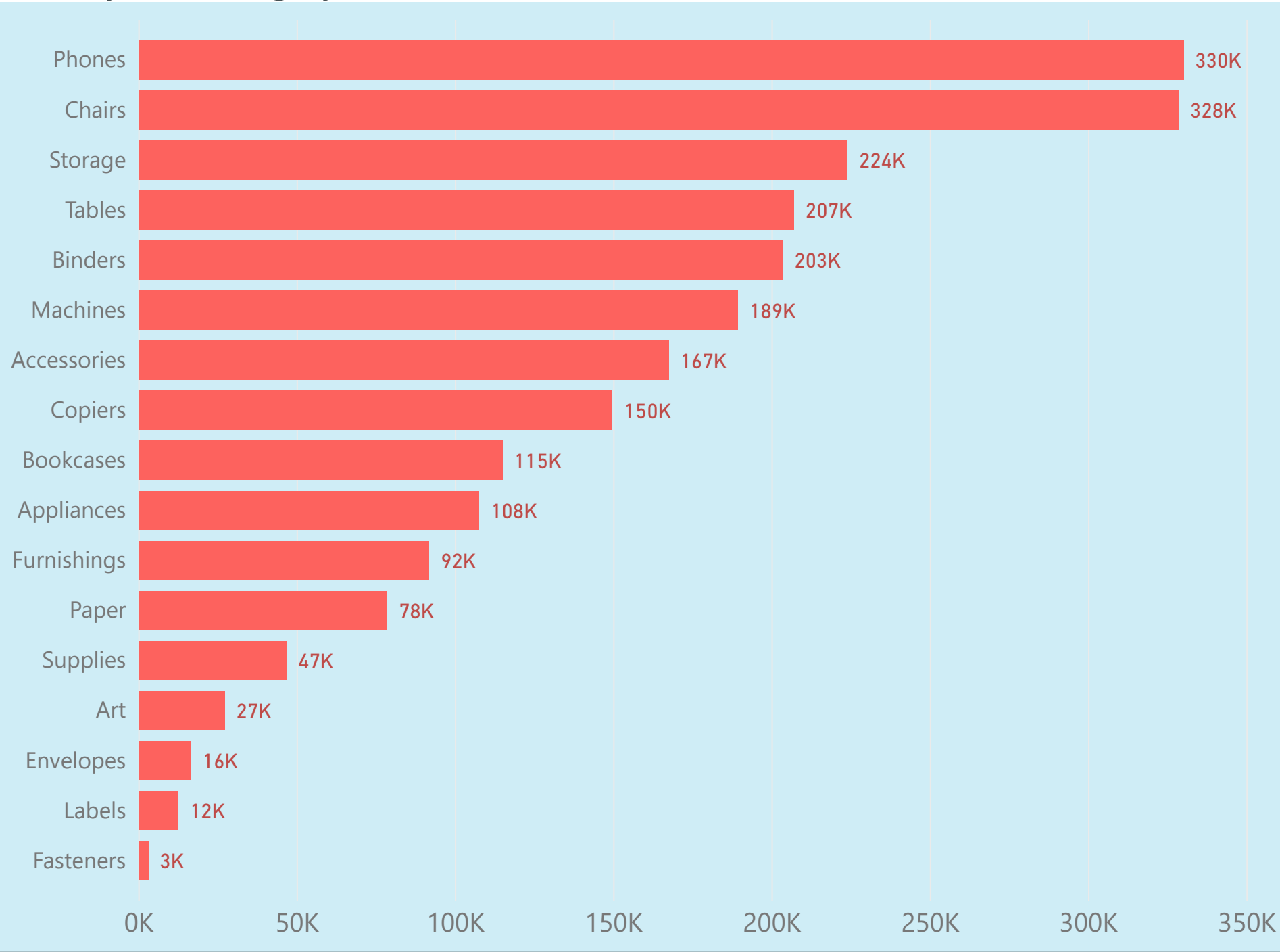
Consumer

Home Office

< >

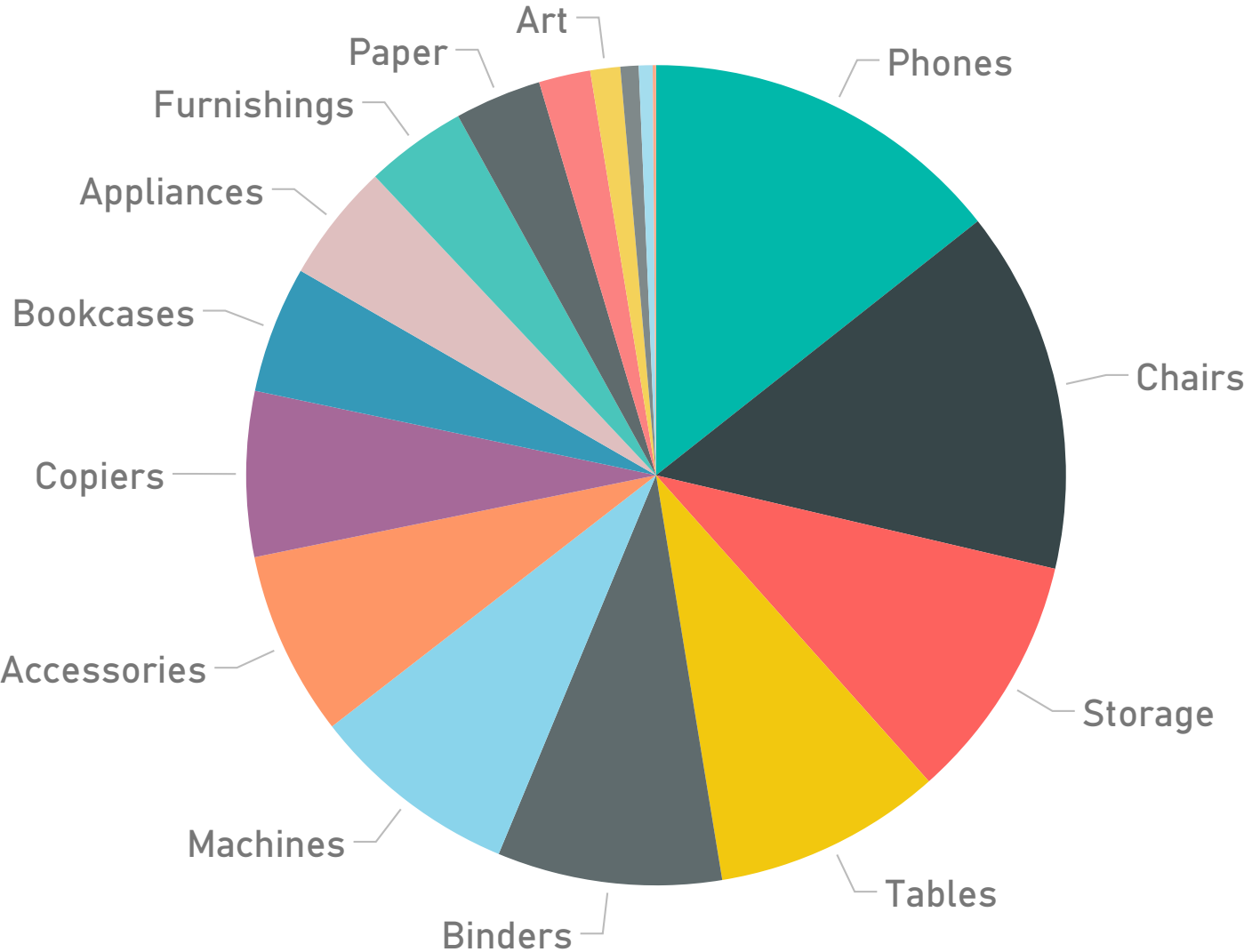
Region	Sales
Central	501,239.89
South	391,721.91
Total	892,961.80

Sales by Sub-Category



# Sales by Sub-Category

Sub-Category    Phones   Chairs   Storage   Tables   Binders   Machines   Access...   Copiers   Bookcases   Appla...   ▶



Region	Furniture	Office Supplies	Technology	Total
Central	163,797.16	167,026.42	170,416.31	501,239.89
East	208,291.20	205,516.06	264,973.98	678,781.24
South	117,298.68	125,651.31	148,771.91	391,721.91
West	252,612.74	220,853.25	251,991.83	725,457.82
Total	741,999.80	719,047.03	836,154.03	2,297,200.86

Segment	Person	Category
Consumer	Anna Andreadi	Furniture
Consumer	Anna Andreadi	Office Supplies
Consumer	Anna Andreadi	Technology
Consumer	Cassandra Brandow	Furniture
Consumer	Cassandra Brandow	Office Supplies
Consumer	Cassandra Brandow	Technology
Consumer	Chuck Magee	Furniture
Consumer	Chuck Magee	Office Supplies
Consumer	Chuck Magee	Technology
Consumer	Kelly Williams	Furniture
Consumer	Kelly Williams	Office Supplies
Consumer	Kelly Williams	Technology

Segment ^

Consumer

Home Office v

< >

Region	Sales
Central	501,239.89
South	391,721.91
Total	892,961.80