

# Pizza Place Sales Analysis Report

Total Orders  
**21350**

Total Revenue  
**817.86K**

Average Order Value  
**38.31**

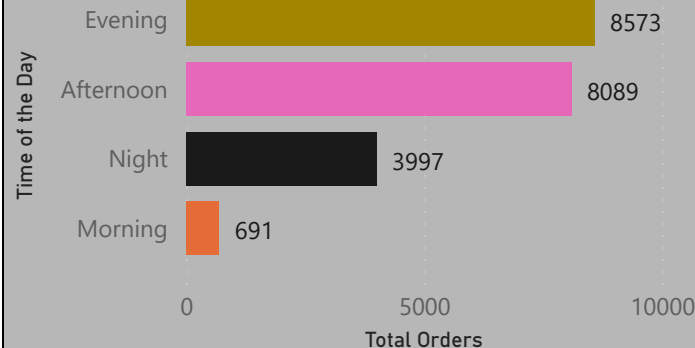
Number of pizzas  
**49574**

Count of Category  
**4**

Types of Pizzas  
**32**

## Orders|Every Session

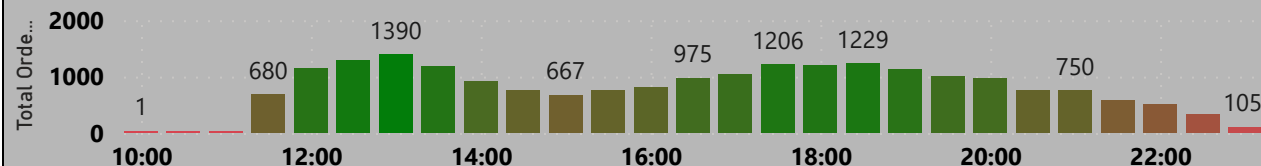
Total Orders 0.69K 8.57K



| Day Name  | 10:00 AM | 11:00 AM | 12:00 PM | 01:00 PM | 02:00 PM | 03:00 PM | 04:00 PM | 05:00 PM | 06:00 PM | 07:00 PM | 08:00 PM | 09:00 PM | 10:00 PM | 11:00 PM | Total |
|-----------|----------|----------|----------|----------|----------|----------|----------|----------|----------|----------|----------|----------|----------|----------|-------|
| Friday    |          |          | 426      | 601      | 346      | 178      | 254      | 315      | 497      | 481      | 382      | 370      | 246      | 95       | 4191  |
| Monday    |          | 3        | 485      | 559      | 284      | 173      | 216      | 319      | 399      | 299      | 242      | 149      | 121      | 14       | 3263  |
| Saturday  |          |          | 237      | 357      | 297      | 293      | 262      | 332      | 387      | 363      | 412      | 378      | 232      | 108      | 3658  |
| Sunday    |          | 4        | 299      | 376      | 344      | 271      | 229      | 303      | 356      | 296      | 268      | 200      | 117      | 14       | 3077  |
| Thursday  |          | 5        | 451      | 680      | 456      | 211      | 262      | 334      | 417      | 348      | 255      | 172      | 91       | 14       | 3696  |
| Tuesday   | 4        |          | 426      | 577      | 351      | 194      | 242      | 342      | 306      | 332      | 272      | 183      | 113      | 5        | 3347  |
| Wednesday |          | 5        | 467      | 586      | 400      | 216      | 256      | 363      | 367      | 336      | 250      | 154      | 121      | 12       | 3533  |
| Total     | 4        | 17       | 2791     | 3736     | 2478     | 1536     | 1721     | 2308     | 2729     | 2455     | 2081     | 1606     | 1041     | 262      | 24765 |

## Orders|Every Hour

Total Orders 0K 1.39K



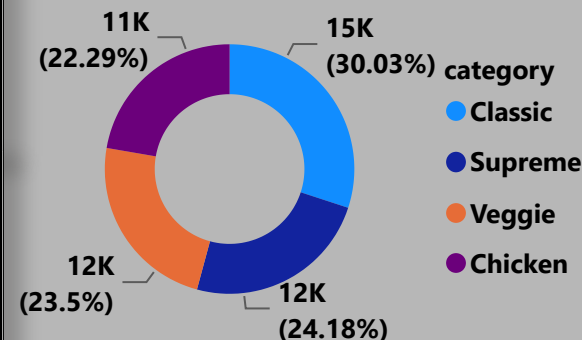
## Top 3|Basis Revenue

| Pizza Name                 | Sales       |
|----------------------------|-------------|
| The Thai Chicken Pizza     | 43,434.25   |
| The Barbecue Chicken Pizza | 42,768.00   |
| The Green Garden Pizza     | 14,500.00   |
| Total                      | 1,27,611.75 |

## Bottom 3|Basis Revenue

| Pizza Name                 | Sales     |
|----------------------------|-----------|
| The Spinach Supreme Pizza  | 15,277.75 |
| The Green Garden Pizza     | 13,955.75 |
| The Barbecue Chicken Pizza | 11,500.00 |
| Total                      | 40,822.00 |

## Sum of quantity by category



## Sum of quantity by size

