

# BANK LOAN REPORT | SUMMARY



Summary

Overview

Details

State

All

Grade

All

Purpose

All

Total Loan Applications

38.6K

MTD

4.3K

MoM

6.9%

Total Funded Amount

\$435.8M

MTD

\$54.0M

MoM

13.0%

Total Amount Received

\$473.1M

MTD

\$58.1M

MoM

15.8%

Avg Interest Rate

12.0%

MTD

12.4%

MoM

3.5%

Average DTI

13.3%

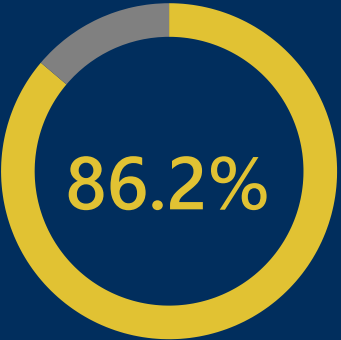
MTD

13.7%

MoM

2.7%

GOOD LOAN ISSUED



Good Loan Applicants

33K

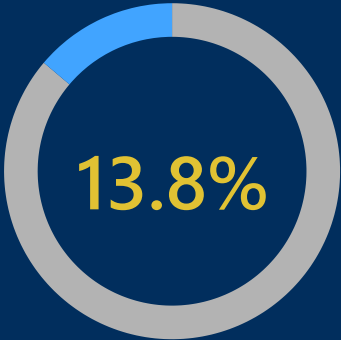
Good Loan Funded Amount

\$370.2M

Good Loan Amount Received

\$435.8M

BAD LOAN ISSUED



Bad Loan Applicants

5K

Bad Loan Funded Amount

\$65.5M

Bad Loan Amount Received

\$37.3M

## LOAN STATUS

loan_status	Total Loan Application	Total Funded Amount	Total Amount Received	MTD Total Funded Amount	MTD Total Amount Received	Avg Interest Rate	Average DTI
Fully Paid	32145	\$35,13,58,350	\$41,15,86,256	\$4,13,02,025	\$4,78,15,851	11.64%	13.17%
Charged Off	5333	\$6,55,32,225	\$3,72,84,763	\$87,32,775	\$53,24,211	13.88%	14.00%
Current	1098	\$1,88,66,500	\$2,41,99,914	\$39,46,625	\$49,34,318	15.10%	14.72%
Grand Total	38576	\$43,57,57,075	\$47,30,70,933	\$5,39,81,425	\$5,80,74,380	12.05%	13.33%

# BANK LOAN REPORT | SUMMARY



Summary

Overview

Details

Select Measure

Total Loan Applicat... ▾

State

All ▾

Grade

All ▾

Good Vs Bad Loan

All ▾

Total Loan Applications

38.6K

MTD

4.3K

MoM

6.9%

Total Funded Amount

\$435.8M

MTD

\$54.0M

MoM

13.0%

Total Amount Received

\$473.1M

MTD

\$58.1M

MoM

15.8%

Avg Interest Rate

12.0%

MTD

12.4%

MoM

3.5%

Average DTI

13.3%

MTD

13.7%

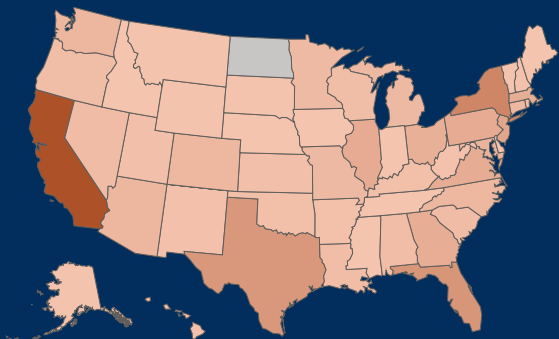
MoM

2.7%

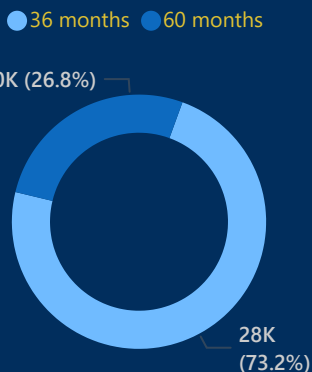
Total Loan Application by Month



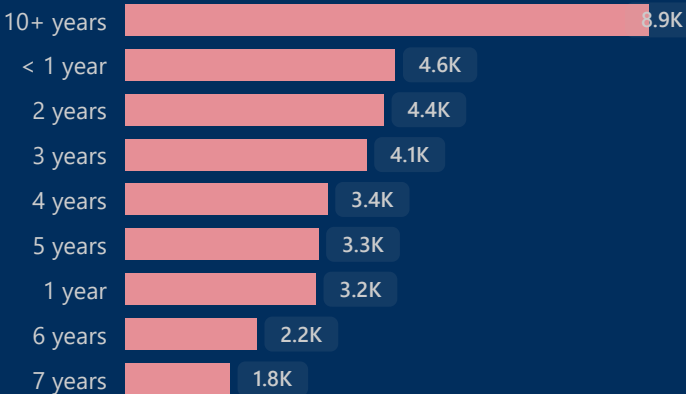
Total Loan Application by State



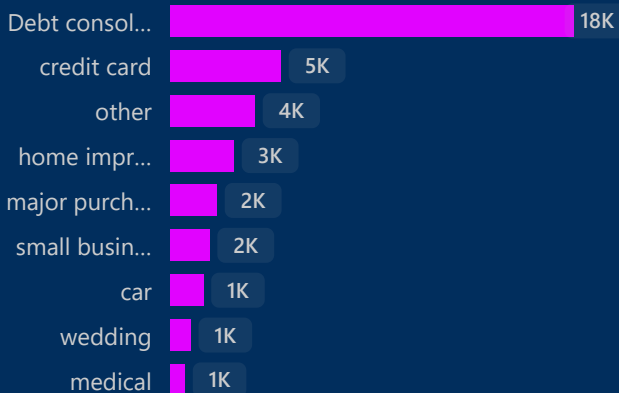
Total Loan Application by Term



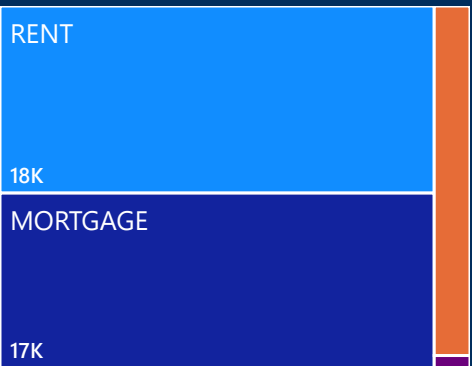
Total Loan Application by Employee Length



Total Loan Application by Purpose



Total Loan Application by Home Ownership



# BANK LOAN REPORT | SUMMARY



Total Loan Applications

38.6K

MTD

4.3K

MoM

6.9%

Total Funded Amount

\$435.8M

MTD

\$54.0M

MoM

13.0%

Total Amount Received

\$473.1M

MTD

\$58.1M

MoM

15.8%

Avg Interest Rate

12.0%

MTD

12.4%

MoM

3.5%

Average DTI

13.3%

MTD

13.7%

MoM

2.7%

Summary

Overview

Details

State

All



Grade

All



Good Vs Bad Loan

All



id	Purpose	Home Ownership	Grade	Sub Grade	Issue Date	Funded Amount	Interest Rate	Installment	Amount Received
164346	other	RENT	A	A4	07 November 2021	\$500	0.08	15.69	\$565
312505	other	MORTGAGE	B	B2	08 March 2021	\$500	0.10	16.08	\$579
216698	small business	MORTGAGE	B	B5	08 January 2021	\$500	0.10	16.25	\$526
242695	vacation	MORTGAGE	B	B5	08 January 2021	\$500	0.11	16.31	\$580
211133	other	RENT	C	C3	08 January 2021	\$500	0.11	16.47	\$583
520264	other	RENT	A	A3	10 May 2021	\$1,000	0.07	19.87	\$1,180
555777	Debt consolidation	MORTGAGE	A	A5	10 July 2021	\$1,000	0.08	20.22	\$1,213
667850	Debt consolidation	MORTGAGE	B	B2	11 February 2021	\$1,000	0.10	21.25	\$1,151
832773	car	MORTGAGE	B	B3	11 August 2021	\$1,000	0.11	21.74	\$1,236
547294	Debt consolidation	MORTGAGE	B	B3	10 July 2021	\$1,000	0.11	21.81	\$1,200
787054	car	MORTGAGE	B	B4	11 June 2021	\$1,000	0.11	21.99	\$1,264
872700	credit card	MORTGAGE	B	B5	11 September 2021	\$1,000	0.12	22.24	\$1,243
311591	credit card	RENT	A	A1	08 March 2021	\$725	0.07	22.51	\$777
724995	vacation	MORTGAGE	C	C1	11 April 2021	\$1,000	0.13	22.59	\$1,355
725372	small business	RENT	C	C2	11 April 2021	\$1,000	0.13	22.79	\$1,007
629484	Debt consolidation	MORTGAGE	C	C4	10 December 2021	\$1,000	0.13	22.94	\$1,376
687877	moving	RENT	C	C4	11 March 2021	\$1,000	0.14	23.17	\$1,211