



# TRACK YOUR MONEY

## Team 6 Members



Robert Sato

Hemanta Thapa

Siham Argaw

Neel Manthani

Diego Islas

TRACK YOUR MONEY

# Take Control Of your money

Keep track of your small expenses to keep  
your financial life in track.

Log In

Sign Up

A common problem people experience is trying to control their spending. Much of the difficulty arises because people don't know exactly where their money is going. This is where the Track Your Money app comes in.

The screenshot displays the Track Your Money App interface. At the top, there are navigation icons: a hamburger menu, a back arrow, and a forward arrow. Below these is a dark green card titled 'Savings' showing a balance of '\$1800.00'. Underneath the balance, it lists 'Income' as '\$5000.00' and 'expenses' as '\$3200.00'. Below the card are two buttons: 'Expenses' (white with a red border) and 'Income' (solid red), followed by a gear icon for settings. The section below is titled 'Trasaction details' (note the typo). It contains three input fields: 'Date:' with a placeholder 'MM/DD/YYYY' and a calendar icon, 'Type:' with 'Cash' entered, and 'Amount:' with '\$ 5.00' entered. At the bottom of this section is a red 'Record' button.

Savings	
Income	expenses
\$5000.00	\$3200.00

Expenses Income ⚙️

Trasaction details

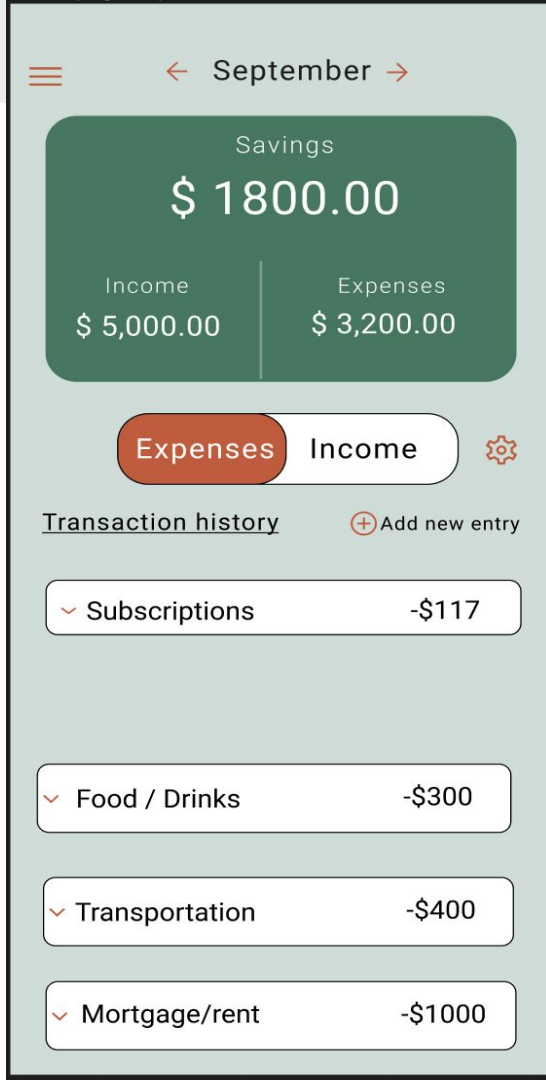
Date:  📅

Type:

Amount:

Record

With Track Your Money App users will be able to track their expenses quickly and easily. Users will be able to input the day they spent money, how much they spent, and what exactly they spent the money on. The app also provides the option of recording income, and date it was received.

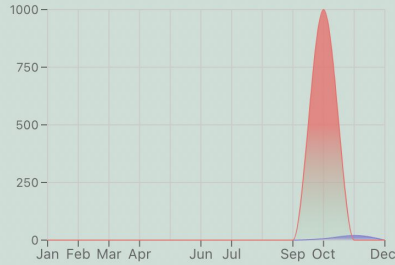


When a user logs in they will be able to see their transaction history for the current month and year, and they can navigate to previous months and see older transactions. On top of their transaction history, the app displays, how much a user saved per month.

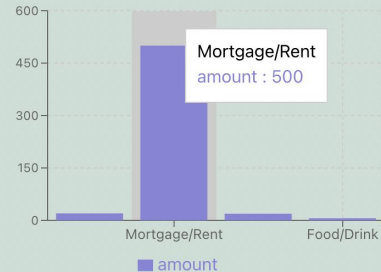
# What makes Track Your Money Different

Track Your Money | About Page

## Insights



## Expense per category



After using the app for some time, users will be able to see a graph that tracks the changes in their incomes and expenses throughout a year. This will make it easier for users to notice when in the year their income and expense vary significantly.

# Software Used For Development



Server Host: Google Compute Engine

Operating System: Debian 10

Database: Mongodb 4.9.1

Web Server: Caddy 2.5.2

Server-Side Language: JS

Web Application Framework : Express

Additional Technologies:

IDE: VS code

# Link to website



<https://csc.csc648team06.com/>