

blinkit

India's Last Minute App

FILTER PANEL

Outlet Location Type
All

Outlet Size
All

Item Type
All

\$1.20M

TOTAL SALES



\$141

AVG SALES



3.9

AVG RATINGS



8523

NO OF ITEMS



Total Sales

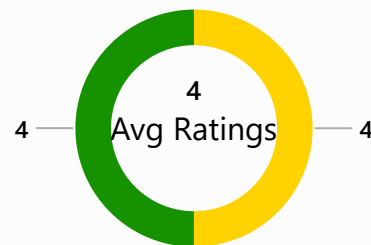
Avg Sales

No of Items

Avg Ratings


Fat Content

Low Fat Regular

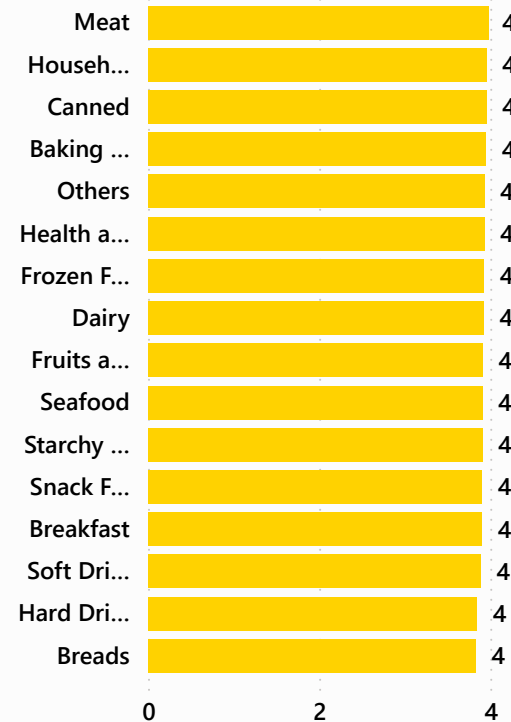


Fat by Outlet

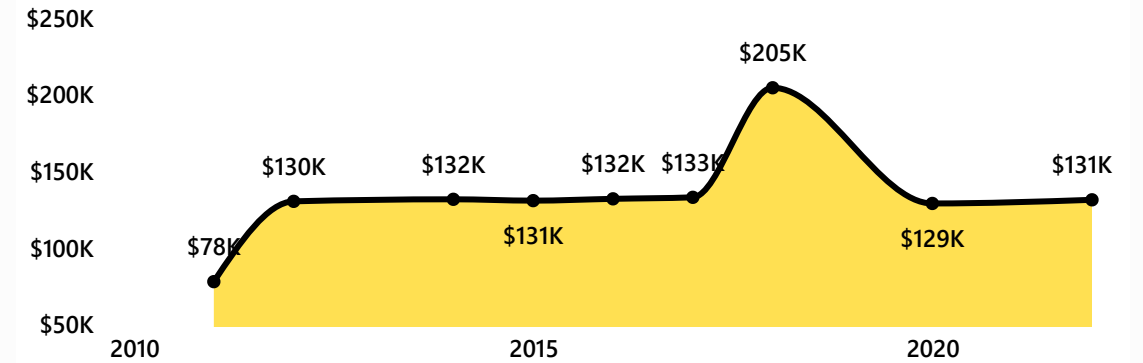
Low Fat Regular



Item Type

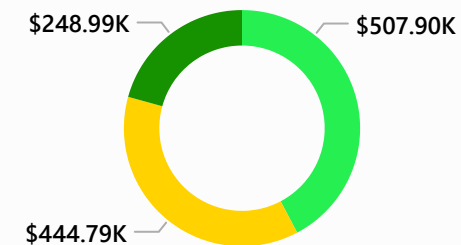


OUTLET ESTABLISHMENT

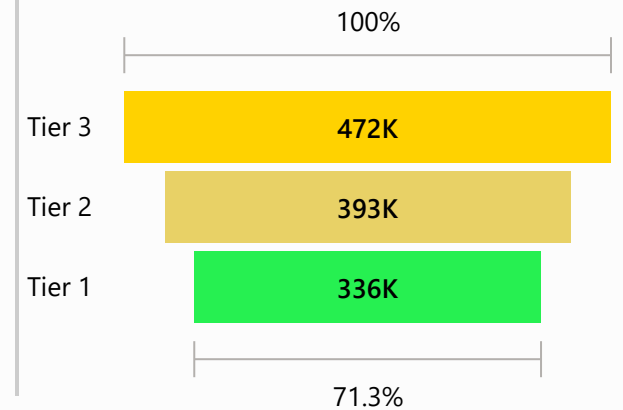


OUTLET SIZE

Medium Small High



OUTLET LOCATION



Outlet Type	Total Sales	No of Items	Avg Sales	Avg Ratings	Item Visibility
Supermarket Type1	\$787.55K	5577	\$141	4	338.65
Grocery Store	\$151.94K	1083	\$140	4	113.57
Supermarket Type2	\$131.48K	928	\$142	4	56.62
Supermarket Type3	\$130.71K	935	\$140	4	54.80