

# ECOMMERCE SALES DASHBOARD

SEGEEMENT

Consumer

Corporate

Home Office

Year To Date Sales

\$5.98M

▼ -0.55%

Year To Date Profit

\$712.64K

▲ 8.04%

Year To Date Quantity

55.39K

▼ -6.57%

Year To Date Profit Margin

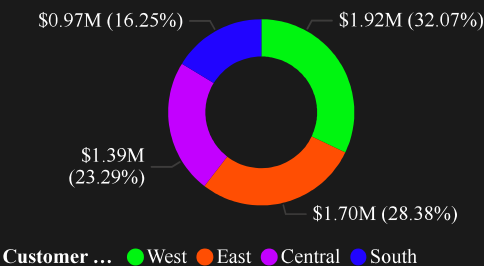
0.12

▲ 8.63%


Sales by Category

category_name	YTD Sales	PYTD Sales	YOY Sales	Trend
Furniture	\$1.30M	1,284K	1.42%	▲
Office Supplies	\$3.62M	3,640K	-0.67%	▼
Technology	\$1.06M	1,087K	-2.46%	▼

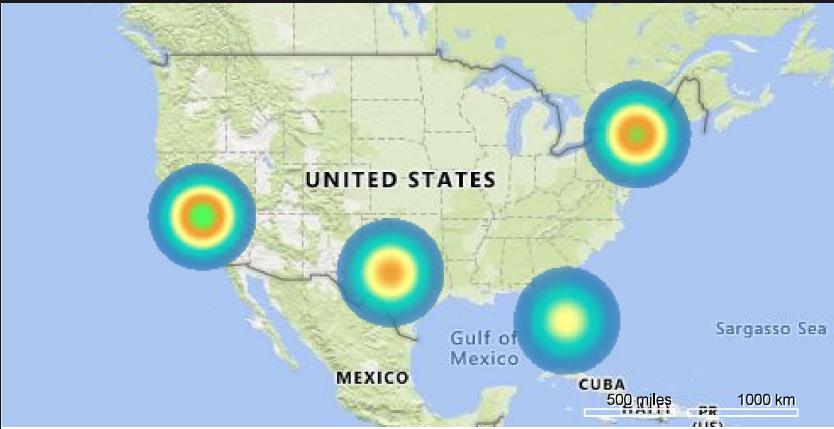
YTD Sales by Region



Top 5 Product by YTD Sales



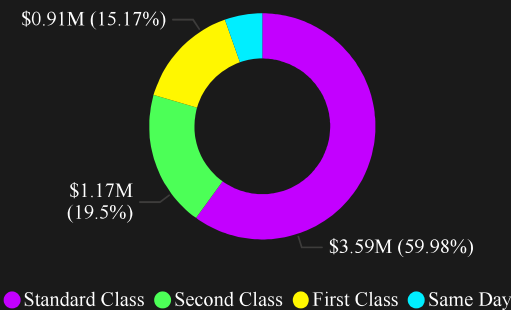
YTD Region Sales Map



49/49 displayed

© 2025 TomTom, © 2025 Microsoft Corporation

YTD Sales by Shiooing Type



Bottom 5 Product by YTD Sales

YTD Sales by product\_name



YTD Sales