

INVENTORY MANAGEMENT DASHBOARD

77.33M

303

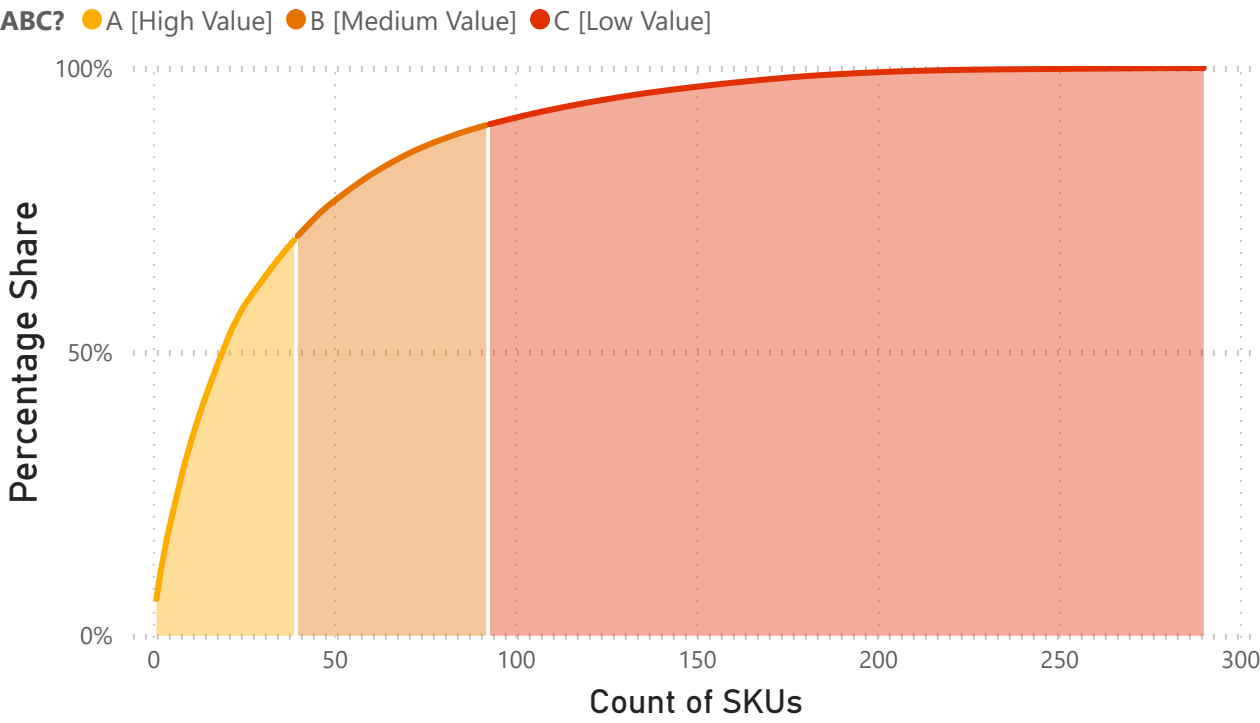
6.59

Current Inv. Value

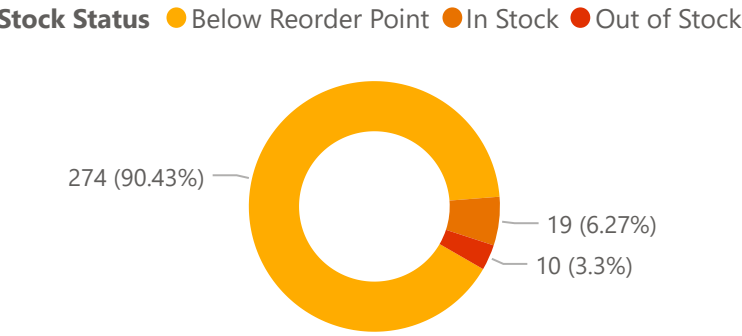
Number of SKUs

Inv. Turnover Ratio

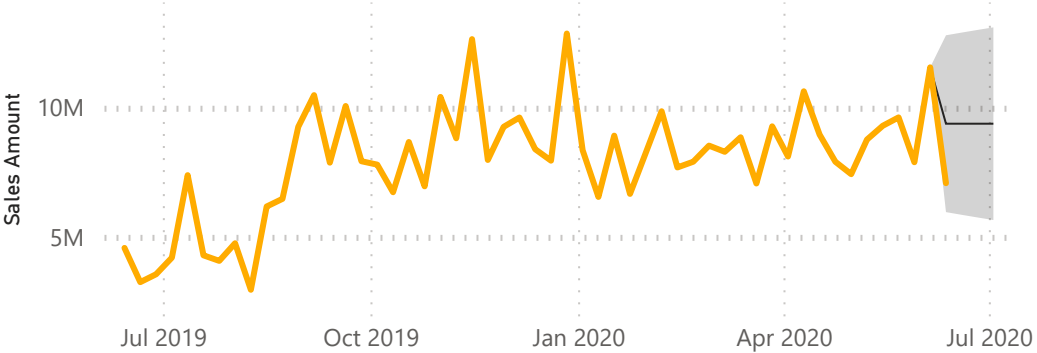
Distribution of ABC



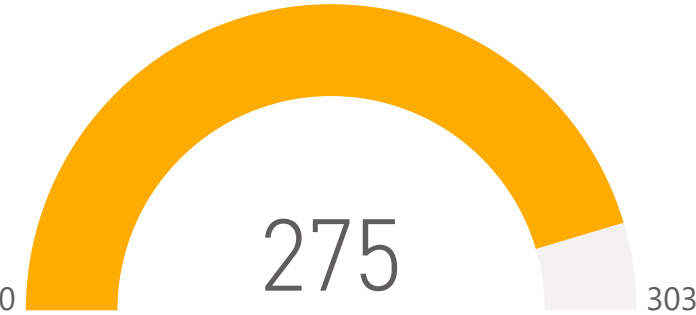
Stock Status



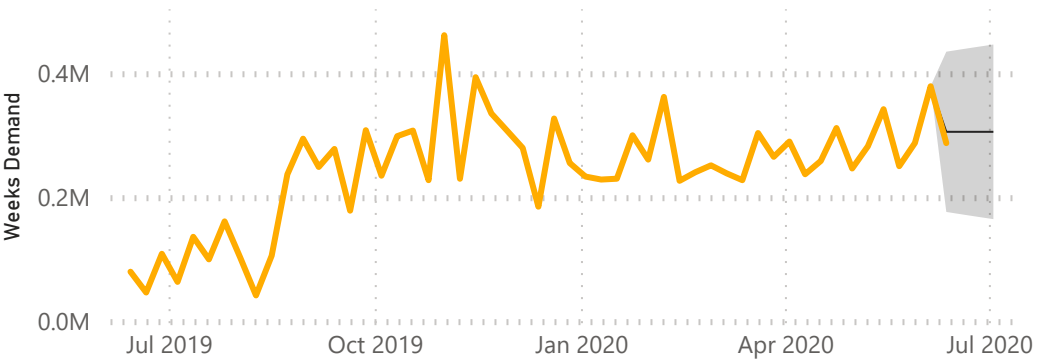
Revenue Flow (Weekly)



SKUs to Reorder



Quantity Flow (Weekly)



Distribution of Annual Revenue

ABC?	X [Uniform Demand]	Y [Variable Demand]	Z [Uncertain Demand]
A [High Value]	79.76M	172.53M	103.02M
B [Medium Value]	8.77M	38.78M	55.55M
C [Low Value]	4.11M	16.32M	30.86M

Distribution of Inventory Turnover Ratio

ABC?	X [Uniform Demand]	Y [Variable Demand]	Z [Uncertain Demand]
A [High Value]	20.65	16.07	6.76
B [Medium Value]	12.20	8.24	2.42
C [Low Value]	11.47	3.95	2.11

Distribution of Current Inventory Value

ABC?	X [Uniform Demand]	Y [Variable Demand]	Z [Uncertain Demand]
A [High Value]	3.86M	10.74M	15.25M
B [Medium Value]	0.72M	4.71M	22.96M
C [Low Value]	0.36M	4.13M	14.62M

SKU ID	Current Stock Quantity	Average Lead Time (days)	Reorder Point	Safety Stock	Stock Status
1009AA	7210	30	67063	61791	Below Reorder Point
1077CA	46516	45	473690	426585	Below Reorder Point
1083AA	48210	45	299113	264315	Below Reorder Point
1116CA	33398	90	794660	722663	Below Reorder Point
1126CA	39270	45	306209	264504	Below Reorder Point
1130AA	13622	90	56950	45067	Below Reorder Point
1145BA	1816	45	27797	26232	Below Reorder Point
1161AA	197	90	34120	31097	Below Reorder Point
1163CA	2161	90	29551	26130	Below Reorder Point
1193BA	2957	90	68507	64341	Below Reorder Point
1196AA	1253	90	914	722	In Stock
1206BA	786	45	10705	9245	Below Reorder Point
1214CA	2472	30	3354	3122	Below Reorder Point
1224AA	194	90	15004	13414	Below Reorder Point
1234BA	532	45	9126	8379	Below Reorder Point
1244AA	2834	45	365074	302814	Below Reorder Point