



ATTENDANCE INSIGHTS

4369

Total Working Days

4012

Present Days

91.83%

Presence %

1.10%

Sick Leave %

10.00%

Work From Home %

Apr 22

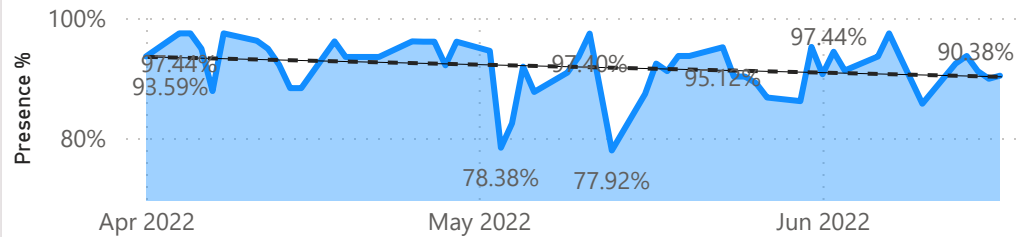
May 22

Jun 22

Presence Insights

Emp_Name	Presence %	WFH %	SL %
Aditya Walls	93.33%	7.14%	0.00%
Adriel Pace	98.21%	5.45%	0.00%
Adyson Moyer	98.21%	10.91%	0.00%
Alexander Davenport	100.00%	100.00%	0.00%
Alyson Huber	100.00%	0.00%	0.00%
Ana Little	76.36%	0.00%	1.82%
Andrew Cummings	95.24%	40.00%	0.00%
April Ayers	96.43%	0.00%	1.79%
Athena Rios	90.00%	7.41%	0.00%
Ayanna Atkins	58.93%	9.09%	10.71%
Bo Cordova	83.93%	23.40%	1.79%
Boston Morse	96.43%	0.00%	0.00%
Briley Orr	92.86%	5.77%	0.00%
Cason David	92.86%	1.92%	2.68%
Caylee Meadows	92.00%	13.04%	0.00%
Chad Macias	93.02%	17.50%	0.00%
Charity Singleton	100.00%	0.00%	0.00%
Chris Frye	98.21%	40.00%	0.00%
Ciara Allison	100.00%	0.00%	0.00%
Cristofer Bernard	91.61%	0.00%	1.79%
Total	91.83%	10.00%	1.10%

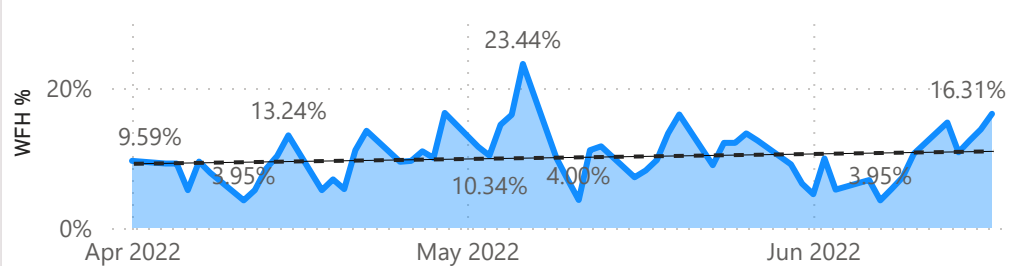
Presence % by Date



Day of Week Presence %

Day of Week	Presence %
Mon	93.21%
Tue	93.03%
Wed	92.11%
Thu	90.72%
Fri	90.19%

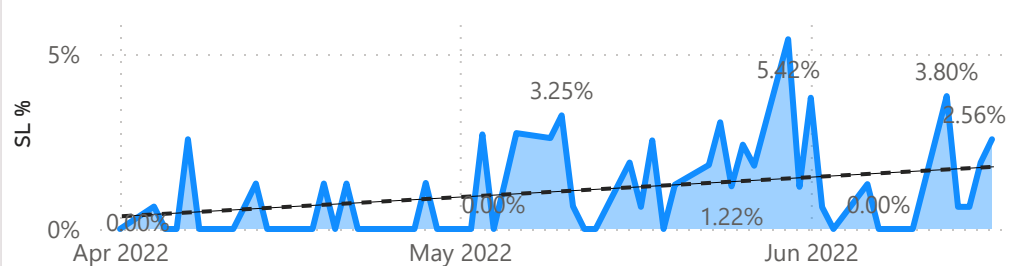
WFH % by Date



Day of Week Work From Home %

Day of Week	Work From Home %
Fri	13.01%
Thu	11.51%
Mon	8.77%
Wed	8.43%
Tue	8.11%

SL % by Date



Day of Week Sick Leave %

Day of Week	Sick Leave %
Mon	1.62%
Tue	1.22%
Thu	1.05%
Wed	0.93%
Fri	0.70%

Emp_Name	April-01-22	April-04-22	April-05-22
Aditya Walls			
Adriel Pace	P	P	P
Adyson Moyer	P	P	P
Alexander Davenport			
Alyson Huber			
Ana Little	P	P	HPL
Andrew Cummings	P	P	P
April Ayers	P	P	P