

HR ANALYTICS 2024 | Overview

Overview

Demographics

Attrition

Performance

1470

Total Employees

1233

Active Employees

882

Male Employees

60 %

588

Female Employees

40 %

237

Inactive Employees

16,12 %

Attrition Rate

Male Attrition

150

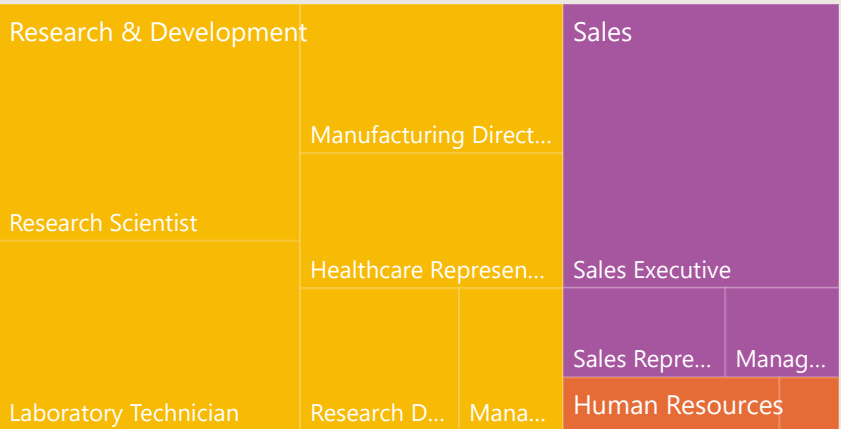
63,29 %

Female Attrition

87

36,71 %

Active Employees by Department and Job Role

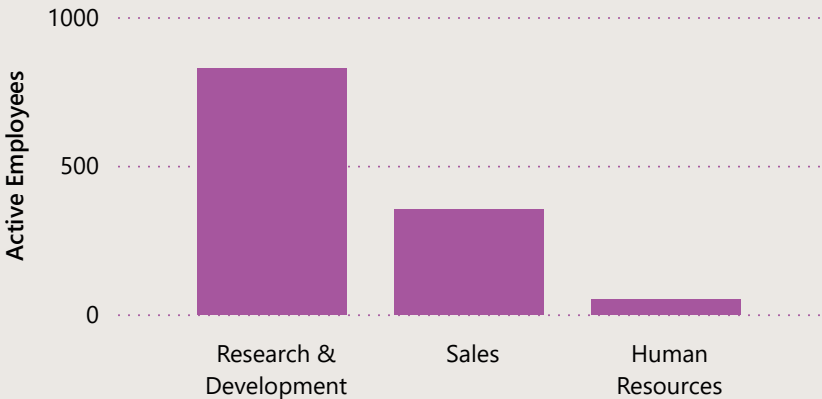


63

Due for Promotion

5,11 %

Active Employees by Department



HR ANALYTICS 2024 | Demographics

Overview

Demographics

Attrition

Performance

1470

Total Employees

1233

Active Employees

882

Male Employees

60 %

588

Female Employees

40 %

18

Youngest

60

Oldest

36,92

Average of Age

Active Employees Distribution by Department and Gender

Gender

Female

Male

Research & Develop...

40,58%

59,42%

Sales

42,66%

57,34%

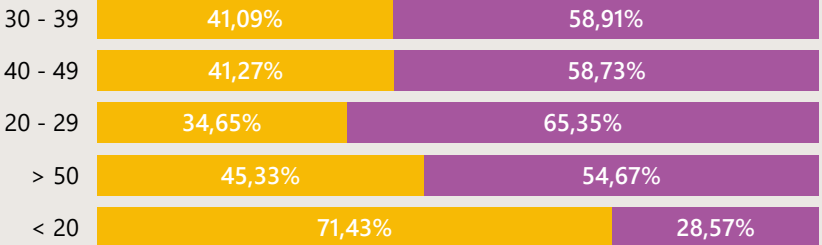
Human Resources

27,45%

72,55%

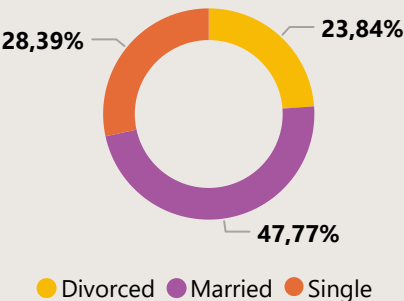
Active Employees by Age and Gender

Gender Female Male

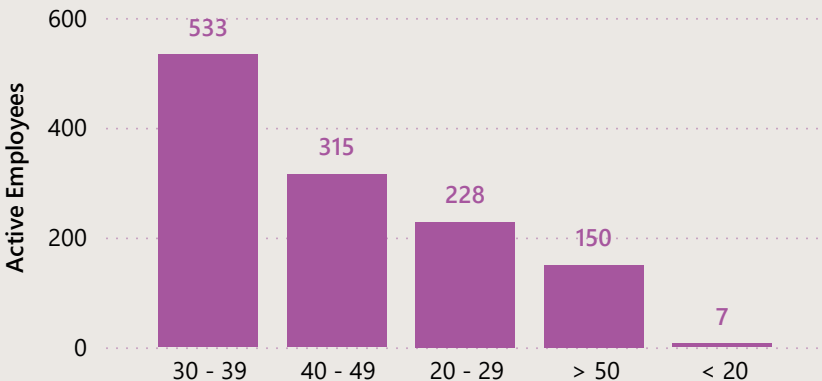


Active Employees

Marital Status Distribution



Active Employees Age Distribution



HR ANALYTICS 2024 | Attrition

Overview

Demographics

Attrition

Performance

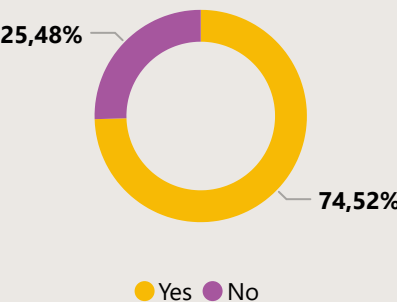
237

Inactive Employees

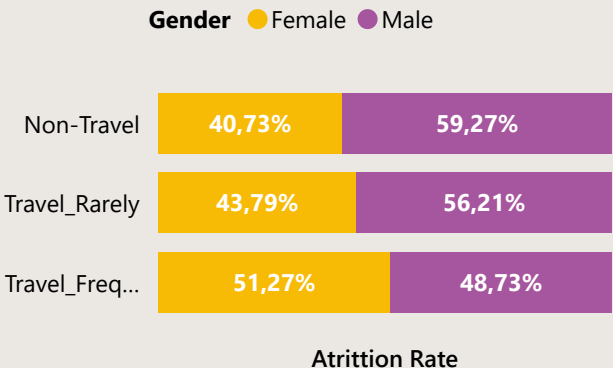
16,12 %

Attrition Rate

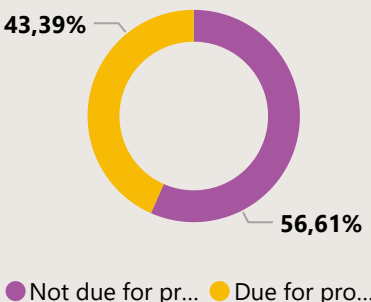
Attrition Rate by Overtime Requirement



Attrition by Business Travel and Gender



Attrition Rate by Promotion Status



Male Attrition

150

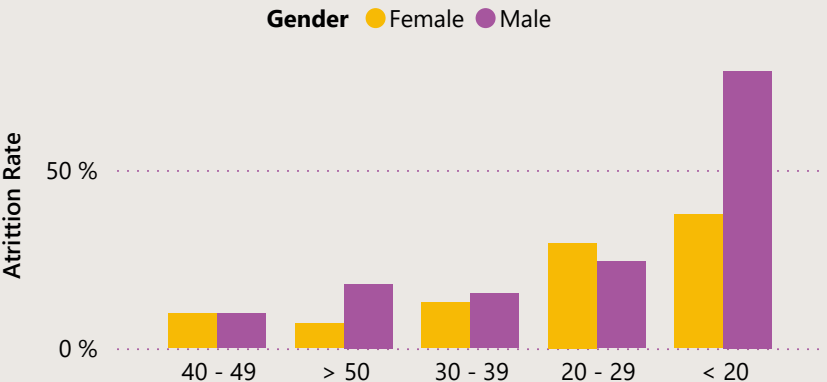
63,29 %

Female Attrition

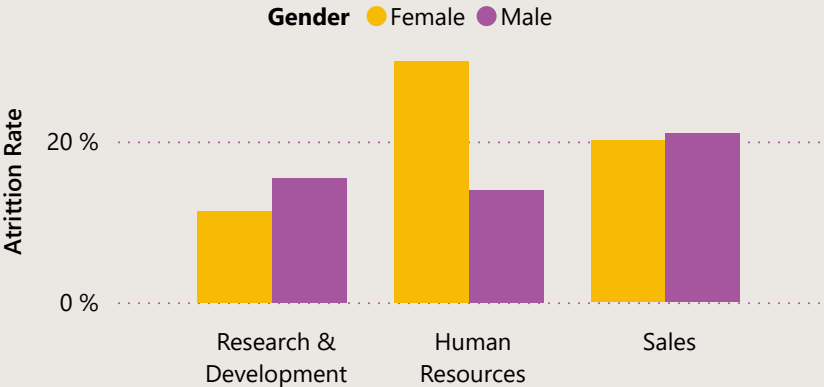
87

36,71 %

Attrition Rate by Age and Gender



Attrition Rate by Department and Gender



HR ANALYTICS 2024 | Performance

Overview

Demographics

Attrition

Performance

Select Employee



Abbey Schindler



Satisfaction ID Satisfaction Level



- 1 Very Satisfied
- 2 Dissatisfied
- 3 Neutral
- 4 Satisfied
- 5 Very Satisfied

3

Job Satisfaction

4

Environment Satisfaction

2

Work Relationships Satisfaction

3

Work-Life Balance Satisfaction

Department

Research & Development

Job Role

Laboratory Technician

Service Years

5 years

Promotion Status

Not due for promotion

Attrition

No

Rating ID Rating

- 1 Unacceptable
- 2 Needs Improvement
- 3 Meets Expectations
- 4 Exceeds Expectations
- 5 Above and Beyond

Performance Rating of the Employee

2