

Transfer Between Accounts

From

Checkings (nickname) ▼

To

Savings (nickname) ▼

\$0

Max

Ethereum

Change asset

Saved contact destination network: Base

\$100

available

Change network? Edit contact here

> Slide to confirm

Your Profile



Internet Identity

Name

Email

Warpcast username: @username

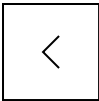
OpenChat: connect

Twitter:

Discord:

Recent Credentials





Request Confirmation


Requesting



0.000123 btc

\$20

From



Person

Email@gmail.com

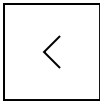
To your Checkings account

Address

0x123....123123

Our service Emails the person to request funds. This will send a address and amount requested. Ideally, if they have our app, we send a notification also with link to pay.

> Slide to confirm



Transaction Confirmation


Sending



0.000123 btc

\$20

To



Person

0x123....123123

Safety Checks: **Passed** ✓

Transaction Simulation:

Check History (first transaction?)

Check blacklist

Check token

Send Later (free)



Slide to confirm

or Send Now

fee: \$0.01

view token
transactions

buy with
debit card

auto-convert network

Send/Receive

- ✓ Ethereum network (layer 1)
- ✓ Base
- ✓ Optimism
- ✓ Zksync
- ✓ Arbitrum

- ✓ Ethereum (All Layers)
- ✓ Bitcoin
- ✓ Solana
- ✓ Fourth option
- ✓ Fifth option

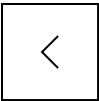
Ethereum default

Base

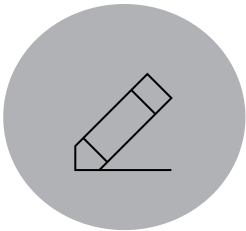
Internet Computer

Optimism

layer name



Edit



Person

Message

Pay

Request

Name

Email

Phone

Ethereum Address 1

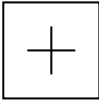
Ethereum

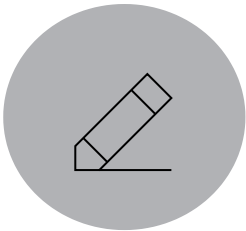
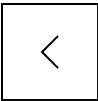
▼

Bitcoin Address 1

Bitcoin Network

▼





Person

******(update state as name is typed)

Name

Email

Phone

Ethereum Address 1

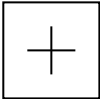
Ethereum

▼

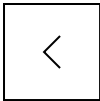
Bitcoin Address 1

Bitcoin Network

▼

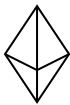


**Save and
Continue**



Assets

balance



Ethereum

\$100 available



Bitcoin

\$100 available

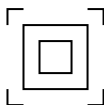
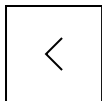
USDC

\$0 available

Looking for other networks? Search
for available networks here

(drop down autofill search function)

*Need to think through what options
to show user. When should user be
able to edit destination network?*



Scan or
show QR code

Contacts

Favorites



Person



Person

Recents



Person



Person

Friends




Person




Person



Person



new contact



Contact name

Email or phone

saved Ethereum address 0x123....123123 ▾

\$0

Max

Ethereum *Change asset*
Saved contact destination network: Base

\$100
available

Change network? Edit contact here



Request

Pay

Own Your Bank

Create Account

Log in

[Recover Account](#)

Preferred Network
Color
Nickname
Account Type
Preferred Stablecoin
Option 6
Option 7
Option 8

Checkings

Available Balance: \$500



Transfer



View Transactions

Account
Settings

BTC



\$100

...

More

View
Transactions

Buy

Send/
Request

Transfer



ETH



\$100

...

More



Home

Send/
Recieve

Social


Profile

Checkings

Available Balance: \$500



Transfer



View Transactions

Account
Settings

BTC



\$100



More

ETH



\$400




More

Home

Send/
Recieve

Social

Profile



Checkings



\$500

Savings



\$500

Earning 5%

Invest



\$500

Open New Account

Home

Send/
Recieve

Social

Profile