

FRONT END PROJECT

Made by - Akshay Jha

Roll No - 2110990127, G5, CSE 3rd

Instructor Name - Mr. Lavish Arora

Report Content :

- Introduction
- Infinity Coder's Website Pages
- Technology Stack
- About Pages
- Challenges and Learning Experience
- Conclusion

Infinity Coders - Your Premier Online Course Platform

Introduction

This report provides an in-depth look at Infinity Coders, a website dedicated to offering online courses. We will explore the different pages of the Infinity Coders website and how it's designed to make your online learning experience smooth and enjoyable. Additionally, we'll discuss the challenges we faced during the website's development and what we learned from them.

The Infinity Coders Website

Infinity Coder's Website Pages

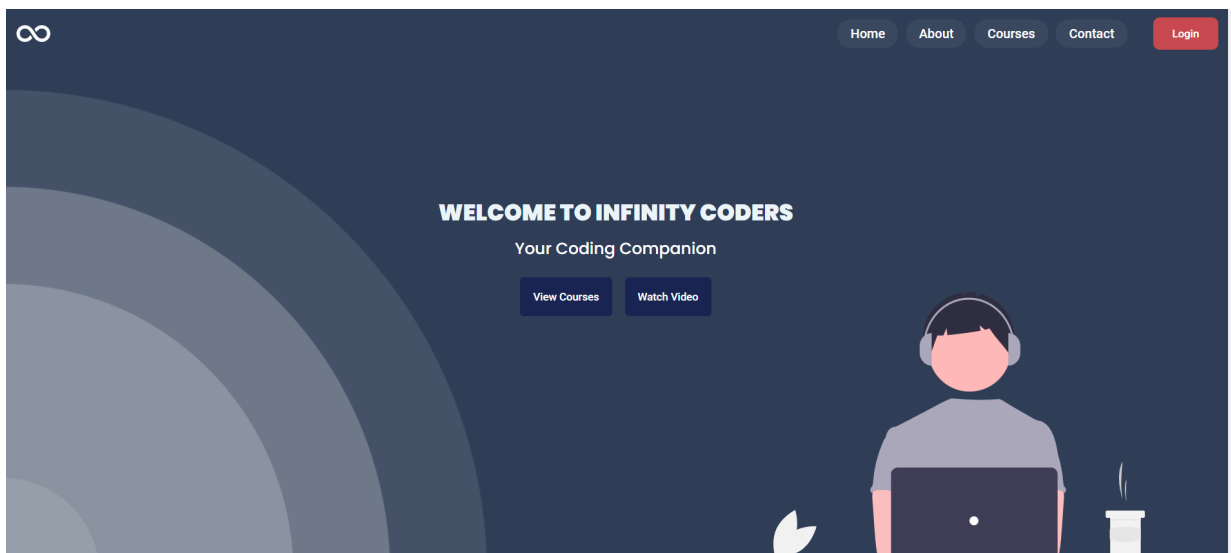
Infinity Coder's website features several essential pages, including the Home Page, About Page, Contact Us Page, Course Page, Subcourse Page, Add to Cart Page, Payment Page, Login/Signup Page, Student DashBoard, Watch Video Page and Terms and Conditions Page. These pages collectively offer a seamless and customer-centric experience.

Technology Stack

Infinity Coder's website is built using a technology stack that includes HTML, CSS, and JavaScript. These foundational technologies enable the website's user-friendly interface, seamless navigation, and interactive features.

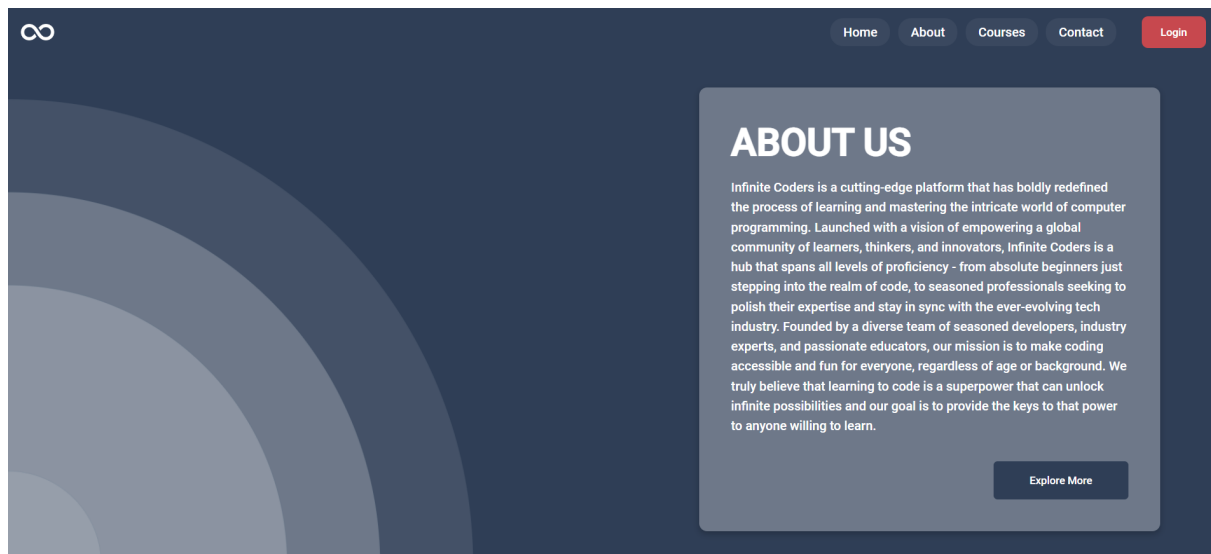
1. Home Page

The Home Page acts as the gateway to the website. Here, you'll discover featured courses, discounts, and the latest course offerings. It simplifies the process of finding courses that interest you.



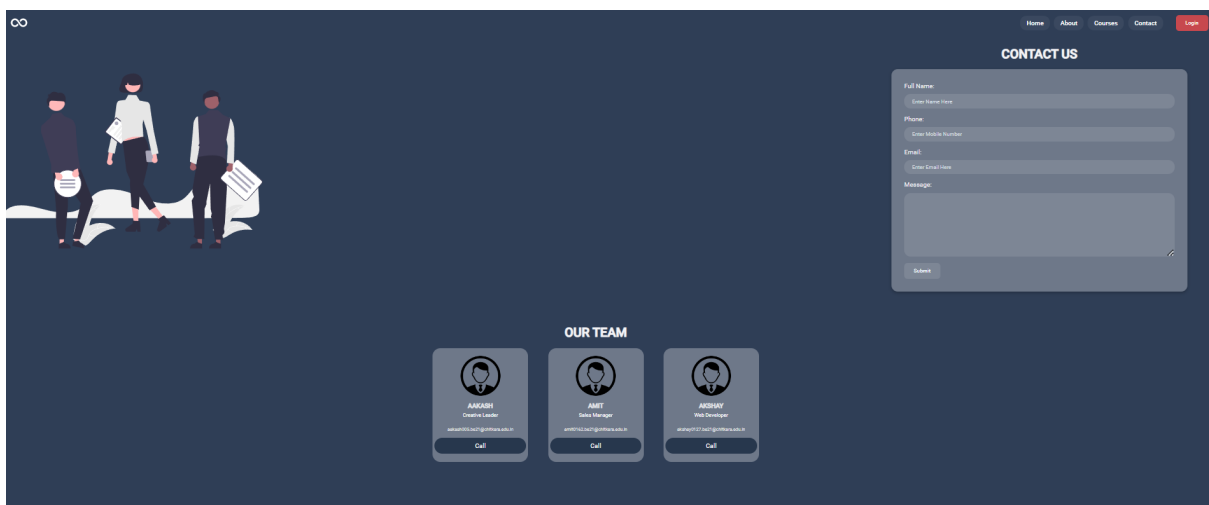
2. About Page

The About Page introduces you to Infinity Coders, providing insights into our identity, core values, and dedication to delivering high-quality online courses.



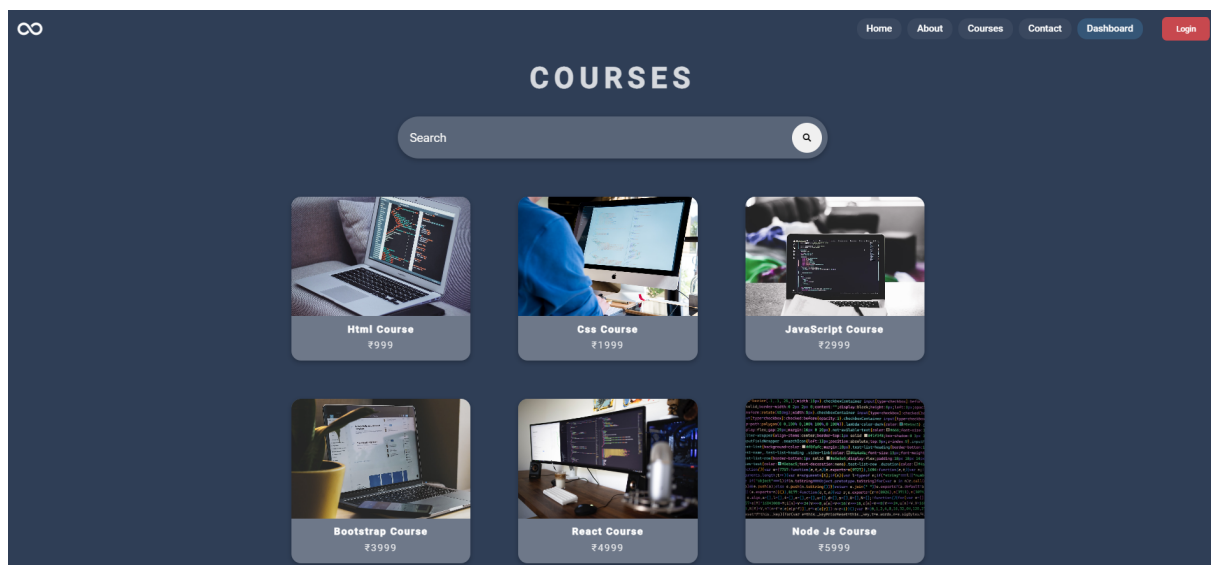
3. Contact Us Page

The Contact Us Page offers a direct line of communication if you have any questions or require assistance. You'll find our contact information, including phone numbers and email addresses, making it easy to get in touch.



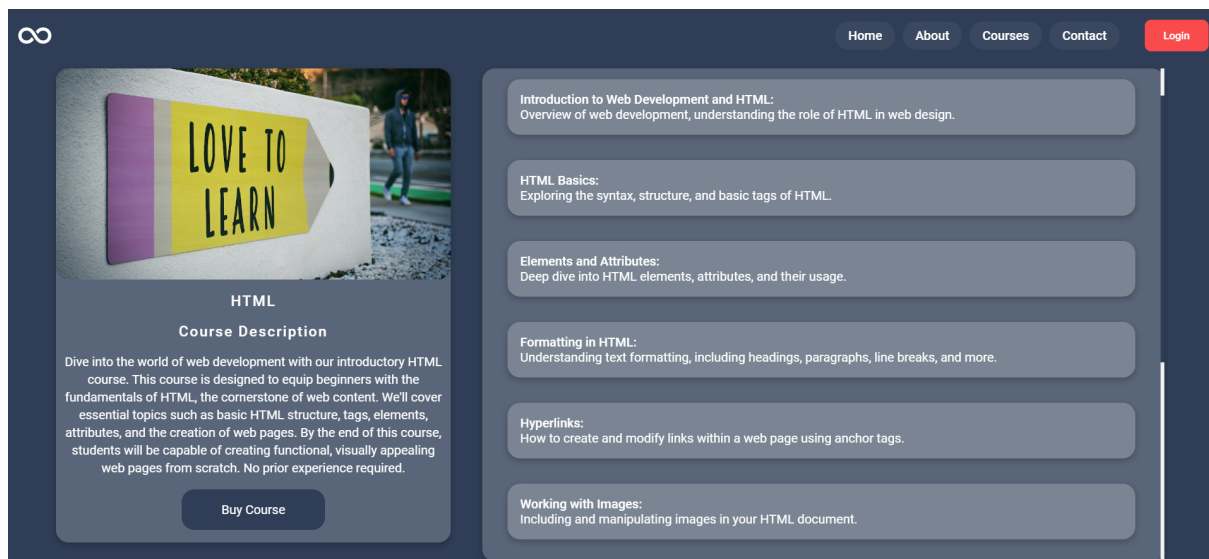
4. Courses Page

The Course Page is where you'll explore a diverse range of online courses. You can easily filter and search for courses, aided by detailed descriptions and quality content to make informed enrollment decisions.



5. Subcourse Page

The Single Course Page provides comprehensive information about a specific course. You can review course details, read reviews from fellow students, and determine if it's the right course for you.



6. Add to Cart Page

The Cart Page allows you to manage the courses you intend to enroll in. You can review your choices, adjust the number of courses, and ensure everything is set before proceeding to checkout.

MY CART

COURSES

Continue Purchasing >

#QUR-007544-002

HTML COURSE

₹1999.00

x ₹1999 IN STOCK

#QUR-007544-002

CSS COURSE

₹0.00

x ₹2999 IN STOCK

#QUR-007544-002

JAVA COURSE

₹0.00

x ₹3999 OUT OF STOCK

#QUR-007544-002

REACT COURSE

₹0.00

x ₹4299 IN STOCK

Free gift with purchase!, gift wrap, etc!!

Have A Promo Code?

Apply

SUBTOTAL

₹1999.00

SHIPPING

₹200.00

TAX

₹19.99

TOTAL

₹2218.99

Checkout >

7. Payment Page

The Payment Page is where you securely enroll in courses, with various payment options available for your convenience. Your personal and financial information is well-protected encryption technology. The page's design prioritizes a safe and straightforward payment process.

BILLING ADDRESS

Full name

Email




Address

City

State Zip code

PAYMENT

Accepted Card



UPI

Credit card number

Exp month

Exp year CVV

Proceed to Checkout

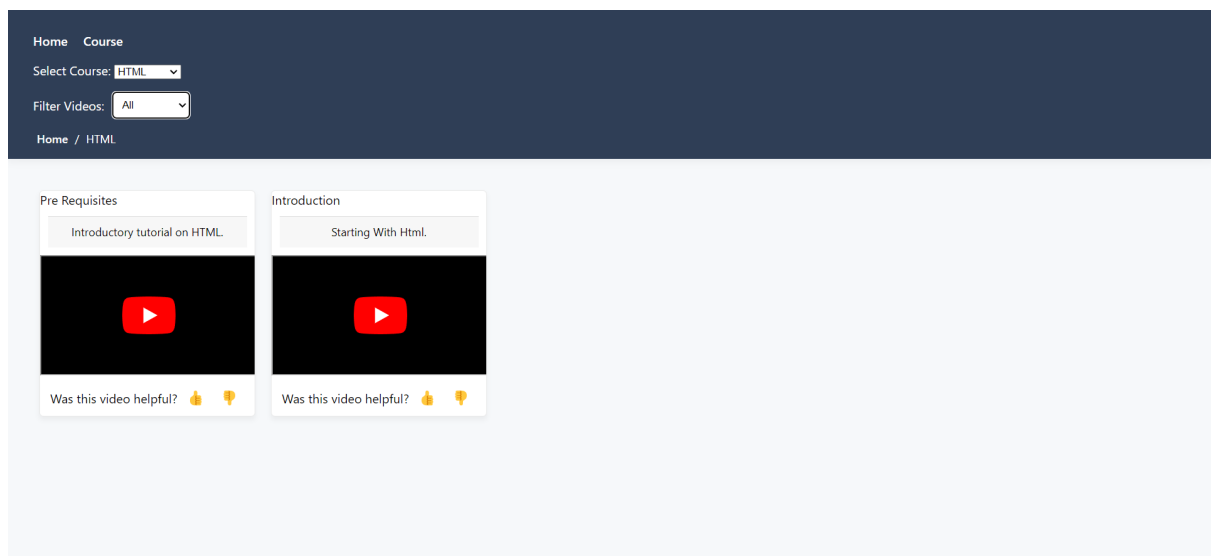
8. Login/Signup Page

The Login/Signup Page delivers a personalized experience for valued customers. It allows users to create accounts to track orders, save preferences, and expedite the checkout process. Existing users can easily log in to access their accounts. This page is designed to enhance the customer's engagement with the InfinityCoders platform.



9. Watch Video Page

The Watch Video Page is your gateway to video resources that complement your learning experience. Here, you can access video content related to the courses you're enrolled in, providing a multi-faceted approach to learning.



10. Terms and Conditions Page

The Terms and Conditions Page outlines iHUB's policies, including information on returns, refunds, and privacy safeguards. It emphasizes the commitment to ensuring a safe and transparent shopping experience for customers. This page acts as a foundation for establishing trust with iHUB's clientele.

Terms and Conditions

Introduction

Welcome to our online course platform. If you continue to browse and use this website, you are agreeing to comply with and be bound by the following terms and conditions of use.

Course Content

All courses sold through our platform are copyrighted by their respective authors. Unauthorized reproduction or distribution is strictly prohibited.

Refund Policy

Once you purchase a course, you have up to 30 days to request a full refund, provided you have not viewed more than 30% of the course content.

Privacy

We respect your privacy and will never sell or distribute your personal information to third parties without your explicit consent.

Changes to Terms

We reserve the right to make changes to these terms and conditions without notice. It is your responsibility to check this page periodically for updates.

By clicking "Accept", you agree to the terms and conditions listed above.

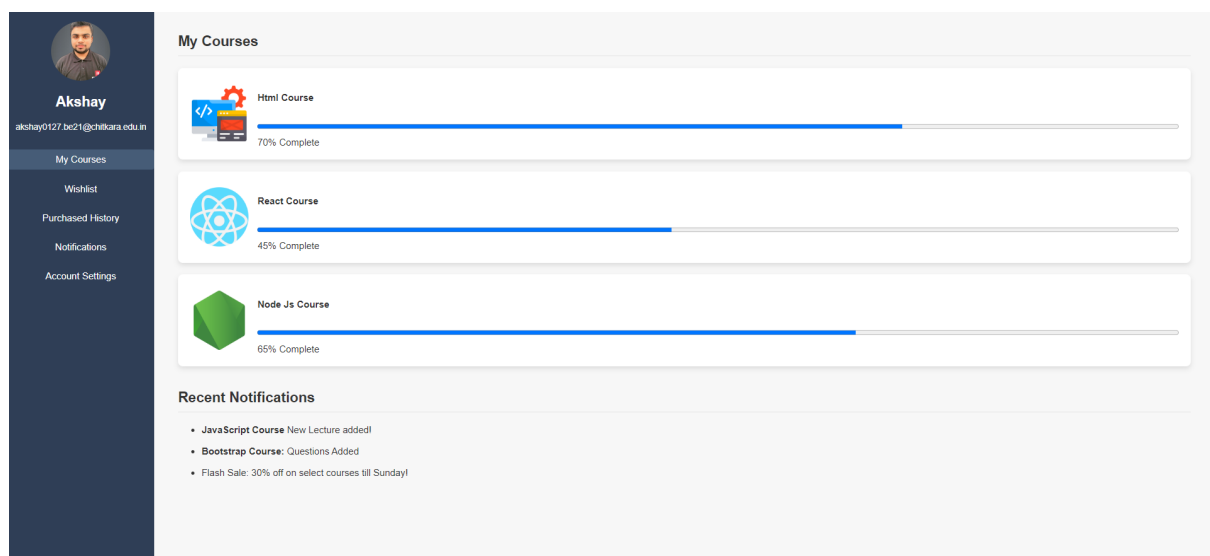
Accept

Deny

© 2023 CoursePlatform Inc. All rights reserved.

11. Student DashBoard

The Student Dashboard serves as your central hub for online learning. It provides access to course materials, progress tracking, and coursework management, streamlining your learning experience.



Challenges and Learning Experience

The creation of Infinity Coders was not without its challenges, and these experiences offered valuable insights:

1. Web Development Skills

We had to enhance our web development skills to create interactive features like the course catalog and student dashboard. This not only improved the website's functionality but also our programming abilities.

2. Student-Centered Design

We realized the importance of designing the website with students in mind, ensuring a user-friendly learning experience.

3. JavaScript Challenges

One of the challenges we encountered revolved around JavaScript. Overcoming this hurdle improved our knowledge of JavaScript and its application in web development.

4. Payment Processing

We made payment processing smooth and secure. By integrating multiple payment options and ensuring a seamless checkout process, we gained a deeper understanding of financial transactions online we tried to integrate maximum features but it has caused us some difficulties and that's why we have integrated simple features only

5. User-Friendly Design

The entire journey of creating infinity coder's emphasized the importance of creating a customer-friendly website. The layout and user interface were designed with the end user in mind, ensuring a smooth and enjoyable learning experience. The user-centric design approach guarantees that customers can navigate the website with ease and satisfaction.

Conclusion

Infinity Coders is dedicated to providing you with a top-tier online learning experience. Despite the challenges faced during development, we have learned valuable lessons and created a website that offers outstanding courses and a student-centric design.

Thank you for choosing Infinity Coders as your preferred platform for online learning. We are committed to making your learning journey enjoyable and successful. Your trust in us is deeply appreciated, and we look forward to continually enhancing your online learning experience.