

SUPER STORE SALES

27.5K

Sum of Profit

5239

Sum of Quantity

341.0K

Sum of Sales

4

Average of AvgDelivery

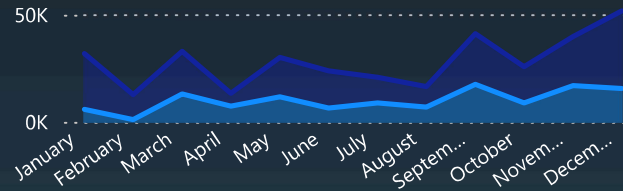
Sum of Profit by Month and Year

Year ● 2019 ● 2020



Sum of Sales by Month and Year

Year ● 2019 ● 2020



Central

East

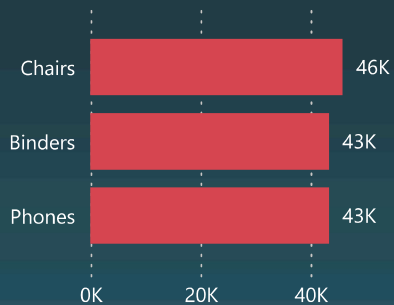
South

West

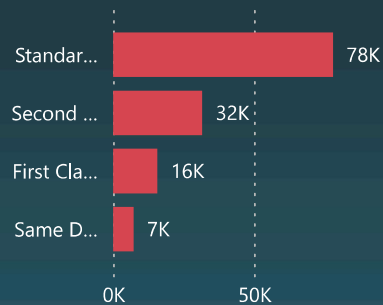
Sum of Sales and Sum of Profit by State



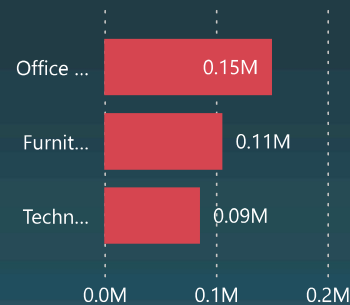
Sum of Sales by Sub-Category



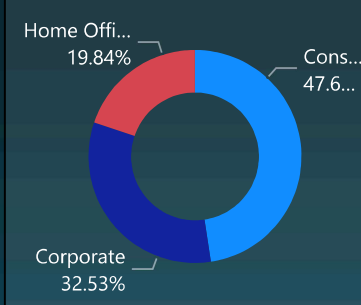
Sum of Sales by Ship Mode



Sum of Sales by Category



Sum of Sales by Segment



Sum of Sales by Payment Mode

