

- H1  
MountingHole
- H2  
MountingHole
- H3  
MountingHole
- H4  
MountingHole

## OKI AC125A Crossbar PBX DTMF Converter

(c) 2020, Howard M. Harte – WZ2Q  
[https://github.com/hharte/ac125a\\_dtmf](https://github.com/hharte/ac125a_dtmf)

Sheet: /

File: ac125a\_dtmf.kicad\_sch

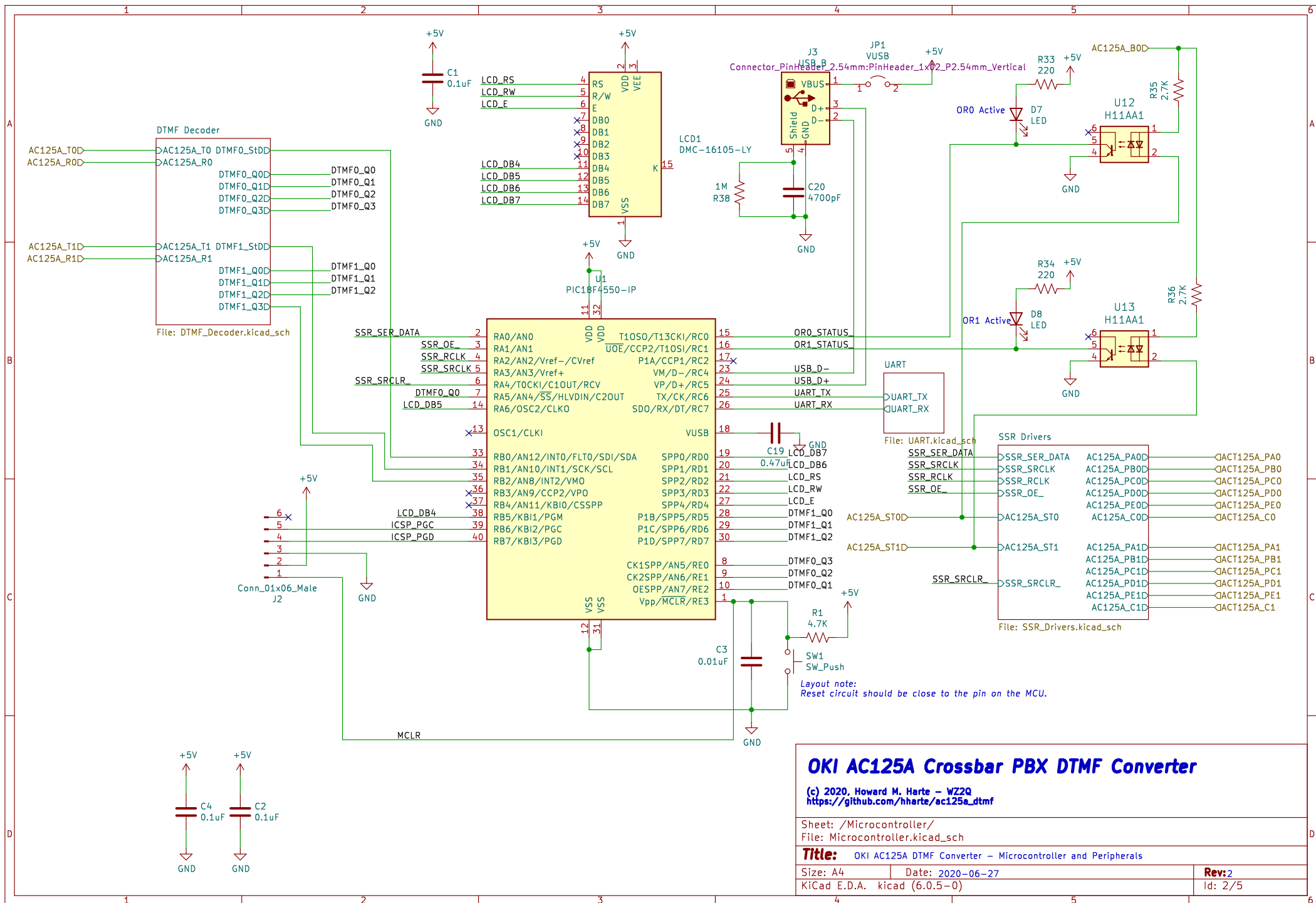
**Title:** OKI AC125A DTMF Converter – PBX Interface and Power Supply

Size: A4 Date: 2020-05-27

KiCad E.D.A. kicad (6.0.5-0)

**Rev:** 2

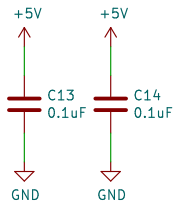
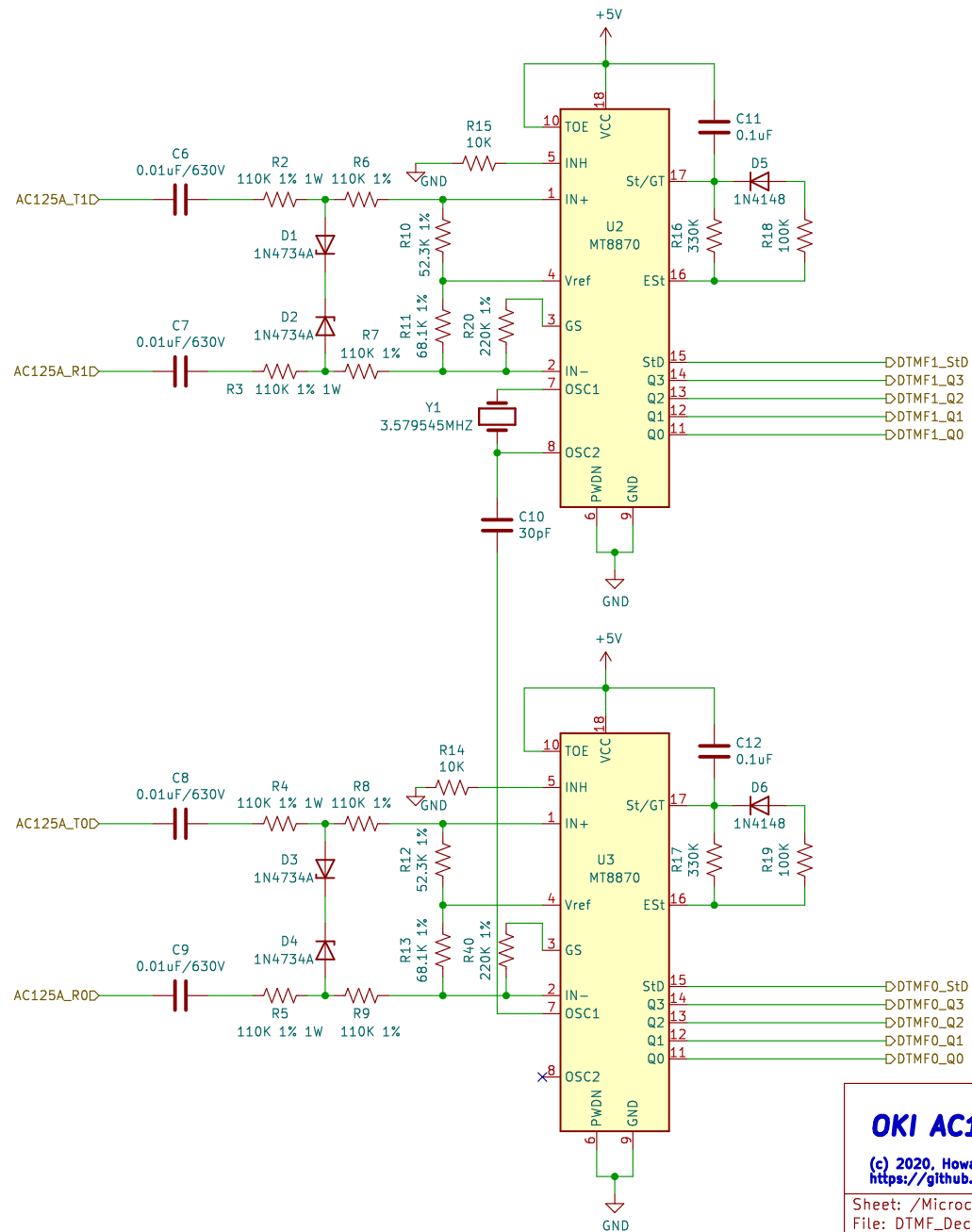
Id: 1/5



## OKI AC125A Crossbar PBX DTMF Converter

(c) 2020, Howard M. Harte - WZ2Q  
[https://github.com/hharte/ac125a\\_dtmf](https://github.com/hharte/ac125a_dtmf)

Sheet: /Microcontroller/ File: Microcontroller.kicad_sch	
<b>Title:</b> OKI AC125A DTMF Converter - Microcontroller and Peripherals	
Size: A4	Date: 2020-06-27
KiCad E.D.A. kicad (6.0.5-0)	Rev:2 Id: 2/5



## OKI AC125A Crossbar PBX DTMF Converter

(c) 2020, Howard M. Harte - WZ2Q  
[https://github.com/hharte/ac125a\\_dtmf](https://github.com/hharte/ac125a_dtmf)

Sheet: /Microcontroller/DTMF Decoder/  
 File: DTMF\_Decoder.kicad\_sch

**Title:** OKI AC125A DTMF Converter - Telco Interface and DTMF Converters

Size: A4 Date: 2020-06-27

KiCad E.D.A. kicad (6.0.5-0)

**Rev:**2

Id: 3/5



Rev: 1

