

Filter

Sales Analysis

Label

- ☐ Chất lượng sản phẩm
- ☐ Giá thành
- ☐ Giao hàng
- ☐ Khác

Sentiment

- ☐ Tích cực
- ☐ Tiêu cực
- ☐ Trung bình

Year

- ☐ 2016
- ☐ 2017
- ☐ 2018
- ☐ 2019
- ☐ 2020
- ☐ 2021

10.39K

Count of CustomerID

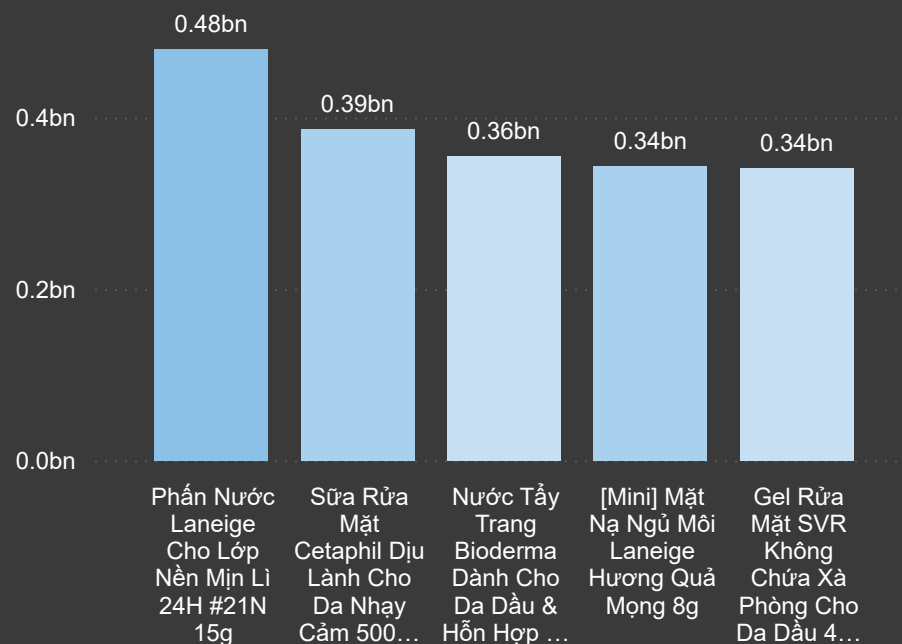
4.74

Average of Rating

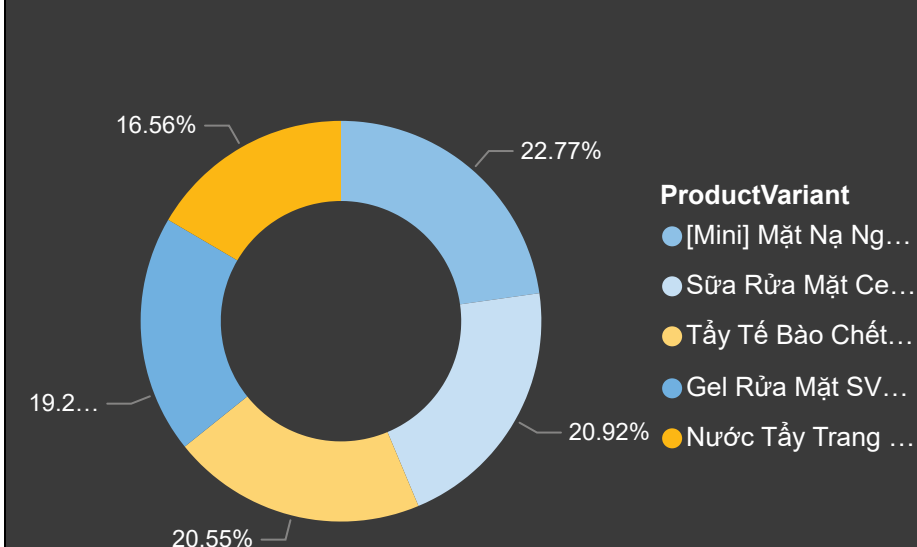
12.39bn

Sum of TotalRevenue

Sum Revenue by Product



Total Quantity by Product



Filter

Sentiment Analysis

Label

- ☐ Chất lượng sản phẩm
- ☐ Giá thành
- ☐ Giao hàng
- ☐ Khác

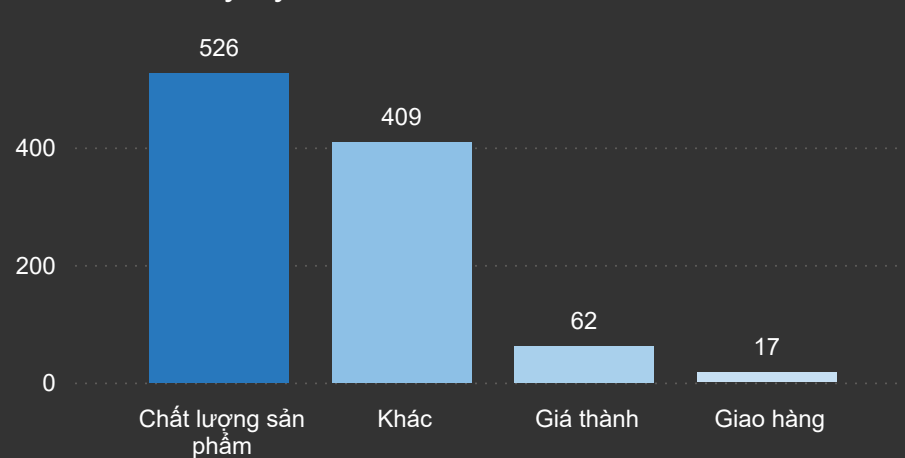
Sentiment

- ☐ Tích cực
- ☐ Tiêu cực
- ☐ Trung bình

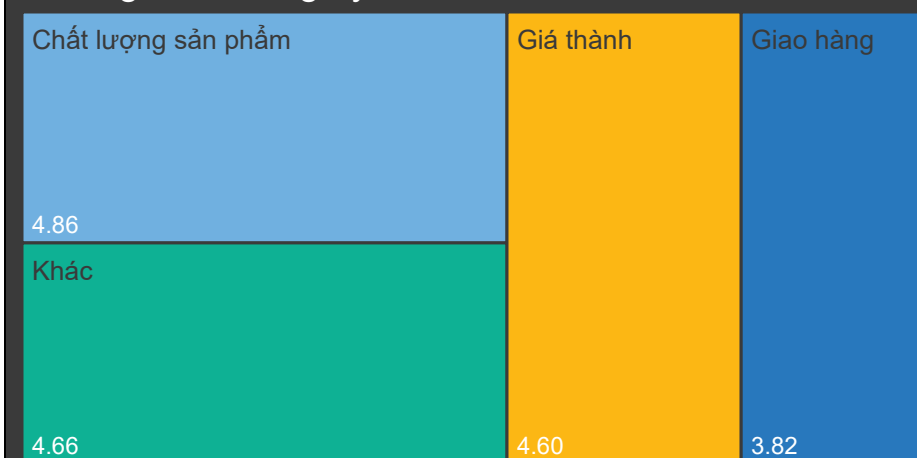
Year

- ☐ 2016
- ☐ 2017
- ☐ 2018
- ☐ 2019
- ☐ 2020
- ☐ 2021

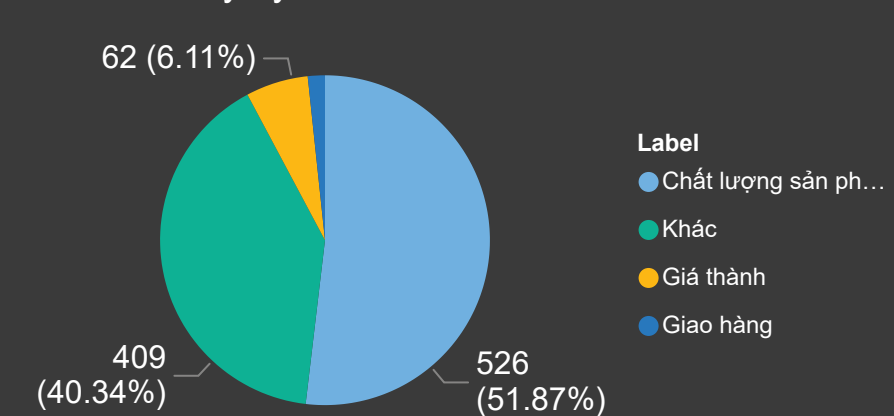
Total Quantity by Label



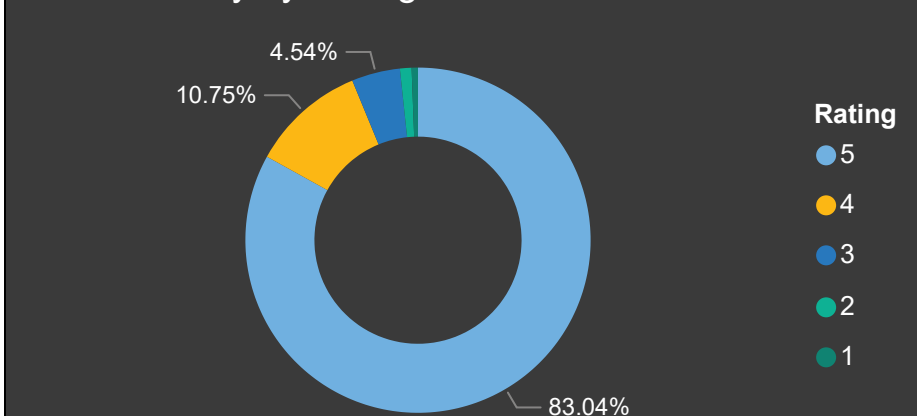
Average of Rating by Label



Total Quantity by Sentiment



Total Quantity by Rating



Filter

Label

- ☐ Chất lượng sản phẩm
- ☐ Giá thành
- ☐ Giao hàng
- ☐ Khác

Sentiment

- ☐ Tích cực
- ☐ Tiêu cực
- ☐ Trung bình

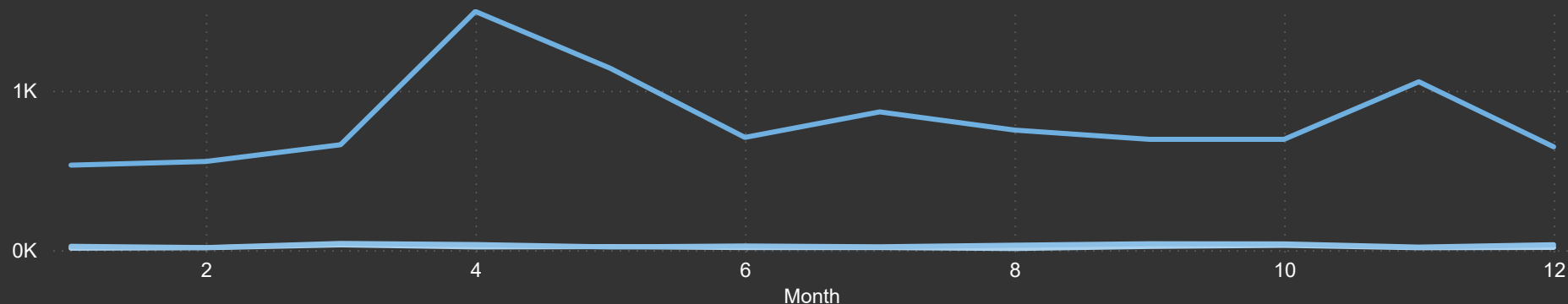
Year

- ☐ 2016
- ☐ 2017
- ☐ 2018
- ☐ 2019
- ☐ 2020
- ☐ 2021

Sentiment Analysis

Total Quantity by Sentiment

Sentiment ● Tích cực ● Tiêu cực ● Trung bình



Total Quantity by Label

Label ● Chất lượng sản phẩm ● Giá thành ● Giao hàng ● Khác

