


User Interaction Storyboard – Sliding Menu



Susan Smith – Mobile Web browser user

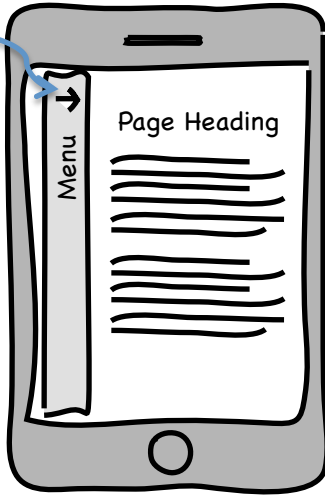
Susan is browsing a responsively-designed web site, in portrait, orientation and needs to access a menu along the side of the screen that takes up more width than we really have on her smartphone.

Susan touches the arrow to the top left of the screen and the menu panel slides very quickly, then slowing down and stopping about halfway across the page. The arrow then rotates to point the opposite direction, affording a way to close the panel again.

Storyboard 4-UP

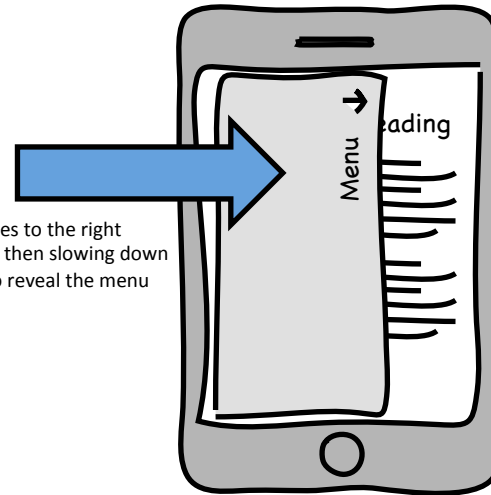
1

Susan clicks on the menu panel arrow button.



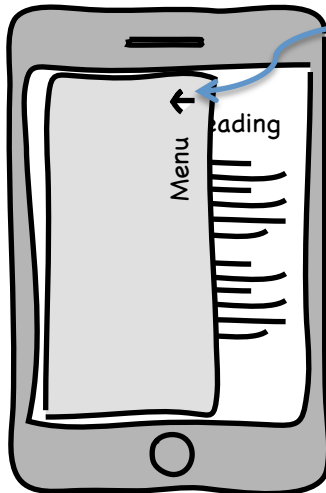
2

The panel moves to the right quickly at first, then slowing down until it stops to reveal the menu panel content.



3

The menu arrow button rotates 180 degrees once the panel have finished sliding to the right.



4

Once the arrow button is clicked again, the panel slides back, quickly at first, then slowly back into place. The arrow button then rotates back 180 degrees.

