
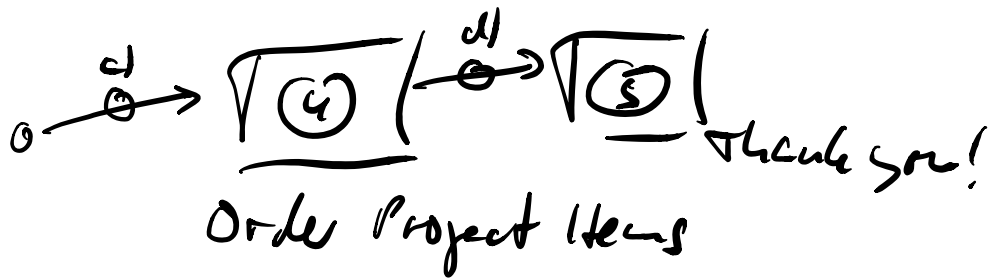


IPD UI



I sit up



# ① Geek Project

Total Order: Geek Project

Project title:

Your email:

Items to order:

1.

2.

3.

Add batch of items:

Geek Project

②

*Handwritten notes:*

- Löschen item (with minus icon)
- Füge item hinzu (with plus icon)
- Füge Textzeilen als Items hinzu (with plus icon)

## (2) Invitation

Total Order: Project

17 Items

Invitation Link: [http://](#)

Admin Link: [http://](#)

①



### (3) Project Summary

Total Order - Project

3 submissions

Current total order :


1.

2.

3.

4.

⋮



## ④ Buy items in order

Total Order - Project

Your email:

Bring items into a total order:

= 1.

= 2.

= 3.

= 4.

Drag & Drop



toggle  
fix items  
in order

Order locally

Submit

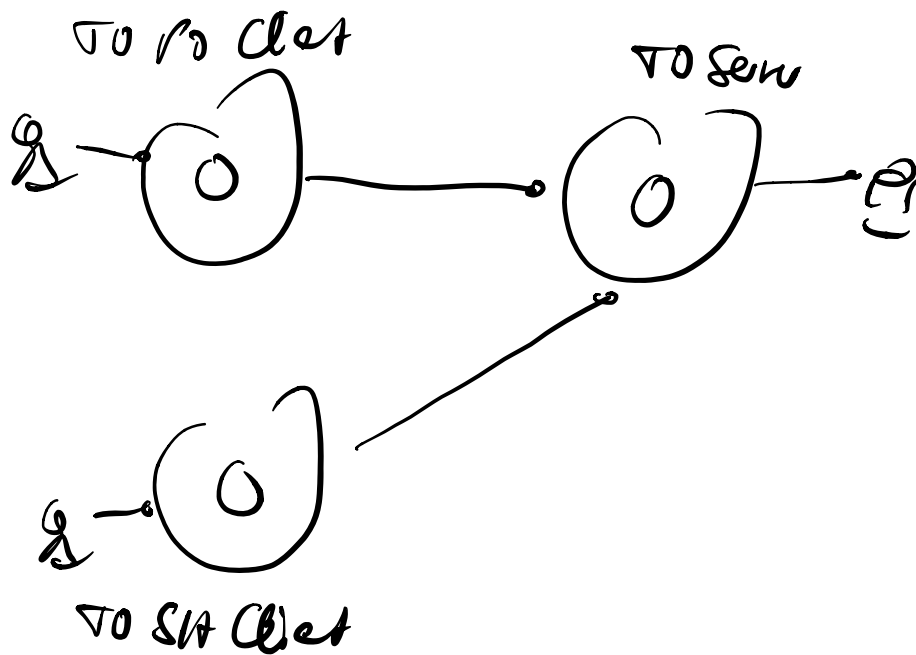
⑤

⑤ Thank you!

Total Order - Project

Thank you for submitting  
your total item order!

④



TO NO Client — TO Server

- POST /api/v1/projects  
JSON project → 200  
JSON Location
- GET /api/v1/summaries/<id>  
→ 200  
JSON Summary



## TO GET Data — TO save

— GET /api/v1/items/<id>

→ 200


json items

— POST /api/v1/projects/<id>/orders

json order

→ 200

DB:



/projects

1234 id

{ project.json

{ item id - json

{ item id - json

In project field just project name  
but - Does depend on id of order  
with project id, it is in order.